This factsheet is as at 28 March 2024 unless otherwise specified.

Xtrackers MSCI USA ESG UCITS ETF 2C - EUR Hedged

a sub fund of Xtrackers (IE) Plc

At a Glance

- Direct investment in US equities
- Provides diversified exposure to large and mid-cap equities that exhibit higher ESG characteristics, and lower carbon exposure compared to their peers
- ESG Methodology

ISIN	IE0000MMQ5M5
Share class currency	EUR
Fund Currency	USD
Fund launch date	08 May 2018
Share class launch date	08 April 2022
Domicile	Ireland
Portfolio Methodology	Direct Replication
Sub-Portfolio Manager	DWS Investments UK Ltd
Investment Manager	DWS Investment GmbH
Custodian	State Street Custodial Services (Ireland) Limited
All-in fee ¹	0.20% p.a.
Income treatment	Capitalising
Currency Hedging	Yes
NAV per Share	EUR 8.27
Total Fund Assets	EUR 8.06 Billion
Total Shares Outstanding	10.75 Million
Reporting Fund	Yes

¹ Please see additional information / Glossary.

Reference Index key features

The MSCI USA Low Carbon SRI Leaders Index aims to reflect the performance of the following market:

- US large and mid-cap stocks with high ESG characteristics and low carbon exposures, relative to their peers
- Securities issued by entities failing to meet the following ESG standards are excluded: are associated with controversial, civilian and nuclear weapons and tobacco, are assigned an MSCI ESG Rating of 'CCC' or are unrated, derive revenues from thermal coal, oil sands extraction and military defence weapons, and any issuer with a "Red" MSCI ESG Impact Monitor score of less than 1.
- Reviewed on a quarterly basis

Additional information on the index, selection and weighting methodology is available at www.msci.com

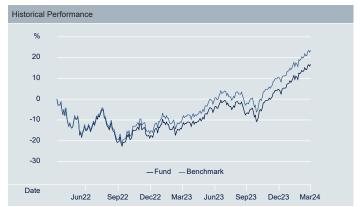
Key Risks

- —The value of your investment may go down as well as up and past performance does not predict future returns. Investor capital may be at risk up to a total loss.
- —The value of an investment in shares will depend on a number of factors including, but not limited to, market and economic conditions, sector, geographical region and political events.
- —The Fund is exposed to market movements in a single country or region which may be adversely affected by political or economic developments, government action or natural events that do not affect a fund investing in broader markets.
- —The Fund will use financial contracts (known as derivatives) to try to reduce the effect of currency fluctuations between the currency of its assets and the currency of the shares. This may not be effective and may prevent the Fund from benefitting from an increase in value of (or expose a Fund to the decrease in value of) a particular currency.
- The Fund follows a rules-based strategy which will deviate from the overall market or parent index. Your investment is likely to be less diversified and there is no guarantee that the index's 'rules-based' strategy will be achieved.

Listing and trading information			
Exchange	Bloomberg Ticker	Reuters RIC	Trading Currency
Xetra	XZME GY	XZME.DE	EUR
Italian Stock Exchange	XZME IM	XZME.MI	EUR

Cumulative performance figures						
	1 Month	3 Months	6 Months	1 Year	3 Years	Annualised Volatility
Hedged Share Class	3.56%	11.66%	25.26%	31.59%	-	19.46%
Unhedged Share Class	3.68%	12.01%	26.35%	34.39%	41.93%	21.12%
Index	3.68%	12.00%	26.24%	34.24%	-	19.17%
Tracking Difference	0.00%	0.01%	0.11%	0.15%	0.30%	-
Tracking Error	0.02%	0.02%	0.10%	0.07%	0.04%	-

Calendar year performance figures						
	2019	2020	2021	2022	2023	YTD
Hedged Share Class	-	-	-	-	26.82%	11.66%
Unhedged Share Class	34.20%	21.18%	32.40%	-21.71%	30.29%	12.01%
Index	-	-	-	-	30.12%	12.00%
Tracking Difference	-	-	-	-	0.16%	0.01%
Tracking Error	-	-	-	-	0.07%	0.02%



Source: DWS, Index Provider

The Index performance, Tracking Error and Tracking Difference calculations are based on the unhedged index and the unhedged share class of the same sub fund, Xtrackers MSCI USA ESG UCITS ETF, 1C for all periods.

Rolling performance figures						
	3/19 - 3/20	3/20 - 3/21	3/21 - 3/22	3/22 - 3/23	3/23 - 3/24	Since launch
Hedged Share Class	-	-	-	-	31.59%	8.16%
Unhedged Share Class	-3.50%	56.66%	16.37%	-9.25%	34.39%	15.32%
Index	-	-	-	-	34.24%	11.33%
Tracking Difference	-	-	-	-	0.15%	0.12%
Tracking Error	-	-	-	-	0.07%	0.05%

Past performance does not predict future returns.



This factsheet is as at 28 March 2024 unless otherwise specified.

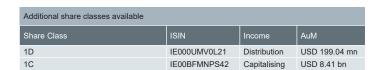
Top 10 ETF constituents				
Issuer	ISIN	Weight		
MICROSOFT-T ORD	US5949181045	11.34%		
NVIDIA ORD	US67066G1040	10.49%		
ALPHABET INC-CL A ORD	US02079K3059	4.20%		
ALPHABET INC-CL C ORD	US02079K1079	3.69%		
LILLY ORD	US5324571083	2.95%		
TESLA ORD	US88160R1014	2.36%		
VISA INCORPORATION ORD	US92826C8394	2.08%		
MASTERCARD ORD	US57636Q1040	1.90%		
HOME DEPOT ORD	US4370761029	1.80%		
JOHNSON&JOHNSON ORD	US4781601046	1.79%		

ETF Fundamentals	
ETF PE Ratio (Forward)	23.69
ETF PE Ratio (Trailing)	30.63
Number of Securities in the Fund	276

Source: DWS

Index information	
Index Name	MSCI USA Low Carbon SRI Leaders Index
Index Provider	MSCI INC.
Bloomberg Symbol	NU717287
Index Type	Total Return Net
Index Base Currency	USD
Index Rebalance Frequency	Quarterly

Source: Index Provider



Further information on Xtrackers

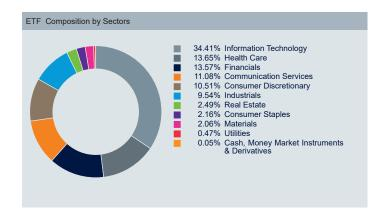
DWS Investments UK Limited 21 Moorfields London EC2Y 9DB United Kingdom

Hotline: +44 (0)20 7547 1747 Website: www.Xtrackers.com E-Mail: Xtrackers@dws.com



Source: DWS Figures may not always add up to 100.00% due to rounding







Additional Information

A Glossary of Terms is available at Xtrackers.com.

ETF performance is shown on NAV basis, net of fees and index replication costs. Index performance is calculated on a total return basis. The performance of currency hedged share classes may differ significantly from the performance of the index which is unhedged. Unhedged share class fees may vary from hedged share class fees. Volatility is calculated since launch of the share class.

This document is intended for information purposes only and does not create any legally binding obligations on the part of DWS Group GmbH & Co. KGaA and/or its affiliates (DWS).

This document has been prepared without consideration of the investment needs, objectives or financial circumstances of any investor. Without limitation, this document does not constitute an offer, an invitation to offer or a recommendation to enter into any transaction.

Before making an investment decision, investors need to consider, with or without the assistance of an investment adviser, whether the investments and strategies described or provided by DWS are

appropriate in light of their particular investment needs, objectives and financial circumstances.

Information in this document has been obtained or derived from sources believed to be reliable and current. However, accuracy or completeness of the sources cannot be guaranteed.

This document is not directed to, or intended for distribution to or use by, any person or entity who is a citizen or resident of or located in any locality, state, country or other jurisdiction, including the United States, where such distribution, publication, availability or use would be contrary to law or regulation or which would subject DWS to any registration or licensing requirement within such jurisdiction not currently met within such jurisdiction. Persons into whose possession this document may come are required to inform themselves of, and to observe, such restrictions.

Xtrackers (IE) plc is an undertaking for collective investment in transferable securities (UCITS) in accordance with the applicable laws and regulations and set up as open-ended investment company

Artackers (IE) pits and undertaking for conlective investment of transferable securities (ICCLS) in accordance with the applicable laws and regulations and set up as open-ended investment company with variable capital and segregated liability amongst its respective compartments.

Investors must buy and must usually sell shares in Xtrackers UCITS ETFs on a secondary market with the assistance of an intermediary (e.g. a stockbroker) and may incur fees for doing so. In addition, investors may pay more than the current net asset value when buying shares and may receive less than the current net asset value when selling them. Before making any investment decision, investors should refer to the Risk Factors in the Prospectus and Key Investor Information Document.

Tax treatment of the Xtrackers UCITS ETFs depends on the individual circumstances of each investor.

Axtrackers (IE) plc is incorporated in Ireland with registered number 393802 and has its registered office at 78 Sir John Rogerson's Quay, Dublin 2, Ireland. DWS Investment S.A. acts as the management company of Xtrackers (IE) plc. The Investment Company may decide to terminate the arrangements made for the marketing of this fund

Any investment decision in relation to a fund should be based solely on the latest version of the prospectus, the audited annual and, if more recent, un-audited semi-annual reports and the Key Investor

Information Document (KIID), all of which are available in English upon request to DWS Investment S.A., 2, Boulevard Konrad Adenauer, L-1115 Luxembourg or on www.Xtrackers.com. A summary of investor rights is available at www.etf.dws.com under "About Us – How to Complain?".

PAST PERFORMANCE DOES NOT PREDICT FUTURE RETURNS.

© DWS Investments UK Limited, 2024. Authorised and regulated by the Financial Conduct Authority.

The funds or securities referred to herein are not sponsored, endorsed, or promoted by MSCI, and MSCI bears no liability with respect to any such funds or securities or any index on which such funds or securities are based. The Prospectus of Xtrackers MSCI USA ESG UCITS ETF contains a more detailed description of the limited relationship MSCI has with Xtrackers and any related funds.