

This factsheet is as at 28 March 2024 unless otherwise specified.

Xtrackers S&P 500 Equal Weight ESG UCITS ETF 1C a sub fund of Xtrackers (IE) Plc

- Exposure to US-American equities with the added benefits of ESG
- Equal weighted exposure to the largest US stocks with high ESG performance relative to their sector peers.

Fund information	
ISIN	IE0004MFRED4
Share class currency	USD
Fund Currency	USD
Fund launch date	06 December 2022
Share class launch date	06 December 2022
Domicile	Ireland
Portfolio Methodology	Direct Replication
Sub-Portfolio Manager	DWS Investments UK Ltd
Investment Manager	DWS Investment GmbH
Custodian	State Street Custodial Services (Ireland) Limited
All-in fee ¹	0.17% p.a.
Income treatment	Capitalising
NAV per Share	USD 45.04
Total Fund Assets	USD 568.32 Million
Total Shares Outstanding	7.69 Million
Reporting Fund	Seeking
Please see additional information / Glo	ssarv.

Reference Index key features

The S&P 500 Equal Weight ESG Index aims to reflect the performance of the following market:

- Targets 60% of the number of constituents of each GICS industry group of the S&P 500 Equal Weight Index, using the S&P DJI ESG Scores.
- Applies exclusions based on companies' involvement in specific business activities, violation of the principles of the United Nations' Global Compact (UNGC), and ESG performance relative to GICS industry group.
- Stocks are equally weighted.
- Reviewed and reweighted on quarterly basis.

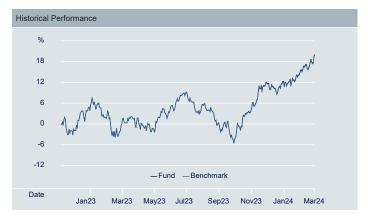
Additional information on the index, selection and weighting methodology is available at www.us.spindices.com

- -The value of your investment may go down as well as up and past performance does not predict future returns. Investor capital may be at risk up to a total loss.
- The value of an investment in shares will depend on a number of factors including, but not limited to, market and economic conditions, sector, geographical region
- The Fund is exposed to market movements in a single country or region which may be adversely affected by political or economic developments, government action or natural events that do not affect a fund investing in broader markets.
- The Fund follows a rules-based strategy which will deviate from the overall market or parent index. Your investment is likely to be less diversified and there is no guarantee that the index's 'rules-based' strategy will be achieved.

Listing and trading information				
Exchange	Bloomberg Ticker	Reuters RIC	Trading Currency	
Xetra	XZEW GR	XZEW.DE	EUR	
London Stock Exchange	XZES LN	XZES.L	GBP	
London Stock Exchange	XZEW LN	XZEW.L	USD	
SIX Swiss Exchange	XZEW SW	XZEW.S	CHF	
Italian Stock Exchange	XZEW IM	XZEW.MI	EUR	

Cumulative performance figures					
	1 Month	3 Months	6 Months	1 Year	Annualised Volatility
Share Class	4.60%	7.54%	19.91%	18.31%	13.94%
Index	4.58%	7.50%	19.80%	18.05%	13.98%
Tracking Difference	0.02%	0.04%	0.11%	0.26%	-
Tracking Error	0.03%	0.03%	0.04%	0.09%	-

Calendar year performance figures				
	2023	YTD		
Share Class	13.81%	7.54%		
Index	13.63%	7.50%		
Tracking Difference	0.18%	0.04%		
Tracking Error	0.09%	0.03%		



Source: DWS, Index Provider

Rolling performance figures		
	3/23 - 3/24	Since launch
Share Class	18.31%	15.00%
Index	18.05%	14.83%
Tracking Difference	0.26%	0.17%
Tracking Error	0.09%	0.08%

Past performance does not predict future returns.



This factsheet is as at 28 March 2024 unless otherwise specified.

Top 10 ETF constituents		
Issuer	ISIN	Weight
MICRON TECHNOLOGY ORD	US5951121038	0.41%
FREEPORT-MCMORAN INC	US35671D8570	0.40%
ARCHER DANIELS ORD	US0394831020	0.39%
GENERAL MOTORS ORD	US37045V1008	0.39%
PAYPAL HOLDINGS ORD SHS WHEN ISSUED	US70450Y1038	0.39%
NEXTERA ENERGY ORD	US65339F1012	0.39%
CONOCOPHILLIPS	US20825C1045	0.38%
APA CORPORATION ORD	US03743Q1085	0.38%
MARATHON PETROLEUM ORD	US56585A1025	0.38%
MCCORMICK ORD	US5797802064	0.38%

ETF Fundamentals	
ETF PE Ratio (Forward)	17.54
ETF PE Ratio (Trailing)	20.59
Number of Securities in the Fund	289

Source: DWS

Index information	
Index Name	S&P 500 Equal Weight ESG Index
Index Provider	S&P Dow Jones Indices LLC
Bloomberg Symbol	SPXESQUN
Index Type	Total Return Net
Index Base Currency	USD
Index Rebalance Frequency	Annual

Source: Index Provider

Additional share classes available					
Share Class	ISIN	Currency Hedged	Income	AuM	
2C - EUR Hedged	IE000IDLWOL4	EUR	Capitalising	USD 221.97 mn	

Further information on Xtrackers

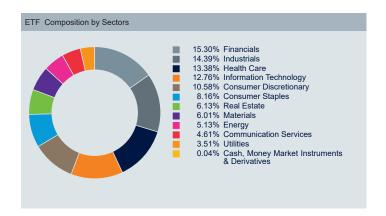
DWS Investments UK Limited 21 Moorfields London EC2Y 9DB United Kingdom

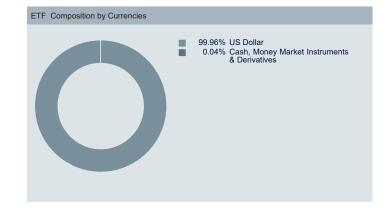
Hotline: +44 (0)20 7547 1747 Website: www.Xtrackers.com E-Mail: Xtrackers@dws.com

S&P 500 Equal Weight ESG UCITS ETF

Source: DWS Figures may not always add up to 100.00% due to rounding







Additional Information

A Glossary of Terms is available at Xtrackers.com.

ETF performance is shown on NAV basis, net of fees and index replication costs. Index performance is calculated on a total return basis. Volatility is calculated since launch of the share class.

This document is intended for information purposes only and does not create any legally binding obligations on the part of DWS Group GmbH & Co. KGaA and/or its affiliates (DWS)

This document has been prepared without consideration of the investment needs, objectives or financial circumstances of any investor. Without limitation, this document does not constitute an offer, an invitation to offer or a recommendation to enter into any transaction.

before making an investment decision, investors need to consider, with or without the assistance of an investment adviser, whether the investments and strategies described or provided by DWS are appropriate in light of their particular investment needs, objectives and financial circumstances.

Information in this document has been obtained or derived from sources believed to be reliable and current. However, accuracy or completeness of the sources cannot be guaranteed.

Information in this document has been obtained or derived from sources believed to be reliable and current. However, accuracy or completeness of the sources cannot be guaranteed. This document is not directed to, or intended for distribution to or use by, any person or entity who is a citizen or resident of or located in any locality, state, country or other jurisdiction, including the United States, where such distribution, publication, availability or use would be contrary to law or regulation or which would subject DWS to any registration or licensing requirement within such jurisdiction. Persons into whose possession this document may come are required to inform themselves of, and to observe, such restrictions.

Xtrackers (IE) plc is an undertaking for collective investment in transferable securities (UCITS) in accordance with the applicable laws and regulations and set up as open-ended investment company with variable capital and segregated liability amongst its respective compartments.

Investors must buy and must usually sell shares in Xtrackers UCITS ETFs on a secondary market with the assistance of an intermediary (e.g. a stockbroker) and may incur fees for doing so. In addition, investors may pay more than the current net asset value when buying shares and may receive less than the current net asset value when selling them. Before making any investment decision, investors should refer to the Risk Factors in the Prospectus and Key Investor Information Document.

Tax treatment of the Xtrackers UCITS ETFs depends on the individual circumstances of each investor.

Xtrackers (IE) plc is incorporated in Ireland with registered number 393802 and has its registered office at 78 Sir John Rogerson's Quay, Dublin 2, Ireland. DWS Investment S.A. acts as the management company of Xtrackers (IE) plc. The Investment Company may decide to terminate the arrangements made for the marketing of this fund. Any investment decision in relation to a fund should be based solely on the latest version of the prospectus, the aud

© DWS Investments UK Limited, 2024. Authorised and regulated by the Financial Conduct Authority.

The Index is a product of S&P Dow Jones Indices LLC or its affiliates ("S&P DJI"). Standard & Poor's®, S&P® and Dow Jones® are registered trademarks of S&P DJI and have been licensed for use by the Fund. The Fund is not sponsored, endorsed, sold or promoted by S&P DJI. S&P DJI does not make any representation regarding the advisability of investing in the Fund nor do they have any liability for errors, omissions or interruptions in the Index.