

This factsheet is as at 28 March 2024 unless otherwise specified.

Xtrackers S&P 500 UCITS ETF 4C

a sub fund of Xtrackers (IE) Plc

- Direct investment in American equities
- Provides diversified exposure to the 500 largest blue chip US stocks

Reference Index key features

The S&P 500 Index aims to reflect the performance of the following market:

- The 500 Largest companies listed in the USA
- Covers approximately 80% of free-float market capitalisation
- Weighted by free-float adjusted market capitalisation
- Reviewed on a quarterly basis

Additional information on the index, selection and weighting methodology is available at www.us.spindices.com

Fund information	
ISIN	IE000Z9SJA06
Share class currency	USD
Fund Currency	USD
Fund launch date	27 February 2015
Share class launch date	08 June 2022
Domicile	Ireland
Portfolio Methodology	Direct Replication
Sub-Portfolio Manager	DWS Investments UK Ltd
Investment Manager	DWS Investment GmbH
Custodian	State Street Custodial Services (Ireland) Limited
All-in fee ¹	0.06% p.a.
Income treatment	Capitalising
NAV per Share	USD 9.94
Total Fund Assets	USD 1.16 Billion
Total Shares Outstanding	10.76 Million
Annual security lending return ²	0.0015%
1 Diagon and additional information / alegans	

Key Risks

- -The value of your investment may go down as well as up and past performance does not predict future returns. Investor capital may be at risk up to a total loss.
- The value of an investment in shares will depend on a number of factors including, but not limited to, market and economic conditions, sector, geographical region and political events.
- -The Fund is exposed to market movements in a single country or region which may be adversely affected by political or economic developments, government action or natural events that do not affect a fund investing in broader markets.

Listing and trading information			
Exchange	Bloomberg Ticker	Reuters RIC	Trading Currency
Xetra	XDPU GY	XDPU.DE	EUR
SIX Swiss Exchange	XDPU SW	XDPU.S	CHF
London Stock Exchange	XDPP LN	XDPP.L	GBP
London Stock Exchange	XDPU LN	XDPU.L	USD
Italian Stock Exchange	XDPU IM	XDPU.MI	EUR

Cumulative performance figures					
	1 Month	3 Months	6 Months	1 Year	Annualised Volatility
Share Class	3.20%	10.48%	23.29%	29.50%	17.17%
Index	3.18%	10.44%	23.20%	29.27%	17.24%
Tracking Difference	0.01%	0.04%	0.10%	0.23%	-
Tracking Error	0.02%	0.02%	0.02%	0.02%	-

Calendar year performance figures			
	2023	YTD	
Share Class	25.91%	10.48%	
Index	25.67%	10.44%	
Tracking Difference	0.24%	0.04%	
Tracking Error	0.05%	0.02%	

Historical	Performance
%	
27	Www
18	
9	~~~~~
0	I want was a second
-9	M. M. M.
-18	5
	—Fund —Benchmark
Date	Jun22 Sep22 Dec22 Mar23 Jun23 Sep23 Dec23 Mar24

Source: DWS, Index Provider

Rolling performance figures		
	3/23 - 3/24	Since launch
Share Class	29.50%	16.05%
Index	29.27%	15.82%
Tracking Difference	0.23%	0.25%
Tracking Error	0.02%	0.04%

Past performance does not predict future returns.

Please see additional information / glossary.
Based on annual revenue from securities lending divided by average fund AuM over the past year or since the fund started securities lending (files than one year ago)



This factsheet is as at 28 March 2024 unless otherwise specified.

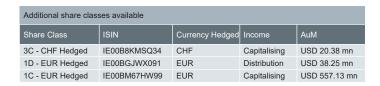
Top 10 ETF constituents			
Issuer	ISIN	Weight	
MICROSOFT-T ORD	US5949181045	7.10%	
APPLE ORD	US0378331005	5.65%	
NVIDIA ORD	US67066G1040	5.07%	
AMAZON.COM INC ORD	US0231351067	3.74%	
META PLATFORMS ORD A	US30303M1027	2.42%	
ALPHABET INC-CL A ORD	US02079K3059	2.02%	
BERKSHIRE HATHWAY CL B ORD	US0846707026	1.74%	
ALPHABET INC-CL C ORD	US02079K1079	1.71%	
LILLY ORD	US5324571083	1.41%	
BROADCOM LIMITED ORD	US11135F1012	1.32%	

ETF Fundamentals	
ETF PE Ratio (Forward)	21.78
ETF PE Ratio (Trailing)	25.87
Number of Securities in the Fund	507

Source: DWS, 28 March 2024

Index information	
Index Name	S&P 500 Index
Index Provider	S&P Dow Jones Indices LLC
Bloomberg Symbol	SPTR500N
Index Type	Total Return Net
Index Base Currency	USD
Number of Index constituents	503
Index Rebalance Frequency	Quarterly

Source: Index Provider



Further information on Xtrackers

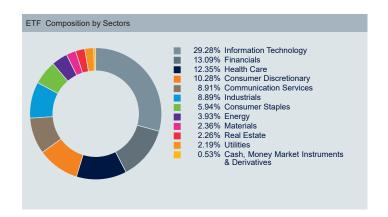
DWS CH AG **Xtrackers** Prime Tower - Hardstrasse 201 CH-8021 Zürich

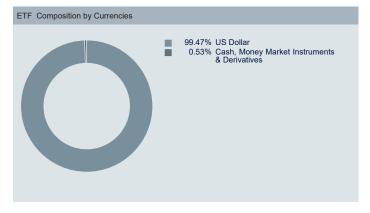
Hotline: +41 (44) 227 3747 Webseite: www.etf.dws.com/en-ch/ E-Mail: Xtrackers.Switzerland@dws.com

S&P 500 UCITS ETF

Source: DWS Figures may not always add up to 100.00% due to rounding







Additional Information

A Glossary of Terms is available at Xtrackers.com.

ETF performance is shown on NAV basis, net of fees and index replication costs. Index performance is calculated on a total return basis. Volatility is calculated since launch of the share class.

Disclaimer

Disclaimer

The information included in this document is intended to be advertising of the aforementioned financial services / financial products, according to Art. 68 of the Financial Services Act (FinSA). This document has been prepared without consideration of the investment needs, objectives or financial circumstances of any investors. Before making an investment decision, investors need to consider, with or without the assistance of an investment adviser, whether the investments and strategies described or provided by DWS are appropriate in light of their particular investment needs, objectives and financial circumstances. Information in this document has been obtained or derived from sources believed to be reliable and current. However, accuracy or completeness of the sources cannot be guaranteed. DWS does not give tax or legal advice. Investors should seek advice from their own tax experts and lawyers, when considering investments and strategies suggested by DWS. Investments with 90 Mes are not guaranteed. DWS are not guaranteed. Unless notified to the contrary in a particular case, investment instruments are not insured by the Federal Deposit Insurance Corporation ("FDIC") or any other governmental entity, and are not guaranteed by obligations of DWS or its affiliates.

Investments are subject to various risks, including market fluctuations, regulatory change, counterparty risk, possible delays in repayment and loss of income and principal invested. The value of investments are subject to various risks, possible delays in repayment and loss of income and principal invested. The value of investments are subject to various risks, possible delays in repayment and loss of income and principal invested. The value of investments are subject to law or regulation or which would subject DWS to any registration or licensing requirement within such jurisdiction, including the United States, where such distribution, publication, availability or use would be contrary to law or regulation or which would subject DWS t

Any investment decision in relation to a fund should be based solely on the latest version of the prospectus, the audited annual and, if more recent, un-audited semi-annual reports and the Key Information Document (KID Any investment decision in relation to a fund should be abset solerly on the latest version of the prospectus, in the adulted annual and, in Indicated we demind in a finite recent, in relation to a fund should be a considered from the registered office of the Swiss Representative at DWS CH AG, Hardstrasses 201, CH-8005 Zurich or on https://ett.dws.com/en-ch/ in English and https://ett.dws.com/de-ch/ in German. In respect of the united office of the Polace of performance is the registered office of the Representative or at the registered office of the Representative at DWS CH AG, Hardstrasses 201, CH-8005 Zurich or on https://ett.dws.com/en-ch/ in English and https://ett.dws.com/de-ch/ in German. In respect of the united office of the Representative of the place of performance is the registered office of the Representative or at the re

Index Disclaimer

The Index is a product of S&P Dow Jones Indices LLC or its affiliates ("S&P DJI"). Standard & Poor's®, S&P® and Dow Jones® are registered trademarks of S&P DJI and have been licensed for use by the Fund. The Fund is not sponsored, endorsed, sold or promoted by S&P DJI. S&P DJI does not make any representation regarding the advisability of investing in the Fund nor do they have any liability for errors, omissions or interruptions in the Index.