

As of 31 March 2024

Invesco Morningstar US Energy Infrastructure MLP UCITS ETF Acc

MLPS

Fund objective

The Invesco Morningstar US Energy Infrastructure MLP UCITS ETF Acc aims to track the total return performance of the Morningstar MLP Composite Index. less fees.

An investment in this fund is an acquisition of units in a passively managed, index tracking fund rather than in the underlying assets owned by the fund.

| ETF information | |
|-------------------------|-----------------------------------|
| Fund launch date | 15 May 2013 |
| Share class launch date | 15 May 2013 |
| Ongoing charge 1 | 0.50% p.a. |
| Swap fee 1 | 0.75% p.a. |
| Fund base currency | USD |
| Share class currency | USD |
| Currency hedged | No |
| Index | Morningstar MLP Composite Index |
| | (USD) |
| Index currency | USD |
| Index Bloomberg ticker | MSMLPCT |
| Replication method | Synthetic |
| UCITS compliant | Yes |
| Umbrella fund | Invesco Markets plc |
| Investment manager | Assenagon Asset Management |
| | S.A. |
| Custodian | Northern Trust Fiduciary Services |
| | (Ireland) Limited |
| Domicile | Ireland |
| UK reporting status | Yes |
| ISA eligible | Yes |
| SIPP eligible | Yes |
| Dividend treatment | Accumulating |
| ISIN code | IE00B94ZB998 |
| SEDOL | B9DQ900 |
| Bloomberg ticker | MLPS LN |
| Fund size | USD 266.38m |
| NAV per share | USD 120.37 |
| Shares in issue | 337,415 |
| SFDR Classification | Article 6 |

¹ Ongoing charge includes management fee, custody and administration costs but excludes transaction costs such as swap costs. The total cost is the sum of the ongoing charge figure and swap fee. Costs may increase or decrease as a result of currency and exchange rate fluctuations. Consult the legal documents for further information on costs.

Investment risks

For complete information on risks, refer to the legal documents. The value of investments, and any income from them, will fluctuate. This may partly be the result of changes in exchange rates. Investors may not get back the full amount invested. The Fund's ability to track the benchmark's performance is reliant on the counterparties to continuously deliver the performance of the benchmark in line with the swap agreements and would also be affected by any spread between the pricing of the swaps and the pricing of the benchmark. The insolvency of any institutions providing services such as safekeeping of assets or acting as counterparty to derivatives or other instruments, may expose the Fund to financial loss. The Fund might be concentrated in a specific region or sector or be exposed to a limited number of positions, which might result in greater fluctuations in the value of the Fund than for a fund that is more diversified. The value of equities and equity-related securities can be affected by a number of factors including the activities and results of the issuer and general and regional economic and market conditions. This may result in fluctuations in the value of the Fund. The fund might purchase securities that are not contained in the reference index and will enter into swap agreements to exchange the performance of those securities for the performance of the reference index.

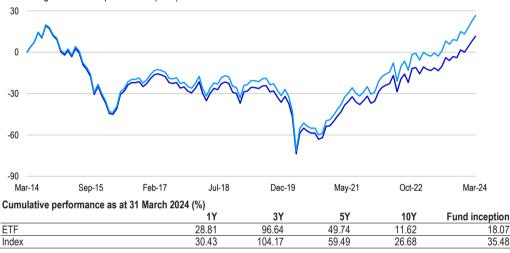
About the index

The Morningstar MLP Composite Index is a financial index composed of US publicly traded energy master limited partnerships ("MLPs"). It targets the top 97% of MLPs by market capitalisation, weighting constituents by their total annual distributions and capping exposure to individual constituents at 10%.

Past performance does not predict future returns.

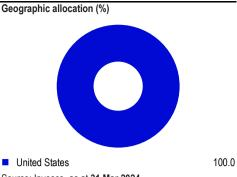
Indexed performance, % growth over the last 10 years

- Invesco Morningstar US Energy Infrastructure MLP UCITS ETF Acc
- Morningstar MLP Composite Index (USD)



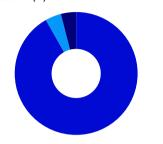
| шаох | | | 00. | .0 | 10 1.17 | 00. | | 20.00 | | 00.10 |
|-------------------------------|-----------------|------------|----------|--------|---------|--------|--------|-------|--------|-------|
| Calendar year performance (%) | | | | | | | | | | |
| - | 2023 | 2022 | 2021 | 2020 | 2019 | 2018 | 2017 | 2016 | 2015 | 2014 |
| ETF | 18.59 | 30.70 | 38.09 | -31.23 | 7.87 | -14.57 | -8.86 | 27.95 | -37.06 | 1.45 |
| Index | 20.10 | 32.34 | 39.84 | -30.34 | 9.24 | -13.48 | -7.70 | 29.57 | -36.26 | 2.77 |
| Standardised | rolling 12 mont | th perform | ance (%) | | | | | | | |
| | 03.23 | 03.22 | 03.21 | 03.20 | 03.19 | 03.18 | 03.17 | 03.16 | 03.15 | 03.14 |
| | 03.24 | 03.23 | 03.22 | 03.21 | 03.20 | 03.19 | 03.18 | 03.17 | 03.16 | 03.15 |
| ETF | 28.81 | 13.89 | 34.04 | 116.28 | -64.79 | 15.02 | -22.41 | 41.49 | -38.95 | -3.32 |
| Index | 30.43 | 15.33 | 35.72 | 119.03 | -64.34 | 16.48 | -21.43 | 43.28 | -38.16 | -2.05 |
| | | | | | | | | | | |

Source: Invesco, Bloomberg L.P., FactSet. ETF performance shown is calculated with reference to the Net Asset Value, inclusive of net reinvested income and net of ongoing charges and portfolio transaction costs, in USD. The figures do not reflect the actual share price, the impact of the bid/offer spread or broker commissions. Returns may increase or decrease as a result of currency fluctuations. ETF NAV performance differs from that of the index due to the ongoing charges and portfolio transaction costs and due to the fact that the ETF does not necessarily always hold all the securities in the index in their respective weighting. This ETF does not charge an entry fee.



Source: Invesco, as at 31 Mar 2024

Sector allocation (%)



| Energy | 91.7 |
|-------------|------|
| Utilities | 4.2 |
| Industrials | 4.0 |

Source: Invesco, as at 31 Mar 2024

| Top exposures (%) | |
|----------------------------------|--------|
| Name | Weight |
| ENERGY TRANSFER UNT | 10.27 |
| ENTERPRISE PRODUCTS PARTNERS | 9.23 |
| UNT | |
| MPLX COM UNT | 6.25 |
| PLAINS ALL AMERICAN PIPELINE UNT | 5.44 |
| CHENIERE ENERGY PARTNERS UNT | 5.19 |
| WESTERN MIDSTREAM PARTNERS COM | 5.10 |
| UNT | |
| BLACK STONE MINERALS UNT | 5.02 |
| VIPER ENERGY CL A ORD | 4.98 |
| DORCHESTER MINERALS UNT | 4.93 |
| ALLIANCE RESOURCE PARTNERS UNT | 4.89 |

Source: Invesco, as at 31 Mar 2024

Please see etf.invesco.com for ETP holdings information. Holdings are subject to change.

Important information

This marketing communication is for consumer use in the UK only. This document contains information that is for discussion purposes only.

For information on our funds and the relevant risks, refer to the Key Information Documents/Key Investor Information Documents (local languages) and Prospectus (English, French, German), and the financial reports, available from www.invesco.eu. A summary of investor rights is available in English from www.invescomanagementcompany.ie. The management company may terminate marketing arrangements.

This is marketing material and not financial advice. It is not intended as a recommendation to buy or sell any particular asset class, security or strategy. Regulatory requirements that require impartiality of investment/investment strategy recommendations are therefore not applicable nor are any prohibitions to trade before publication.

If investors are unsure if this product is suitable for them, they should seek advice from a financial adviser.

Current tax levels and reliefs may change. Depending on individual circumstances, this may affect investment returns.

UCITS ETF's units / shares purchased on the secondary market cannot usually be sold directly back to UCITS ETF. Investors must buy and sell units / shares on a secondary market with the assistance of an intermediary (e.g. a stockbroker) and may incur fees for doing so. In addition, investors may pay more than the current net asset value when buying units / shares and may receive less than the current net asset value when selling them.

The Invesco Morningstar US Energy Infrastructure MLP UCITS ETF is not sponsored, endorsed, sold or promoted by Morningstar UK Limited ("Morningstar"). Morningstar makes no representation or warranty, express or implied, to the owners of the Invesco Morningstar US Energy Infrastructure MLP UCITS ETF or any member of the public regarding the advisability of investing in securities generally or in the Invesco Morningstar US Energy Infrastructure MLP UCITS ETF. Morningstar's only relationship to Invesco Markets plc and Invesco Morningstar US Energy Infrastructure MLP UCITS ETF is the licensing of: (i) certain trade and service marks and names of Morningstar; and (ii) the Invesco Morningstar US Energy Infrastructure MLP UCITS ETF which is determined, composed and calculated by Morningstar without regard to Invesco Markets plc or the Invesco Morningstar US Energy Infrastructure MLP UCITS ETF. Morningstar has no obligation to take the needs of Invesco Markets plc or the Invesco Morningstar US Energy Infrastructure MLP UCITS ETF into consideration in determining, composing or calculating the Invesco Morningstar US Energy Infrastructure MLP UCITS ETF. Morningstar is not responsible for and has not participated in the determination of the prices and amount of the Invesco Morningstar US Energy Infrastructure MLP UCITS ETF or the timing of the issuance or sale of theInvesco Morningstar US Energy Infrastructure MLP UCITS ETF or in the determination or calculation of the equation by which the Invesco Morningstar US Energy Infrastructure MLP UCITS ETF is converted into cash. Morningstar has no obligation or liability in connection with the administration, marketing or trading of the Invesco Morningstar US Energy Infrastructure MLP UCITS ETF.

For the full objectives and investment policy please consult the current prospectus.

This material has been communicated by Invesco Investment Management Limited, Ground Floor, 2 Cumberland Place, Fenian Street, Dublin 2, Ireland,

Glossary

Benchmark: An index against which the ETF is measured, in terms of relative performance, risk and other useful comparisons.

Derivative: Derivatives are financial instruments whose prices are driven by the price shifts or price expectations of another financial instrument, which is called the "underlying". Many derivatives are designed to react disproportionately to shifts in the price of the underlying. Derivatives can be used for both hedging and speculative purposes. The most common derivatives are certificates, options, futures and swaps.

Energy Master Limited Partnerships (MLP's): Publicly traded entities that are not subject to corporation tax, the structure is designed to encourage private investment in natural resources.

ETF: Exchange traded fund. A type of fund that is traded on the stockmarket like ordinary shares. ETFs can be bought and sold during trading hours, like ordinary shares, whereas other types of funds are priced once a day only.

Hedged: The intended result of reducing the portfolio's exposure to a specific risk, such as the risk of fluctuations between currency exchange rates ("currency hedging").

ISA: Individual Savings Account. A type of investment account in the UK in which the tax on income is lower than usual, and there is no tax on profits made from an increase in the value of shares.

Replication Method: Strategy employed by the fund to achieve its objective.

SIPP: Self-Invested Pension Plan. A type of UK pension for which a person makes their own investment decisions.

Swap: A swap is a derivative contract where two parties agree to exchange separate streams of cashflows or returns.

Synthetic Replication: Synthetic funds own a diversified portfolio of equities that may differ from the benchmark index. The ETF contracts with one or more banks (each a counterparty), which agree to pay any difference between the portfolio performance and the index performance, less any applicable fees. These contracts are known as swaps. Using swaps ensures accurate index tracking but introduces counterparty risk: if a counterparty failed to pay the index performance due under the swap contract, the ETF would instead rely on the performance of its portfolio of equities, which could be lower than the index performance. An ETF's exposure to a swap counterparty is limited by the UCITS regulation, and further limited by measures that we impose

UCITS: Undertakings for Collective Investments in Transferable Securities. European regulatory framework for an investment vehicle that can be marketed across the European Union

UK Reporting Status: Indicates whether or not the fund has United Kingdom fund tax status, this can lead to a UK investor receiving favourable tax rates on any gain or disposal of holdings in the fund.

ESG Supplement

As at 28 March 2024

Article 6 SFDR

For the purposes of meeting the requirements of Article 6 SFDR, we have disclosed information on Sustainability Risks in the Prospectus Addendum found on etf.invesco.com

Invesco's Commitment to ESG

At Invesco, our commitment to ESG investing is a key element of our ambition to be the most client-centric asset manager.

Environmental, social, and governance (ESG) considerations are a critical part of our corporate culture, and we appreciate they also may be important in your own investment strategy.

Although not all of our ETFs follow an index with specific ESG characteristics, the information on this page provides transparency to help you identify long-term risks and opportunities in your investments.

Business involvement screens can help you gain better insights into potentially controversial business activities that a fund or index may be exposed to.

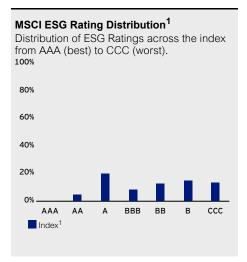
All ESG, carbon emissions, and business involvement data are sourced from MSCI ESG Research. In order to assess the ESG profile, the fund or index must have at least 10 securities or constituents, and 65% of the fund's weight must be covered by MSCI ESG Research. For more details, please see MSCI's methodology on www.msci.com

Important ESG Information

The above information is for illustrative purposes only. Providing this information is not indicative of how or whether ESG factors will be integrated into a fund. Unless otherwise stated in the legal offering documents (fund and share class specific Key Investor Information Document (KIID), prospectus, annual & semi-annual reports), the ESG information provided on this page does not change a fund's investment objective or policy or constrain the fund's investable universe. For more information regarding a fund's investment strategy, please see the fund's prospectus, available free of charge on our website etf.invesco.com and from the issuers. The rating may vary from one rating agency to another. The rating may change over time and is not a guarantee of future performance of the fund.

| ESG Profile ¹ | Index ¹ |
|----------------------------|--------------------|
| ESG Fund Rating (AAA-CCC) | BB |
| ESG Quality Score (0-10) | 4.3 |
| Environmental Pillar Score | 3.7 |
| Social Pillar Score | 5.3 |
| Governance Pillar Score | 5.0 |
| ESG % Coverage | 75.7 |

| Carbon Footprint ¹ | Index ¹ |
|--|--------------------|
| Scope 1 Emissions (tons CO ₂ e) | 55,499.8 |
| Scope 2 Emissions (tons CO ₂ e) | 12,931.9 |
| Total Carbon Intensity (tons CO ₂ e/USDM) | 225.8 |
| Wtd Avg Carbon Intensity (tons CO ₂ e/USDM) | 342.2 |



| E3G Helia Molliellalli |
|---|
| The percentage of companies held by the |
| fund or index that have improved their ESG |
| Rating, (positive), have no change (stable) |

ESG Trand Mamantum¹

Rating, (positive), have no change (stable) or worsened (negative) since the previous rating.

| Trend | Index ¹ |
|----------|--------------------|
| Positive | 26.3% |
| Stable | 62.0% |
| Negative | 5.3% |
| Unrated | - |
| | |

| Corporate Governance | Index ¹ |
|----------------------|--------------------|
| Board Independence | 45.7% |
| Female Directors | 5.3% |

| Business Screening and Exclusions | Index ¹ |
|-----------------------------------|--------------------|
| UN Global Compact Violations | - |
| Civilian Firearms | - |
| Controversial Weapons | _ |
| Conventional Weapons | - |
| Nuclear Weapons | - |
| Tobacco | _ |
| Thermal Coal | 4.9% |
| Oil Sands | - |
| Recreational Cannabis | _ |
| | |

| ESG Rating Distribution by Sector ^{1,3} | AAA | AA | Α | BBB | ВВ | В | ccc | Not Rated |
|--|-----|--------------|-------|------|--------------|-------|------|--------------|
| Communication Services | - | - | - | - | - | - | - | - |
| Consumer Discretionary | - | - | - | - | - | - | - | - |
| Consumer Staples | - | - | - | - | - | _ | - | - |
| Energy | _ | 4.9% | 20.3% | 4.3% | 13.3% | 15.2% | 4.6% | _ |
| Financials | - | - | - | - | - | - | - | - |
| Health Care | - | - | - | - | - | - | - | - |
| Industrials | _ | - | _ | - | - | _ | 4.0% | _ |
| Information Technology | - | - | - | - | - | - | - | - |
| Materials | - | - | - | - | - | - | - | - |
| Real Estate | _ | - | _ | - | - | _ | - | _ |
| Utilities | - | - | - | 4.2% | - | - | - | - |
| Other | - | - | - | - | - | - | 5.0% | 24.3% |

Glossary

MSCI ESG Fund Rating: The Fund's ESG rating is designed to assess the resilience of the fund's aggregate holdings to long-term, financially relevant ESG risks and should facilitate the ability to rank or screen mutual funds and ETFs on a AAA to CCC ratings scale. This rating aims to provide fund level transparency and measures the ESG characteristics of the total portfolio. It is calculated as a direct mapping of MSCI ESG Quality Scores to letter rating categories. ESG Leaders are holdings with an ESG rating of AAA or AA (best in class), and ESG Laggards are holdings with an ESG rating of B or CCC.

MSCI ESG Quality Score: Calculated as the weighted average of the underlying holding's ESG scores, excluding any underlying holding where this information is not available. It is provided on a 0-10 scale, with 0 and 10 being the respective lowest and highest possible scores. MSCI scores underlying holdings according to their exposure to and management of key ESG issues, which are divided into three pillars: environmental, social and governance.

ESG % Coverage: The percentage of the fund and benchmark where MSCI ESG Research is available.

 ${
m CO_2\ Scope\ 1\ Emission:}$ A company's Scope 1 direct emissions (tCO2e) from operations. The direct emissions data represents the final, MSCI reviewed and approved value based on the MSCI methodology, which selects the accurate value from available sources.

CO2 Scope 2 Emission: A company's Scope 2 energy indirect emissions (tCO2e) from operations. The energy indirect emissions data represents the final, MSCI reviewed and approved value based on the MSCI methodology, which selects the accurate value from available sources.

Total Carbon Intensity: Measures the fund or index's overall carbon intensity and carbon efficiency associated with its holdings, based on carbon expertise and research provided by MSCI. It uses the carbon intensity metrics at the company level (Scope 1 + Scope 2) per USUSD1 million of revenue. For government bonds, it uses total country carbon emissions per USUSD1 million GDP.

Wtd Avg (Weighted Average) Carbon Intensity: The underlying funds' exposure to carbon intensive holdings, calculated as the weighted average of the constituent's intensity metrics: Scope 1 + 2 Emissions per USD 1M revenue for corporates and total country carbon emissions per USD 1M GDP for government bonds.

Board Independence: Weighted average percentage of board members that meet the MSCI criteria for independence.

Female Directors: Weighted average percentage of female board members.

SFDR: Part of the EU's Sustainable Finance Action Plan, the Sustainable Finance Disclosure Regulation (SFDR, also known as Disclosure Regulation) aims to promote transparency on sustainability by ensuring that participants in the financial services sector provide consistent information to clients in relation to the sustainability of the products and services they provide. The supplement of the fund and the management company website contain further information on compliance with SFDR.

Article 6: The requirement under SFDR to describe the manner in which sustainability risks are integrated into investment decisions, or to provide an explanation of reasons why sustainability risks are deemed not to be relevant.

Article 8 Fund: A fund that, in accordance with the criteria outlined in Article 8 of SFDR, promotes, among other characteristics, environmental or social characteristics, or a combination of those characteristics and provided that the companies that the fund invests in follow good governance practices.

Article 9 Fund: A fund that, in accordance with the criteria outlined in Article 9 of SFDR has sustainable investment as its objective.

Certain information ©2024 MSCI ESG Research LLC. Reproduced by permission; no further distribution. This report contains certain information (the "Information") sourced from MSCI ESG Research LLC, or its affiliates or information providers (the "ESG Parties"). The information may only be used for your internal use, may not be reproduced or redisseminated in any form and may not be used as a basis for, or a component of, any financial instruments or products or indices.

Although they obtain information from sources they consider reliable, none of the ESG Parties warrants or guarantees the originality, accuracy and/or completeness, of any data herein and expressly disclaim all express or implied warranties, including those of merchantability and fitness for a particular purpose.

None of the MSCI information is intended to constitute investment advice or a recommendation to make (or refrain from making) any kind of investment decision and may not be relied on as such, nor should it be taken as an indication or guarantee of any future performance, analysis, forecast or prediction. None of the ESG Parties shall have any liability for any errors or omissions in connection with any data herein, or any liability for any direct, indirect, special, punitive, consequential or any other damages (including lost profits) even if notified of the possibility of such damages.

- ¹ ESG and carbon data is sourced from MSCI at the security level. All ESG metrics are calculated by FE FundInfo, replicating the MSCI methodology, using the underlying holdings of the portfolio. For more details, please see MSCI's methodology www.msci.com
- ² The index is Morningstar MLP Composite Total Return Index.
- ³ The ESG rating distribution table does not include cash positions and therefore may not total 100%.

MSCI ESG Business Involvement Screening Research: Provides research on company involvement in products and services, which allow investors to screen companies according to specific criteria motivated by ethical, impact, compliance or ESG risk considerations.

Summary definitions of each business screening are as follows:

UN Global Compact (UNGC) Violations: Percentage of companies in the fund or index that have been identified to have violated United Nations Global Compact principles. Data is based on MSCI ESG Controversies Research and MSCI ESG Global Norms Screening.

Controversial Weapons: Percentage of companies in the fund or index that have been identified to have ties to controversial weapons, including cluster munitions, land mines, biological and chemical weapons, depleted uranium weapons, blinding laser weapons, incendiary weapons, and/or non detectable fragments.

Conventional Weapons: Percentage of companies in the fund or index that have been identified to have ties to conventional weapons, weapons systems, component. and support systems and services.

Nuclear Weapons: Percentage of companies in the fund or index that have been identified to have ties to production of nuclear warheads and/or whole nuclear missiles, manufacture components that were developed or are significantly modified for exclusive use in nuclear weapons (warheads and missiles), manufacture or assemble delivery platforms that were developed or significantly modified for the exclusive delivery of nuclear weapons, provide auxiliary services related to nuclear weapons.

Civilian Firearms: Percentage of companies in the fund or index that have been identified to have ties to firearms, small-arms ammunitions including automatic and semi-automatic for the civilian market. The research excludes products exclusively sold for the military, government. and law enforcement markets.

Tobacco: Percentage of companies in the fund or index that have been identified to have ties to tobacco products, such as cigars, kreteks, smokeless tobacco, snuff, snus, dissolvable and chewing tobacco. This also includes companies that grow or process raw tobacco leaves.

Thermal Coal: Percentage of companies in the fund or index that have been identified to have ties to power from coal or derive revenue from thermal coal mining.

Oil Sands: Percentage of companies in the fund or index that have been identified to have ties to oil sands, in particular, reserve ownership and production activities.

Recreational Cannabis: Percentage of companies in the fund or index that have been identified to have ties to or derive revenue from recreational cannabis.

Contact Information

Client services

Telephone: 0800 085 8677 E-mail: invest@invesco.com etf.invesco.com

Telephone calls may be recorded.

Issued by Invesco Investment Management Limited, Ground Floor, 2 Cumberland Place, Fenian Street, Dublin 2, Ireland.

Authorised in Ireland and regulated by the Central Bank of Ireland.

