

This factsheet is as at 28 March 2024 unless otherwise specified.

Xtrackers USD High Yield Corporate Bond UCITS ETF 2C - EUR Hedged

a sub fund of Xtrackers (IE) Plc

At a Glanco

- Exposure to USD denominated corporate bonds
- High yield bonds only
- Broadly diversified across issuers
- EUR hedged share class

Fund information	
ISIN	IE00BG04LT92
Share class currency	EUR
Fund Currency	USD
Fund launch date	06 February 2018
Share class launch date	14 October 2021
Domicile	Ireland
Portfolio Methodology	Direct Replication
Sub-Portfolio Manager	DWS Investments UK Ltd
Investment Manager	DWS Investment GmbH
Custodian	State Street Custodial Services (Ireland) Limited
All-in fee ¹	0.25% p.a.
Income treatment	Capitalising
Currency Hedging	Yes
NAV per Share	EUR 14.75
Total Fund Assets	EUR 426.55 Million
Total Shares Outstanding	211,177.00
Reporting Fund	Yes

¹ Please see additional information / Glossary.

Reference Index key features

The Bloomberg US High Yield Very Liquid Index ex 144A aims to reflect the performance of the following market:

- of the following market:
 high-yielding fixed-interest USD denominated bonds (rated Ba1/BB+/BB+ or below)
- bonds are more liquid than the Parent Index and include bonds which are issued by financial, utility and industrial institutions that meet specific maturity, credit rating and liquidity requirements
- exclude the 144A tranche securities that do not have an equivalent Regulation S tranche
- bonds for inclusion in the Index must meet certain pre-determined standards (such as eligible currency, amount outstanding, quality, maturity and level of interest payments) on the relevant rebalancing date

Additional information on the Index and the general methodology behind the Bloombergindices can be found on Bloombergindex website (https://www.bloombergindices.com/).

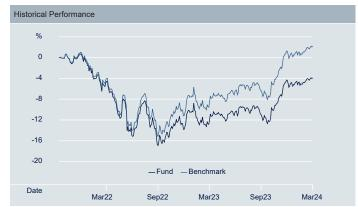
Kev Risks

- —The value of your investment may go down as well as up and past performance does not predict future returns. Investor capital may be at risk up to a total loss.
- —The Fund will use financial contracts (known as derivatives) to try to reduce the effect of currency fluctuations between the currency of its assets and the currency of the shares. This may not be effective and may prevent the Fund from benefitting from an increase in value of (or expose a Fund to the decrease in value of) a particular currency.
- —Bonds are exposed to credit risk and interest rate risk. There is a risk that the bond issuer may be unable to pay interest or repay the bond principal, resulting in your investment suffering a loss. If interest rates rise, typically the value of the bond will fall, which could also affect the value of your investment.
- —The Fund invests in non-investment grade bonds which generally have a higher risk of default and are more susceptible to market fluctuations. This could adversely affect the value of your investment.

Listing and trading information			
Exchange	Bloomberg Ticker	Reuters RIC	Trading Currency
Xetra	XUHE GY	XUHE.DE	EUR

Cumulative performance figures							
	1 Month	3 Months	6 Months	1 Year	3 Years	Annualised Volatility	
Hedged Share Class	0.94%	0.52%	7.69%	8.08%	-	7.09%	
Unhedged Share Class	1.07%	0.90%	8.67%	10.27%	4.45%	7.04%	
Index	1.12%	1.03%	8.89%	10.74%	-	7.00%	
Tracking Difference	-0.05%	-0.14%	-0.22%	-0.47%	-0.64%	-	
Tracking Error	0.13%	0.23%	0.18%	0.16%	0.15%	-	

Calendar year performance figures						
	2019	2020	2021	2022	2023	YTD
Hedged Share Class	-	-	-	-14.34%	10.87%	0.52%
Unhedged Share Class	15.54%	6.20%	3.95%	-12.04%	13.50%	0.90%
Index	-	-	-	-12.02%	13.87%	1.03%
Tracking Difference	-	-	-	-0.03%	-0.37%	-0.14%
Tracking Error	-	-	-	0.18%	0.12%	0.23%



Source: DWS, Index Provider

The Index performance, Tracking Error and Tracking Difference calculations are based on the unhedged index and the unhedged share class of the same sub fund, Xtrackers USD High Yield Corporate Bond UCITS ETF, 1D for all periods.

Rolling performance figures							
	3/18 - 3/19	3/19 - 3/20	3/20 - 3/21	3/21 - 3/22	3/22 - 3/23	3/23 - 3/24	Since launch
Hedged Share Class	-	-	-	-	-6.82%	8.08%	-1.61%
Unhedged Share Class	6.94%	-5.32%	19.93%	-1.47%	-3.87%	10.27%	3.88%
Index	-	-	-	-	-3.84%	10.74%	0.90%
Tracking Difference	-	-	-	-	-0.03%	-0.47%	-0.22%
Tracking Error	-	-	-	-	0.18%	0.16%	0.16%

Past performance does not predict future returns.



This factsheet is as at 28 March 2024 unless otherwise specified.

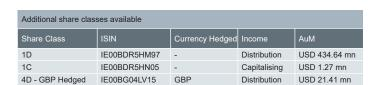
Top 10 ETF constituents		
Security	ISIN	Weight
DEUTSCHE GLOBAL LIQUIDITY SERI	IE00BYQNZ507	1.02%
BBG012QCFXH2 MEDIND 3.875 04/01/29 144A 4/29	US62482BAA08	0.55%
BBG019LX2T70 PICARD MIDCO INC 3/29	US88632QAE35	0.51%
BBG01G4F7QQ2 CLOUD SOFTWARE GROUP 09000 29 9/29	US18912UAA07	0.50%
BBG01BC6H179 DISH NETWORK CORP	US25470MAG42	0.50%
BBG011WFNWS1 DIRECTV FING LLC / D 00000 8/27	US25461LAA08	0.47%
BBG01GY3KTY6 HUB INTL LTD 00000 6/30	US44332PAH47	0.44%
BBG00Z716N14 Carnival Corp. 5.75% 03/01/2027 3/27	US143658BN13	0.44%
BBG01JRWR409 VENTURE GLOBAL LNG INC 1/29	US92332YAC57	0.44%
BBG00ZKWV8L4 American Airlines Inc 5.75% 04/20/2029 4/29	US00253XAB73	0.40%

ETF Fundamentals	
ETF Yield To Maturity	7.84%
ETF Yield To Worst	7.69%
ETF Effective Duration	3.47
ETF Modified Duration	4.12
Number of Securities in the Fund	811

Source: DWS

Index information	
Index Name	Bloomberg US High Yield Very Liquid Index ex 144A
Index Provider	Bloomberg Finance L.P.
Bloomberg Symbol	BLV1TRUU
Index Type	Total Return Gross
Index Base Currency	USD
Index Rebalance Frequency	Monthly

Source: Index Provider



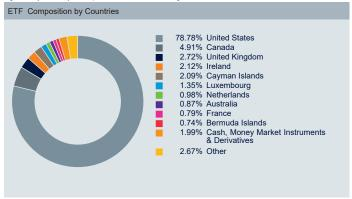
Further information on Xtrackers

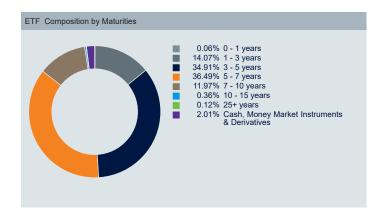
DWS Investments UK Limited 21 Moorfields London EC2Y 9DB United Kingdom

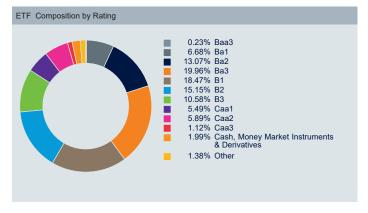
Hotline: +44 (0)20 7547 1747 Website: www.Xtrackers.com E-Mail: Xtrackers@dws.com

USD High Yield Corporate Bond UCITS ETF

Source: DWS; Moody's Figures may not always add up to 100.00% due to rounding







Additional Information

A Glossary of Terms is available at Xtrackers.com.

ETF performance is shown on NAV basis, net of fees and index replication costs. Index performance is calculated on a total return basis. The performance of currency hedged share classes may differ significantly from the performance of the index which is unhedged. Unhedged share class fees may vary from hedged share class fees. Volatility is calculated since launch of the share class.

Disclaimer

This document is intended for information purposes only and does not create any legally binding obligations on the part of DWS Group GmbH & Co. KGaA and/or its affiliates (DWS).

This document has been prepared without consideration of the investment needs, objectives or financial circumstances of any investor. Without limitation, this document does not constitute an offer, an invitation to offer or a recommendation to enter into any transaction.

offer or a recommendation to enter into any transaction.
Before making an investment decision, investors need to consider, with or without the assistance of an investment adviser, whether the investments and strategies described or provided by DWS are appropriate in light of their particular investment needs, objectives and financial circumstances.
Information in this document has been obtained or derived from sources believed to be reliable and current. However, accuracy or completeness of the sources cannot be guaranteed.
This document is not directed to, or intended for distribution to or use by, any person or entity who is a citizen or resident of or located in any locality, state, country or other jurisdiction, including the United States, where such distribution, publication, availability or use would be contrary to law or regulation or which would subject DWS to any registration or licensing requirement within such jurisdiction not currently met within such jurisdiction.

Investors in undertaking for collective investment company with

Xtrackers (IE) plc is incorporated in Ireland with registered number 393802 and has its registered office at 78 Sir John Rogerson's Quay, Dublin 2, Ireland. DWS Investment S.A. acts as the management company of Xtrackers (IE) plc. The Investment Company may decide to terminate the arrangements made for the marketing of this fund Any investment decision in relation to a fund should be based solely on the latest version of the prospectus, the audited annual and, if more recent, un-audited semi-annual reports and the Key Investor Information Document (KIID), all of which are available in English upon request to DWS Investment S.A., 2, Boulevard Konrad Adenauer, L-1115 Luxembourg or on www.Xtrackers.com. A summary of investor rights is available

at www.etf.dws.com under "About Us – How to Complain?".

PAST PERFORMANCE DOES NOT PREDICT FUTURE RETURNS.

© DWS Investments UK Limited, 2024. Authorised and regulated by the Financial Conduct Authority.

"Bloomberg®" and Bloomberg US High Yield Very Liquid Index ex 144A are service marks of Bloomberg Finance L.P. and its affiliates, including Bloomberg Index Services Limited ("BISL"), the administrator of the index (collectively, "Bloomberg") and have been licensed for use for certain purposes by Xtrackers (IE) plc. Bloomberg is not affiliated with Xtrackers (IE) plc, and Bloomberg does not approve, endorse, review, or recommend Xtrackers USD High Yield Corporate Bond UCITS ETF. Bloomberg does not guarantee the timeliness, accurateness, or completeness of any data or information relating to Xtrackers USD High Yield Corporate Bond UCITS ETF.