

This factsheet is as at 28 March 2024 unless otherwise specified.

Xtrackers MSCI World UCITS ETF 1D

a sub fund of Xtrackers (IE) Plc

- Direct investment in Global Equities
- Provides diversified exposure to large and mid-cap equities from the global developed equity market, with 85% market representation
- Covers over 20 developed market countries

Reference Index key features

The MSCI Total Return Net World Index aims to reflect the performance of the

- Large and mid-cap companies from global developed markets
- Covers approximately 85% of free-float market capitalisation
- Weighted by free-float adjusted market capitalisation
- Reviewed on a quarterly basis

Additional information on the index, selection and weighting methodology is available at www.msci.com

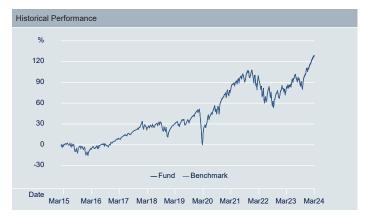
Fund information	
ISIN	IE00BK1PV551
Share class currency	USD
Fund Currency	USD
Fund launch date	22 July 2014
Share class launch date	23 February 2015
Domicile	Ireland
Portfolio Methodology	Direct Replication
Sub-Portfolio Manager	DWS Investments UK Ltd
Investment Manager	DWS Investment GmbH
Custodian	State Street Custodial Services (Ireland) Limited
All-in fee ¹	0.12% p.a.
Income treatment	Distribution
NAV per Share	USD 92.02
Total Fund Assets	USD 14.56 Billion
Total Shares Outstanding	29.56 Million
Reporting Fund	Yes
Annual security lending return ²	0.0366%

- **Key Risks** -The value of your investment may go down as well as up and past performance does not predict future returns. Investor capital may be at risk up to a total loss.
- The Fund is exposed to the currency markets which may be highly volatile. Large price swings can occur in such markets within very short periods and may result in your investment suffering a loss.
- The value of an investment in shares will depend on a number of factors including, but not limited to, market and economic conditions, sector, geographical region

Listing and trading information						
Exchange	Bloomberg Ticker	Reuters RIC	Trading Currency			
Xetra	XDWL GY	XDWL.DE	EUR			
London Stock Exchange	XDWP LN	XDWP.L	GBP			
London Stock Exchange	XDWL LN	XDWL.L	USD			
SIX Swiss Exchange	XDWL SW	XDWL.S	CHF			

Cumulative performance figures							
	1 Month	3 Months	6 Months	1 Year	3 Years	Annualised Volatility	
Share Class	3.20%	8.87%	21.36%	25.26%	28.44%	15.50%	
Index	3.18%	8.85%	21.28%	25.07%	28.06%	15.28%	
Tracking Difference	0.02%	0.02%	0.08%	0.19%	0.38%	-	
Tracking Error	0.04%	0.04%	0.06%	0.06%	0.07%	-	

Calendar year performance figures						
	2019	2020	2021	2022	2023	YTD
Share Class	28.63%	16.04%	21.87%	-18.09%	24.00%	8.87%
Index	28.57%	15.90%	21.82%	-18.14%	23.79%	8.85%
Tracking Difference	0.05%	0.13%	0.05%	0.06%	0.21%	0.02%
Tracking Error	0.04%	0.08%	0.04%	0.09%	0.06%	0.04%



Source: DWS, Index Provider

Rolling performance figures										
	3/15 - 3/16	3/16 - 3/17	3/17 - 3/18	3/18 - 3/19	3/19 - 3/20	3/20 - 3/21	3/21 - 3/22	3/22 - 3/23	3/23 - 3/24	Since launch
Share Class	-3.42%	14.85%	13.65%	4.15%	-10.33%	54.18%	10.18%	-6.94%	25.26%	9.58%
Index	-3.45%	14.77%	13.52%	4.08%	-10.39%	54.03%	10.12%	-7.02%	25.07%	9.50%
Tracking Difference	0.03%	0.09%	0.13%	0.07%	0.06%	0.14%	0.06%	0.08%	0.19%	0.17%
Tracking Error	0.17%	0.07%	0.04%	0.04%	0.05%	0.07%	0.06%	0.09%	0.06%	0.09%

Past performance does not predict future returns.

<sup>Please see additional information / Glossary.
Based on annual revenue from securities lending divided by average fund AuM over the past year or since the fund started securities lending (if less than one year ago)</sup>



This factsheet is as at 28 March 2024 unless otherwise specified.

Top 10 ETF constituents		
Issuer	ISIN	Weight
MICROSOFT-T ORD	US5949181045	4.56%
APPLE ORD	US0378331005	3.87%
NVIDIA ORD	US67066G1040	3.43%
AMAZON.COM INC ORD	US0231351067	2.58%
META PLATFORMS ORD A	US30303M1027	1.66%
ALPHABET INC-CL A ORD	US02079K3059	1.37%
ALPHABET INC-CL C ORD	US02079K1079	1.21%
LILLY ORD	US5324571083	0.96%
BROADCOM LIMITED ORD	US11135F1012	0.90%
JPMORGAN CHASE ORD	US46625H1005	0.89%

ETF Fundamentals	
ETF PE Ratio (Forward)	19.48
ETF PE Ratio (Trailing)	21.92
Number of Securities in the Fund	1,477

Source: DWS

Index information	
Index Name	MSCI Total Return Net World Index
Index Provider	MSCI INC.
Bloomberg Symbol	NDDUWI
Index Type	Total Return Net
Index Base Currency	USD
Index Rebalance Frequency	Quarterly

Source: Index Provider

Additional share classes available						
Share Class	ISIN	Currency Hedged	Income	AuM		
3C - CHF Hedged	IE0009KLWT21	CHF	Capitalising	USD 8.54 mn		
2C - EUR Hedged	IE000ONQ3X90	EUR	Capitalising	USD 23.87 mn		
1C	IE00BJ0KDQ92	-	Capitalising	USD 11.66 bn		
2D - GBP Hedged	IE00BZ1BS790	GBP	Distribution	USD 149.47 mn		

Further information on Xtrackers

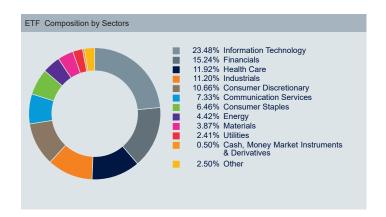
DWS Investments UK Limited 21 Moorfields London EC2Y 9DB United Kingdom

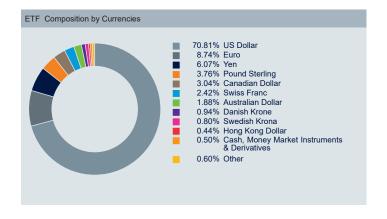
Hotline: +44 (0)20 7547 1747 Website: www.Xtrackers.com E-Mail: Xtrackers@dws.com

MSCI World UCITS ETF

Source: DWS Figures may not always add up to 100.00% due to rounding







Additional Information

A Glossary of Terms is available at Xtrackers.com.

ETF performance is shown on NAV basis, net of fees and index replication costs. ETF performance includes reinvested dividends. Index performance is calculated on a total return basis. Volatility is calculated since launch of the share class.

This document is intended for information purposes only and does not create any legally binding obligations on the part of DWS Group GmbH & Co. KGaA and/or its affiliates (DWS)

This document has been prepared without consideration of the investment needs, objectives or financial circumstances of any investor. Without limitation, this document does not constitute an offer, an invitation to offer or a recommendation to enter into any transaction.

Before making an investment decision, investors need to consider, with or without the assistance of an investment adviser, whether the investments and strategies described or provided by DWS are appropriate in light of their particular investment needs, objectives and financial circumstances.

Information in this document has been obtained or derived from sources believed to be reliable and current. However, accuracy or completeness of the sources cannot be guaranteed.

Information in this document has been obtained or derived from sources believed to be reliable and current. However, accuracy or completeness of the sources cannot be guaranteed. This document is not directed to, or intended for distribution to or use by, any person or entity who is a citizen or resident of or located in any locality, state, country or other jurisdiction, including the United States, where such distribution, publication, availability or use would be contrary to law or regulation or which would subject DWS to any registration or licensing requirement within such jurisdiction. Persons into whose possession this document may come are required to inform themselves of, and to observe, such restrictions. Xtrackers (IE) plc is an undertaking for collective investment in transferable securities (UCITS) in accordance with the applicable laws and regulations and set up as open-ended investment company with variable capital and segregated liability amongst its respective compartments. Investors must buy and must usually sell shares in Xtrackers UCITS ETFs on a secondary market with the assistance of an intermediary (e.g. a stockbroker) and may incur fees for doing so. In addition, investors may pay more than the current net asset value when buying shares and may receive less than the current net asset value when selling them. Before making any investment decision, investors should refer to the Risk Factors in the Prospectus and Key Investor Information Document.

Tax treatment of the Xtrackers UCITS ETFs depends on the individual circumstances of each investor.

Xtrackers (IE) plc is incorporated in Ireland with registered number 393802 and has its registered office at 78 Sir John Rogerson's Quay, Dublin 2, Ireland. DWS Investment S.A. acts as the management company of Xtrackers (IE) plc. The investment Company may decide to terminate the arrangements made for the marketing of this fund Any investment decision in relation to a fund should be based solely on the latest version of the prospectus, the audite

© DWS Investments UK Limited, 2024. Authorised and regulated by the Financial Conduct Authority

Index Disclaimer

The funds or securities referred to herein are not sponsored, endorsed, or promoted by MSCI, and MSCI bears no liability with respect to any such funds or securities or any index on which such funds or securities are based. The Prospectus of Xtrackers MSCI World UCITS ETF contains a more detailed description of the limited relationship MSCI has with Xtrackers and any related