

This factsheet is as at 28 March 2024 unless otherwise specified.

Xtrackers MSCI World Utilities UCITS ETF 1C

a sub fund of Xtrackers (IE) Plc

- Direct investment in Global Equities
- Provides diversified Provides diversified exposure to global developed market equities that are constituent members of the MSCI World Index and part of the
- Sector Specific Exposure

Reference Index key features

The MSCI World Utilities TRN Index aims to reflect the performance of the following market

- Large and mid-cap companies from global developed markets part of the Utilities sector as classified by GICS
- Weighted by free-float adjusted market capitalisation
- Reviewed on a quarterly basis

Additional information on the index, selection and weighting methodology is available at www.msci.com

f merged sub-fund: 22
s (Ireland) Limited

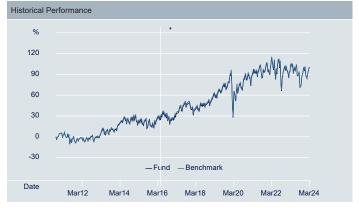
Key Risks

- -The value of your investment may go down as well as up and past performance does not predict future returns. Investor capital may be at risk up to a total loss.
- The Fund is exposed to the currency markets which may be highly volatile. Large price swings can occur in such markets within very short periods and may result in your investment suffering a loss.
- The value of an investment in shares will depend on a number of factors including, but not limited to, market and economic conditions, sector, geographical region and political events.
- The Fund has a focus on a single or narrow range of industry, sector or types of companies and performance may not reflect a rise in broader markets.

Listing and trading information			
Exchange	Bloomberg Ticker	Reuters RIC	Trading Currency
London Stock Exchange	XDWU LN	XDWU.L	USD
SIX Swiss Exchange	XDWU SW	XDWU.S	CHF
Xetra	XDWU GY	XDWU.DE	EUR
London Stock Exchange	XWUS LN	XWUS.L	GBP
Italian Stock Exchange	XDWU IM	XDWU.MI	EUR

Cumulative performance figures							
	1 Month	3 Months	6 Months	1 Year	3 Years	Annualised Volatility	
Share Class	5.77%	1.29%	12.00%	1.29%	6.57%	16.08%	
Index	5.74%	1.21%	11.87%	0.98%	5.79%	15.86%	
Tracking Difference	0.03%	0.09%	0.13%	0.31%	0.78%	-	
Tracking Error	0.07%	0.09%	0.07%	0.08%	0.09%	-	

Calendar year performance figures						
	2019	2020	2021	2022	2023	YTD
Share Class	23.20%	4.88%	10.07%	-4.46%	0.57%	1.29%
Index	23.02%	4.76%	9.84%	-4.66%	0.28%	1.21%
Tracking Difference	0.17%	0.12%	0.23%	0.20%	0.30%	0.09%
Tracking Error	0.10%	0.05%	0.07%	0.10%	0.08%	0.09%



Source: DWS, Index Provider

*Restructuring event(s): On 09 May 2016 db x-trackers MSCI World Utilities Index UCITS ETF merged into db x-trackers MSCI World Utilities Index UCITS ETF (DR). Fund performance prior to 09 May 2016 relates to db x-trackers MSCI World Utilities Index UCITS ETF. Tracking Error and Tracking Difference calculations are reset on the merger date.

Rolling performance figures											
	3/14 - 3/15	3/15 - 3/16	3/16 - 3/17	3/17 - 3/18	3/18 - 3/19	3/19 - 3/20	3/20 - 3/21	3/21 - 3/22	3/22 - 3/23	3/23 - 3/24	Since launch
Share Class	0.53%	6.67%	3.90%	5.11%	14.29%	-3.91%	22.33%	11.02%	-5.22%	1.29%	5.33%
Index	-	-	3.95%	4.92%	14.10%	-4.03%	22.13%	10.78%	-5.43%	0.98%	-
Tracking Difference	-	-	-	0.19%	0.19%	0.12%	0.20%	0.24%	0.21%	0.31%	-
Tracking Error	-	-	-	0.06%	0.06%	0.10%	0.06%	0.10%	0.07%	0.08%	-

Past performance does not predict future returns.

Please see additional information / glossary.
Based on annual revenue from securities lending divided by average fund AuM over the past year or since the fund started securities lending (if less than one year ago)



This factsheet is as at 28 March 2024 unless otherwise specified.

Top 10 ETF constituents		
Issuer	ISIN	Weight
NEXTERA ENERGY ORD	US65339F1012	8.32%
SOUTHERN	US8425871071	4.96%
IBERDROLA SA	ES0144580Y14	4.83%
DUKE ENERGY CORP	US26441C2044	4.73%
CONSTELLATION ENERGY CORP ORD	US21037T1097	3.74%
ENEL GLOBAL TRADING ORD	IT0003128367	3.41%
NATIONAL GRID ORD	GB00BDR05C01	3.18%
AMERICAN ELECTRIC POWER ORD	US0255371017	2.87%
SEMPRA	US8168511090	2.87%
DOMINION ENERGY ORD	US25746U1097	2.61%

ETF Fundamentals	
ETF PE Ratio (Forward)	15.34
ETF PE Ratio (Trailing)	16.27
Number of Securities in the Fund	97

Source: DWS, 28 March 2024

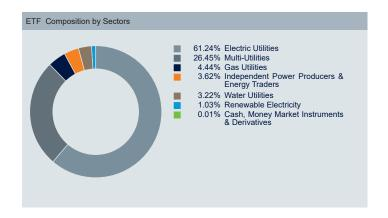
Index information	
Index Name	MSCI World Utilities TRN Index
Index Provider	MSCI INC.
Bloomberg Symbol	NDWUUTI
Index Type	Total Return Net
Index Base Currency	USD
Number of Index constituents	76
Index Rebalance Frequency	Quarterly

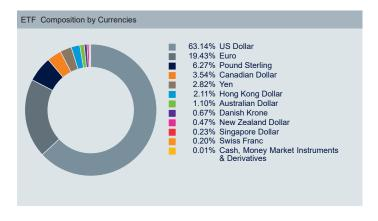
Source: Index Provider

MSCI World Utilities UCITS ETF

Source: DWS Figures may not always add up to 100.00% due to rounding







Further information on Xtrackers

DWS CH AG **Xtrackers** Prime Tower - Hardstrasse 201 CH-8021 Zürich

Hotline: +41 (44) 227 3747 Webseite: www.etf.dws.com/en-ch/ E-Mail: Xtrackers.Switzerland@dws.com

Additional Information

A Glossary of Terms is available at Xtrackers.com.

ETF performance is shown on NAV basis, net of fees and index replication costs. Index performance is calculated on a total return basis. Volatility is calculated since launch of the share class.

Disclaimer

Disclaimer

The information included in this document is intended to be advertising of the aforementioned financial services / financial products, according to Art. 68 of the Financial Services Act (FinSA). This document has been prepared without consideration of the investment needs, objectives or financial circumstances of any investors. Before making an investment decision, investors need to consider, with or without the assistance of an investment adviser, whether the investments and strategies described or provided by DWS are appropriate in light of their particular investment needs, objectives and financial circumstances. Information in this document has been obtained or derived from sources believed to be reliable and current. However, accuracy or completeness of the sources cannot be guaranteed. DWS does not give tax or legal advice. Investors should seek advice from their own tax experts and lawyers, when considering investments and strategies suggested by DWS. Investments with 50 are not guaranteed. DWS are not guaranteed. Unless notified to the contrary in a particular case, investment instruments are not insured by the Federal Deposit Insurance Corporation ("FDIC") or any other governmental entity, and are not guaranteed by obligations of DWS or its affiliates.

Investments are subject to various risks, including market fluctuations, regulatory change, counterparty risk, possible delays in repayment and loss of income and principal invested. The value of investments are possible oven over short periods of time. This document is not directed to, or intended for distribution to or use by, any person or entity who is a citizen or resident of or located in any locality, state, country or other jurisdiction, including the United States, where such distribution, publication, availability or use would be contrary to law or regulation or which would subject DWS to any registration or licensing requirement within such jurisdiction not currently met within such jurisdiction. Persons into whose possession this

Any investment decision in relation to a fund should be based solely on the latest version of the prospectus, the audited annual and, if more recent, un-audited semi-annual reports and the Key Information Document (KID Any investment decision in relation to a fund should be abset solerly on the latest version of the prospectus, in the adulted annual and, in Indicated we demind in a finite recent, in relation to a fund should be a considered from the registered office of the Swiss Representative at DWS CH AG, Hardstrasses 201, CH-8005 Zurich or on https://ett.dws.com/en-ch/ in English and https://ett.dws.com/de-ch/ in German. In respect of the united office of the Polace of performance is the registered office of the Representative or at the registered office of the Representative at DWS CH AG, Hardstrasses 201, CH-8005 Zurich or on https://ett.dws.com/en-ch/ in English and https://ett.dws.com/de-ch/ in German. In respect of the united office of the Representative of the place of performance is the registered office of the Representative or at the re

Index Disclaimer

The funds or securities referred to herein are not sponsored, endorsed, or promoted by MSCI, and MSCI bears no liability with respect to any such funds or securities or any index on which such funds or securities are based. The Prospectus of Xtrackers MSCI World Utilities UCITS ETF contains a more detailed description of the limited relationship MSCI has with Xtrackers and any related funds.