

This factsheet is as at 28 March 2024 unless otherwise specified.

Xtrackers MSCI EMU ESG UCITS ETF 1C

a sub fund of Xtrackers (IE) Plc

At a Glance

- Direct investment in EMU Equities
- Provides diversified exposure to large and mid-cap Equities that exhibit higher ESG characteristics, and lower carbon exposure compared to their peers
- ESG Methodology

Fund information	
ISIN	IE00BNC1G699
Share class currency	EUR
Fund Currency	EUR
Fund launch date	21 January 2021
Domicile	Ireland
Portfolio Methodology	Direct Replication
Sub-Portfolio Manager	DWS Investments UK Ltd
Investment Manager	DWS Investment GmbH
Custodian	State Street Custodial Services (Ireland) Limited
All-in fee ¹	0.20% p.a.
Income treatment	Capitalising
NAV per Share	EUR 71.65
Total Fund Assets	EUR 62.75 Million
Total Shares Outstanding	875,750.00
Reporting Fund	Yes
1 Please see additional information / Class	non.

¹ Please see additional information / Glossary.

Reference Index key features

The MSCI EMU Low Carbon SRI Leaders Index aims to reflect the performance of the following market:

- Large and mid-cap companies in the European Economic and Monetary Union (EMU) with high ESG characteristics and low carbon exposure, relative to their peers
- Weighted by free-float adjusted market capitalisation
- Reviewed on a quarterly basis

Additional information on the index, selection and weighting methodology is available at www.msci.com

Key Risks

- —The value of your investment may go down as well as up and past performance does not predict future returns. Investor capital may be at risk up to a total loss.
- —The value of an investment in shares will depend on a number of factors including, but not limited to, market and economic conditions, sector, geographical region and political events.
- —The Fund is exposed to market movements in a single country or region which may be adversely affected by political or economic developments, government action or natural events that do not affect a fund investing in broader markets.
- —The Fund follows a rules-based strategy which will deviate from the overall market or parent index. Your investment is likely to be less diversified and there is no guarantee that the index's 'rules-based' strategy will be achieved.

Listing and trading information					
Exchange	Bloomberg Ticker	Reuters RIC	Trading Currency		
Xetra	XZEZ GY	XZEZ.DE	EUR		
London Stock Exchange	XZEZ LN	XZEZ.L	GBP		
SIX Swiss Exchange	XZEZ SW	XZEZ.S	CHF		
Italian Stock Exchange	XZEZ IM	XZEZ.MI	EUR		

Cumulative performance figures						
	1 Month	3 Months	6 Months	1 Year	3 Years	Annualised Volatility
Share Class	3.56%	8.61%	17.65%	14.99%	23.61%	17.64%
Index	3.57%	8.65%	17.70%	14.67%	22.41%	17.40%
Tracking Difference	-0.01%	-0.04%	-0.06%	0.32%	1.19%	-
Tracking Error	0.02%	0.02%	0.03%	0.13%	0.19%	-

Calendar year performance figures				
	2022	2023	YTD	
Share Class	-15.77%	18.49%	8.61%	
Index	-16.02%	18.15%	8.65%	
Tracking Difference	0.25%	0.34%	-0.04%	
Tracking Error	0.15%	0.13%	0.02%	

Historical F	erformance						
%							
27							A STATE OF THE STA
18		M_{M}	W		m. an	Ms. J	√v .
9	MA MA	r v	"\ _M .	M	/°V'''	' **\\	
0	N"		VM.	M, ∫``			
-9			' ' γγ	, "M.			
-18							
			—Fund	— Benchm	nark		
Date	Mar21	Sep21	Mar22	Sep22	Mar23	Sep23	Mar24

Source: DWS, Index Provider

Rolling performance figures					
		3/21 - 3/22	3/22 - 3/23	3/23 - 3/24	Since launch
Share Class		0.59%	6.86%	14.99%	9.10%
Index		0.19%	6.55%	14.67%	8.77%
Tracking Difference		0.39%	0.32%	0.32%	0.40%
Tracking Error		0.25%	0.15%	0.13%	0.18%

Past performance does not predict future returns.



This factsheet is as at 28 March 2024 unless otherwise specified.

Top 10 ETF constituents		
Issuer	ISIN	Weight
ASML HOLDING ORD	NL0010273215	11.77%
SCHNEIDER ELECTRIC SE	FR0000121972	6.07%
L OREAL S.A.	FR0000120321	5.61%
HERMES INTL ORD	FR0000052292	3.99%
BNP PARIBAS SA	FR0000131104	3.62%
AXA ORD	FR0000120628	3.36%
MUNICH RE ORD	DE0008430026	3.28%
INDUSTRIA DISENO TEXTIL ORD	ES0148396007	2.71%
ING GROEP ORD	NL0011821202	2.69%
PROSUS NV ORD	NL0013654783	2.26%

ETF Fundamentals	
ETF PE Ratio (Forward)	14.32
ETF PE Ratio (Trailing)	15.53
Number of Securities in the Fund	97

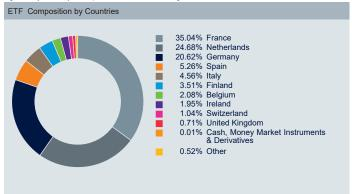
Source: DWS

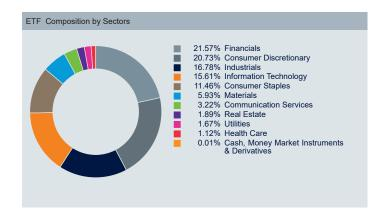
Index information	
Index Name	MSCI EMU Low Carbon SRI Leaders Index
Index Provider	MSCI INC.
Bloomberg Symbol	NE733438
Index Type	Total Return Net
Index Base Currency	EUR
Index Rebalance Frequency	Quarterly

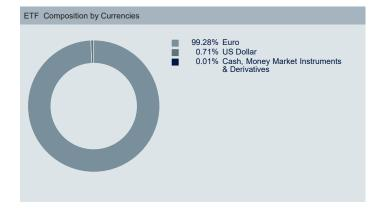
Source: Index Provider

MSCI EMU ESG UCITS ETF

Source: DWS Figures may not always add up to 100.00% due to rounding







Further information on Xtrackers

DWS Investments UK Limited 21 Moorfields London EC2Y 9DB United Kingdom

Hotline: +44 (0)20 7547 1747 Website: www.Xtrackers.com E-Mail: Xtrackers@dws.com

Additional Information

A Glossary of Terms is available at Xtrackers.com.

ETF performance is shown on NAV basis, net of fees and index replication costs. Index performance is calculated on a total return basis. Volatility is calculated since launch of the share class.

This document is intended for information purposes only and does not create any legally binding obligations on the part of DWS Group GmbH & Co. KGaA and/or its affiliates (DWS)

This document has been prepared without consideration of the investment needs, objectives or financial circumstances of any investor. Without limitation, this document does not constitute an offer, an invitation to offer or a recommendation to enter into any transaction.

Before making an investment decision, investors need to consider, with or without the assistance of an investment adviser, whether the investments and strategies described or provided by DWS are appropriate in light of their particular investment needs, objectives and financial circumstances.

Information in this document has been obtained or derived from sources believed to be reliable and current. However, accuracy or completeness of the sources cannot be guaranteed.

Information in this document has been obtained or derived from sources believed to be reliable and current. However, accuracy or completeness of the sources cannot be guaranteed. This document is not directed to, or intended for distribution to or use by, any person or entity who is a citizen or resident of or located in any locality, state, country or other jurisdiction, including the United States, where such distribution, publication, availability or use would be contrary to law or regulation or which would subject DWS to any registration or licensing requirement within such jurisdiction. Persons into whose possession this document may come are required to inform themselves of, and to observe, such restrictions. Xtrackers (IE) plc is an undertaking for collective investment in transferable securities (UCITS) in accordance with the applicable laws and regulations and set up as open-ended investment company with variable capital and segregated liability amongst its respective compartments. Investors must buy and must usually sell shares in Xtrackers UCITS ETFs on a secondary market with the assistance of an intermediary (e.g. a stockbroker) and may incur fees for doing so. In addition, investors may pay more than the current net asset value when buying shares and may receive less than the current net asset value when selling them. Before making any investment decision, investors should refer to the Risk Factors in the Prospectus and Key Investor Information Document.

Tax treatment of the Xtrackers UCITS ETFs depends on the individual circumstances of each investor.

Xtrackers (IE) plc is incorporated in Ireland with registered number 393802 and has its registered office at 78 Sir John Rogerson's Quay, Dublin 2, Ireland. DWS Investment S.A. acts as the management company of Xtrackers (IE) plc. The investment Company may decide to terminate the arrangements made for the marketing of this fund Any investment decision in relation to a fund should be based solely on the latest version of the prospectus, the audite

© DWS Investments UK Limited, 2024. Authorised and regulated by the Financial Conduct Authority

Index Disclaimer

The funds or securities referred to herein are not sponsored, endorsed, or promoted by MSCI, and MSCI bears no liability with respect to any such funds or securities or any index on which such funds or securities are based. The Prospectus of Xtrackers MSCI EMU ESG UCITS ETF contains a more detailed description of the limited relationship MSCI has with Xtrackers and any related