N/S

This factsheet is as at 28 March 2024 unless otherwise specified.

Xtrackers II Eurozone Government Bond 1-3 UCITS ETF 1C a sub fund of Xtrackers II

At a Glance

F

- Direct investment in Eurozone government bonds
- Investment grade bonds only
- Bonds with maturities between 1 and 3 years
- Reinvesting and distributing share class available

Reference Index key features

The Markit iBoxx EUR Eurozone (DE ES FR IT NL) 1-3 Index aims to reflect the performance of the following market:

- EUR-denominated bonds issued by governments of the Eurozone
- Bonds with maturities between 1 and 3 years
- Investment grade bonds only

- Minimum amount outstanding of EUR 1 billion per bond Additional information on the Index and the general methodology behind the Markit iBoxx indices can be found on Markit iBoxx website (www.markit.com).

Fund information					
ISIN	LU0290356871				
Share class currency	EUR				
Fund Currency	EUR				
Fund launch date	25 May 2007				
Share class launch date	25 May 2007				
Domicile	Luxembourg				
Portfolio Methodology	Direct Replication				
Sub-Portfolio Manager	DWS Investments UK Ltd				
Investment Manager	DWS Investment GmbH				
Custodian	State Street Bank International GmbH, Luxembourg Branch				
All-in fee1	0.15% p.a.				
Income treatment	Capitalising				
NAV per Share	EUR 164.64				
Total Fund Assets	EUR 1.10 Billion				
Total Shares Outstanding	5.07 Million				
Annual security lending return ²	0.0436%				
* ETF invests in all or in a representative sample of securities of the underlying index. Please see additional information / glossany. * Based on annual revenue from securities lending divided by average fund AuM over the past year or since the fund started securities lending (if less than one year ang)					

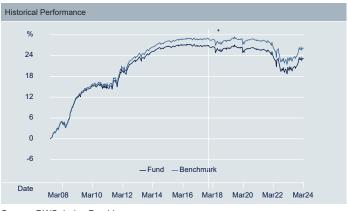
Listing and trading information						
Exchange	Bloomberg Ticker	Reuters RIC	Trading Currency			
Xetra	DBXP GY	X13E.DE	EUR			
BX Berne eXchange	X13E BW	X13E.BN	CHF			
Italian Stock Exchange	X13E IM	X13E.MI	EUR			

Cumulative performance figures						
	1 Month	3 Months	6 Months	1 Year	3 Years	Annualised Volatility
Share Class	0.35%	-0.11%	2.21%	2.52%	-2.10%	1.35%
Index	0.36%	-0.08%	2.26%	2.63%	-1.77%	1.33%
Tracking Difference	-0.01%	-0.03%	-0.05%	-0.11%	-0.33%	-
Tracking Error	0.01%	0.01%	0.01%	0.02%	0.01%	-

Calendar Year Performance Figures as of 28 March 2024						
	2019	2020	2021	2022	2023	YTD
Share Class	0.15%	-0.09%	-0.84%	-4.69%	3.43%	-0.11%
Index	0.30%	0.04%	-0.72%	-4.58%	3.53%	-0.08%
Tracking Difference	-0.14%	-0.14%	-0.13%	-0.12%	-0.10%	-0.03%
Tracking Error	0.01%	0.01%	0.01%	0.01%	0.02%	0.01%

Key Risks

- —The value of your investment may go down as well as up and past performance does not predict future returns. Investor capital may be at risk up to a total loss.
- The Fund may have exposure to a small number of investments or have exposure to a few countries, industries, sectors of the economy or issuers. This can make the share price of the Fund fluctuate significantly.
- The Fund is exposed to market movements in a single country or region which may be adversely affected by political or economic developments, government action or natural events that do not affect a fund investing in broader markets.
- Bonds are exposed to credit risk and interest rate risk. There is a risk that the bond issuer may be unable to pay interest or repay the bond principal, resulting in your investment suffering a loss. If interest rates rise, typically the value of the bond will fall, which could also affect the value of your investment.



Source: DWS Index Provider

*Restructuring event(s): 30 November 2017 to date Index: Markit iBoxx EUR Eurozone (DE ES FR IT NL) 1-3 Index | Performance shown: ETF NAV (EUR) vs index (EUR).

25 May 2007 to 30 November 2017 Index: iBoxx® Euro Sovereigns Eurozone 1-3 TR Index | Performance shown: ETF NAV (EUR) vs index (EUR).

Index performance, Tracking Error and Tracking Difference calculations were reset on 30 November 2017.

Rolling performance figures											
	3/14 - 3/15	3/15 - 3/16	3/16 - 3/17	3/17 - 3/18	3/18 - 3/19	3/19 - 3/20	3/20 - 3/21	3/21 - 3/22	3/22 - 3/23	3/23 - 3/24	Since Iaunch
Share Class	1.21%	0.26%	-0.26%	-0.09%	-0.32%	-0.33%	0.05%	-1.53%	-3.03%	2.52%	1.25%
Index	-	-	-	-	-0.19%	-0.19%	0.18%	-1.40%	-2.92%	2.63%	-
Tracking Difference	-	-	-	-	-0.13%	-0.14%	-0.13%	-0.13%	-0.10%	-0.11%	-
Tracking Error	-	-	-	-	0.02%	0.01%	0.01%	0.01%	0.01%	0.02%	-

Past performance does not predict future returns.

THINK ETF. THINK X.

NWS Xtrackers

This factsheet is as at 28 March 2024 unless otherwise specified.

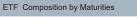
Top 10 ETF constituents					
Security	ISIN	Weight			
BBG01F73XCB6 FRANCE (REPUBLIC OF) 26 2.5 9/26	FR001400FYQ4	7.19%			
FRANCE REPUBLIC OF (GOVERNMENT) 0.000% 2025-03-25	FR0013415627	6.92%			
FRANCE (REPUBLIC OF) 26 0.0 2/26	FR0013508470	6.56%			
BBG0104M5X34 FRANCE (REPUBLIC OF) 2/27	FR0014003513	5.82%			
OBL 0 04/10/26	DE0001141836	4.03%			
GERMANY (FEDERAL REPUBLIC OF) 10/25	DE0001141828	4.00%			
SPAIN (KINGDOM OF)/31.05.26	ES0000012L29	3.57%			
OBL 0 10/09/26	DE0001141844	3.42%			
GERMANY (FEDERAL REPUBLIC) 25 0.0 4/25	DE0001141810	3.38%			
BBG0131R7B72 SPGB 0 01/31/27 1/27	ES0000012J15	3.19%			
ETF Fundamentals					

ETF Yield To Maturity	3.03%
ETF Yield To Worst	3.03%
ETF Effective Duration	1.95
ETF Modified Duration	1.93
Number of Securities in the Fund	34
Source: DWS, 28 March 2024	

Eurozone Government Bond 1-3 UCITS ETF Source: DWS; Moody's Figures may not always add up to 100.00% due to rounding

ETF Composition by Countries

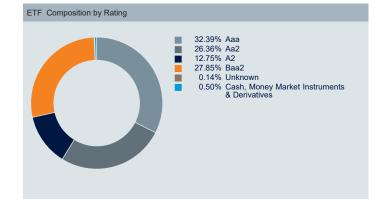






Index information	
Index Name	Markit iBoxx EUR Eurozone (DE ES FR IT NL) 1-3 Index
Index Provider	Markit Indices Limited
Bloomberg Symbol	IBXXEUZ1
Index Type	Total Return Gross
Index Base Currency	EUR
Index Rebalance Frequency	Monthly
Source: Index Provider	

Additional share classes available						
Share Class	ISIN	Income	AuM			
1D	LU0614173549	Distribution	EUR 264.95 mn			



Further information on Xtrackers

DWS CH AG Xtrackers Prime Tower - Hardstrasse 201 CH-8021 Zürich

Webseite: www.etf.dws.com/en-ch/ E-Mail: Xtrackers.Switzerland@dws.com

Hotline: +41 (44) 227 3747

Additional Information

A Glossary of Terms is available at Xtrackers.com.

ETF performance is shown on NAV basis, net of fees and index replication costs. Index performance is calculated on a total return basis. On restructuring event dates, index values are re-based to match the index level of the previous index. Volatility is calculated since launch of the share class.

Disclaimer

Disclaimer
The information included in this document is intended to be advertising of the aforementioned financial services / financial products, according to Art. 68 of the Financial Services Act (FinSA). This document has been prepared without
consideration of the investment needs, objectives or financial circumstances of any investor. Before making an investment decision, investors need to consider, with or without the assistance of an investment adviser, whether the
investments and strategies described or provided by DWS are appropriate in light of their particular investment needs, objectives and financial circumstances. Information in this document has been obtained or derived from sources
believed to be reliable and current. However, accuracy or completeness of the sources cannot be guaranteed.
UNS does not give tax or legal advice. Investors should seek advice from their own tax experts and lawyers, when considering investments and strategies suggested by DWS. Investments with DWS are not guaranteed, unless specified.
UNS does not give tax or legal advice. Investores the mouth unvestment and their own tax experts and lawyers, when considering investments and strategies suggested by DWS. Investments with DWS are not guaranteed without or wisest ment may not recover the amount originally invested at any point in time. Federal Depositi Insurance Corporation ("FDIC") or any other governmental entity, and are not guaranteed by obligations of DWS wis its
affiliates. Investments are subject to various risks, including market fluctuations, regulatory change, counterparty risk, possible delays in repayment and loss of income and principal invested. The value of investments can fall as well as
rise and you recover the amount originally invested at any point in time. Furthermore, substantial fluctuations of the value of the investment and volue of the investment and volue of the investment and volue of the investment and use of investment and use of investment and use of investment and use of investment and use of

The present information may not be reproduced or circulated without our written authorisation. Xtracker's II is an undertaking for collective investment in transferable securities (UCITs) in accordance with the applicable laws and regulations and set up as open-ended investment company with variable capital and segregated liability amongst its respective compartments. Investors must buy and must usually sell shares in Xtrackers UCITS ETFs on a secondary market with the assistance of an intermediary (e.g. a stockbroker) and may incur fees for doing so. In addition, investors may pay more than the current net asset value when buying shares and may receive less than the current net asset value when selling them. Before making any investment decision, investors should refer to the Risk Factors in the Prospectus and Key Information Document. Tax treatment of the Xtrackers UCITS ETFs depends on the individual circumstances of each investor. Xtrackers II is incorporated in the Grand Duchy of Luxembourg, is registered with the Luxembourg trade and Companies' Register under number B-142.4284 and has its registered office at 49, avenue J.F. Kennedy, L-1855 Luxembourg, DWS Investment Scheme ("CIS") mentioned above has been authorised by the Swiss Financial Market Supervisory Authority (FINMA) for offering to non-qualified investors in Switzerland, pursuant to the Swiss Federal Act on Collective Investment Scheme ("CIS") mentioned above has been authorised by the Swiss Financial Market Supervisory Authority (FINMA) for offering to non-qualified investors in Switzerland, pursuant to the Swiss Federal Act on Collective Investment Schemes of June 23, 2006 ("CISA") The Swiss Representative for this CIS is DWS CH AG, Hardstrasse 201, CH-8005 Zurich. The Swiss Reginal previous of the proceedure, the available and and equal and and if more accent, was available and served schedure and the Key Information Decumeent (KID) or a state and the Key Information Decumeent (KID) or a state and the Key Information Decumeent (KID) or a stat

CH-1201 Geneva. Any investment decision in relation to a fund should be based solely on the latest version of the prospectus, the audited annual and, if more recent, un-audited semi-annual reports and the Key Information Document (KID or Basisinformationsblatt ("BIB")), all of which are available in English upon request to DWS Investment S.A., 2, Boulevard Konrad Adenauer, L-1115 Luxembourg or on www.Xtrackers.com. Investors can also request these documents from the registered office of the Swiss Representative at DWS CH AG, Hardstrasse 201, CH-8005 Zurich or on https://etf.dws.com/en-ch/ in English and https://etf.dws.com/de-ch/ in German. In respect of the units offered in Switzerland, the place of performance is the registered office of the Representative. The place of jurisdiction shall be at the registered office of the Representative or a then registered office or domicile of the Investor. A summary of investor rights is available at www.etf.dws.com under "About Us – How to Complain?". **Past performance is on guarantee of future results; nothing contained herein shall constitute any representation or warranty as to future performance.** © DWS CH AG. 2024. Authorised and regulated by the Swiss Financial Market Supervisory Authority.

Index Disclaimer

The Index and the trademarks therein are the intellectual property of Markit Indices Limited and/or its licensors ("Markit"), used under license from Markit. The Fund is not sponsored, endorsed, sold or promoted by Markit. Markit has no liability with respect thereto, and makes no express or implied warranties or representations with respect to the accuracy, fitness for a particular purpose or results obtained by using the Index. The full disclaimer can be found in the Fund prospectus.

THINK ETF. THINK X.