

This factsheet is as at 28 March 2024 unless otherwise specified.

Xtrackers II Eurozone Government Bond 3-5 UCITS ETF 1C

a sub fund of Xtrackers II

At a Glance

- Direct investment in Eurozone government bonds
- Investment grade bonds only
- Bonds with maturities between 3 and 5 years
- Reinvesting and distributing share class available

Fund information	
ISIN	LU0290356954
Share class currency	EUR
Fund Currency	EUR
Fund launch date	25 May 2007
Share class launch date	25 May 2007
Domicile	Luxembourg
Portfolio Methodology	Direct Replication
Sub-Portfolio Manager	DWS Investments UK Ltd
Investment Manager	DWS Investment GmbH
Custodian	State Street Bank International GmbH, Luxembourg Branch
All-in fee ¹	0.15% p.a.
Income treatment	Capitalising
NAV per Share	EUR 195.55
Total Fund Assets	EUR 357.36 Million
Total Shares Outstanding	1.72 Million
Annual security lending return ²	0.0432%

ETF invests in all or in a representative sample of securities of the underlying index.

Reference Index key features

The Markit iBoxx EUR Eurozone (DE ES FR IT NL) 3-5 Index aims to reflect the performance of the following market:

- EUR-denominated bonds issued by governments of the Eurozone
- Bonds with maturities between 3 and 5 years
- Investment grade bonds only
- Minimum amount outstanding of EUR 1 billion per bond

Additional information on the Index and the general methodology behind the Markit iBoxx indices can be found on Markit iBoxx website (www.markit.com).

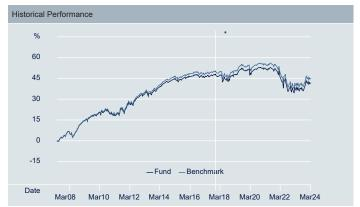
Key Risks

- —The value of your investment may go down as well as up and past performance does not predict future returns. Investor capital may be at risk up to a total loss.
- —The Fund is exposed to market movements in a single country or region which may be adversely affected by political or economic developments, government action or natural events that do not affect a fund investing in broader markets.
- Bonds are exposed to credit risk and interest rate risk. There is a risk that the bond issuer may be unable to pay interest or repay the bond principal, resulting in your investment suffering a loss. If interest rates rise, typically the value of the bond will fall, which could also affect the value of your investment.

Listing and trading information						
Exchange	Bloomberg Ticker	Reuters RIC	Trading Currency			
Xetra	X35E GY	X35E.DE	EUR			
BX Berne eXchange	X35E BW	X35E.BN	CHF			
Italian Stock Exchange	X35E IM	X35E.MI	EUR			

Cumulative performance figures								
	1 Month	3 Months	6 Months	1 Year	3 Years	Annualised Volatility		
Share Class	0.64%	-0.71%	3.73%	3.21%	-6.77%	2.92%		
Index	0.65%	-0.69%	3.77%	3.28%	-6.50%	2.85%		
Tracking Difference	-0.01%	-0.03%	-0.04%	-0.07%	-0.27%	-		
Tracking Error	0.02%	0.02%	0.02%	0.02%	0.02%	-		

Calendar Year Performance Figures as of 28 March 2024								
	2019	2020	2021	2022	2023	YTD		
Share Class	2.61%	1.53%	-1.38%	-10.22%	5.65%	-0.71%		
Index	2.75%	1.66%	-1.24%	-10.12%	5.70%	-0.69%		
Tracking Difference	-0.14%	-0.13%	-0.14%	-0.10%	-0.05%	-0.03%		
Tracking Error	0.01%	0.01%	0.01%	0.02%	0.01%	0.02%		



Source: DWS. Index Provider

*Restructuring event(s): 30 November 2017 to date Index: Markit iBoxx EUR Eurozone (DE ES FR IT NL) 3-5 Index | Performance shown: ETF NAV (EUR) vs index (EUR).

25 May 2007 to 30 November 2017 Index: iBoxx® Euro Sovereigns Eurozone 3-5 TR Index | Performance shown: ETF NAV (EUR) vs index (EUR).

Index performance, Tracking Error and Tracking Difference calculations were reset on 30 November 2017.

Rolling performance figures											
	3/14 - 3/15	3/15 - 3/16	3/16 - 3/17	3/17 - 3/18	3/18 - 3/19	3/19 - 3/20	3/20 - 3/21	3/21 - 3/22	3/22 - 3/23	3/23 - 3/24	Since launch
Share Class	4.15%	1.30%	-0.18%	0.96%	0.19%	1.34%	1.57%	-3.87%	-6.03%	3.21%	2.10%
Index	-	-	-	-	0.31%	1.46%	1.70%	-3.73%	-5.95%	3.28%	-
Tracking Difference	-	-	-	-	-0.11%	-0.12%	-0.13%	-0.13%	-0.08%	-0.07%	-
Tracking Error	-	-	-	-	0.03%	0.01%	0.01%	0.01%	0.02%	0.02%	-

Past performance does not predict future returns.

Please see additional information / glossary.
Based on annual revenue from securities lending divided by average fund AuM over the past year or since the fund started securities lending (if less that



This factsheet is as at 28 March 2024 unless otherwise specified.

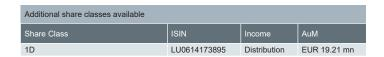
Top 10 ETF constituents					
Security	ISIN	Weight			
BBG017G2FBM6 FRANCE (REPUBLIC OF) 28 0.75 2/28	FR001400AIN5	9.82%			
BBG01G8H6LG7 FRANCE (REPUBLIC OF) 29 2.75 2/29	FR001400HI98	9.02%			
BBG01GXHQXB6 GERMANY (FEDERAL REPUBLIC) 28 2.4 10/28	DE000BU25018	6.25%			
BBG018BXGXL3 GERMANY (FEDERAL REPUBLIC) 27 1.3 10/27	DE0001141869	6.10%			
BBG00ZMXWB69 SPAIN (KINGDOM OF) 0% Jan 31 2028 1/28	ES0000012I08	5.45%			
BBG01C9502P9 GERMANY (FEDERAL REPUBLIC) 28 2.2 4/28	DE000BU25000	5.27%			
BBG0105TKLT9 Bundesrepublik Deutschland Bundesanleihe 11/28	DE0001102556	5.18%			
0.8% Spain 07/27	ES0000012G26	4.54%			
OBL 0 04/16/27	DE0001141851	4.33%			
BUNDESREPUB. DEUTSCHLAND BONDS REGS 11/27 0.00000 11/27	DE0001102523	4.27%			

ETF Fundamentals	
ETF Yield To Maturity	2.75%
ETF Yield To Worst	2.75%
ETF Effective Duration	3.85
ETF Modified Duration	3.81
Number of Securities in the Fund	24

Source: DWS, 28 March 2024

Index information	
Index Name	Markit iBoxx EUR Eurozone (DE ES FR IT NL) 3-5 Index
Index Provider	Markit Indices Limited
Bloomberg Symbol	IBXXEUZ3
Index Type	Total Return Gross
Index Base Currency	EUR
Index Rebalance Frequency	Monthly

Source: Index Provider



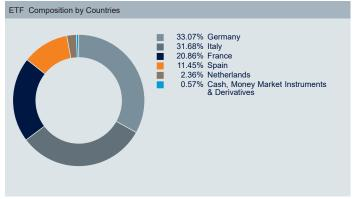
Further information on Xtrackers

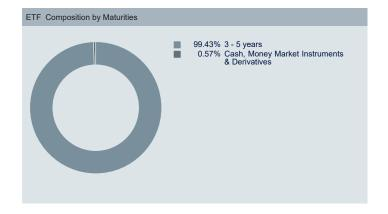
DWS CH AG **Xtrackers** Prime Tower - Hardstrasse 201 CH-8021 Zürich

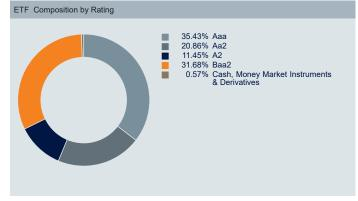
Hotline: +41 (44) 227 3747 Webseite: www.etf.dws.com/en-ch/ E-Mail: Xtrackers.Switzerland@dws.com

Eurozone Government Bond 3-5 UCITS ETF

Source: DWS; Moody's Figures may not always add up to 100.00% due to rounding







Additional Information

A Glossary of Terms is available at Xtrackers.com.

ETF performance is shown on NAV basis, net of fees and index replication costs. Index performance is calculated on a total return basis. On restructuring event dates, index values are re-based to match the index level of the previous index. Volatility is calculated since launch of the share class.

Disclaimer

The information included in this document is intended to be advertising of the aforementioned financial services / financial products, according to Art. 68 of the Financial Services Act (FinSA). This document has been prepared without consideration of the investment needs, objectives or financial circumstances of any investor. Before making an investment decision, investors need to consider, with or without the assistance of an investment adviser, whether the investments and strategies described or provided by DWS are appropriate in light of their particular investment needs, objectives and financial circumstances. Information in this document has been obtained or derived from sources believed to be reliable and current. However, accuracy or completeness of the sources cannot be guaranteed.

DWS does not give tax or legal advice. Investors should seek advice from their own tax experts and lawyers, when considering investments and strategies suggested by DWS. Investments with DWS are not guaranteed, unless specified to the contrary in a particular case, investment instruments are not insured by the Federal Deposit Insurance Corporation ("FDIC") or any other governmental entity, and are not guaranteed by obligations of DWS or its affiliates. Investments are subject to various risks, including market fluctuations, regulatory change, counterparty risk, possible delays in repayment and loss of income and principal invested. The value of investments can fall as well as rise and you may not recover the amount originally invested at any point in time. Furthermore, substantial fluctuations of the value of the investment are possible even over short periods of time.

This document is not directed to, or intended for distribution to or use by, any person or entity who is a citizen or resident of or located in any locality, state, country or other jurisdiction, including the United States, where such distribution, publication, availability or use would be contrary to law or regulation or which would subject DWS

Ine present information may not be reproduced or circulated without our written authorisation. Xtrackers it is an undertaking for collective investment in transferable securities (UCTLS) in accordance with the applicable laws and regulations and set up as open-ended investment company with variable capital and segregated liability and suggested liability and may incur fees for doing so. In addition, investors must buy and must usually sell shares in Xtrackers In Xtrackers UCTS ETFs on a secondary market with the assistance of an intermediary (e.g. a stockbroker) and may incur fees for doing so. In addition, investors may pay more than the current net asset value when buying shares and may receive less than the current net asset value when selling them. Before making any investment decision, investors should refer to the Risk Factors in the Prospectus and Key Information Document. Tax treatment of the Xtrackers UCTS ETFs depends on the individual circumstances each investor. Xtrackers II is incorporated in the Grand Duchy of Luxembourg. Trade and Companies' Register under number B-124.284 and has its registered office at 49, avenue J.F. Kennedy, L-1855 Luxembourg. DWS Investment S.A. acts as the management company of Xtrackers II. The Investment Company may decide to terminate the arrangements made for the marketing of this fund.

The foreign collective investment scheme ("CIS") mentioned above has been authorised by the Swiss Financial Market Supervisory Authority (FINMA) for offering to non-qualified investors in Switzerland, pursuant to the Swiss Representative for this CIS is DWS CH AG, Hardstrasse 201, CH-8005 Zurich. The Swiss Paying Agent is Deutsche Bank (Suisse) SA, Place des Bergues 3, CH-1201 Geneva.

CH-12/0 Geneva.

Any investment decision in relation to a fund should be based solely on the latest version of the prospectus, the audited annual and, if more recent, un-audited semi-annual reports and the Key Information Document (KID or Basisinformationsblatt ("BIB")), all of which are available in English upon request to DWS Investment S.A., 2, Boulevard Konrad Adenauer, L-1115 Luxembourg or on www.Ktrackers.com. Investors can also request these documents from the registered office of the Swiss Representative at DWS CH AG, Hardstrasse 201, CH-4802 Jurich or on https://etf.dws.com/en-ch/ in English and https://etf.dws.com/de-ch/ in German. In respect of the units offered in Switzerland, the place of performance is the registered office of the Representative. The place of jurisdiction shall be at the registered office of the Representative or at the registered office or domicile of the investor. A summary of investor rights is available at www.etf.dws.com under "About Us – How to Complain".

Past performance is no guarantee of future results; nothing contained herein shall constitute any representation or warranty as to future performance.

© DWS CH AG 2024. Authorised and regulated by the Swiss Financial Market Supervisory Authority.

Index Disclaimer

The Index and the trademarks therein are the intellectual property of Markit Indices Limited and/or its licensors ("Markit"), used under license from Markit. The Fund is not sponsored, endorsed, sold or promoted by Markit. Markit has no liability with respect thereto, and makes no express or implied warranties or representations with respect to the accuracy, fitness for a particular purpose or results obtained by using the Index. The full disclaimer can be found in the Fund prospectus.