

This factsheet is as at 28 March 2024 unless otherwise specified.

Xtrackers II Eurozone Government Bond 5-7 UCITS ETF 1C

At a Glance

- Direct investment in Eurozone government bonds
- Investment grade bonds only
- Bonds with maturities between 5 and 7 years

Reference Index key features

The Markit iBoxx EUR Eurozone (DE ES FR IT NL) 5-7 Index aims to reflect the performance of the following market:

- EUR-denominated bonds issued by governments of the Eurozone
- Bonds with maturities between 5 and 7 years
- Investment grade bonds only

- Minimum amount outstanding of EUR 1 billion per bond Additional information on the Index and the general methodology behind the Markit iBoxx indices can be found on Markit iBoxx website (www.markit.com).

Fund information	
ISIN	LU0290357176
Share class currency	EUR
Fund Currency	EUR
Fund launch date	30 May 2007
Domicile	Luxembourg
Portfolio Methodology	Direct Replication
Sub-Portfolio Manager	DWS Investments UK Ltd
Investment Manager	DWS Investment GmbH
Custodian	State Street Bank International GmbH, Luxembourg Branch
All-in fee1	0.15% p.a.
Income treatment	Capitalising
NAV per Share	EUR 223.29
Total Fund Assets	EUR 843.97 Million
Total Shares Outstanding	3.78 Million
Reporting Fund	Yes
Annual security lending return ² Please see additional information / Glossary.	0.0422%

¹ Please see additional information / Glossary.
² Based on annual revenue from securities lending divided by average fund AuM over the past year or since the fund started securities lending (if less than one year ago)

Listing and trading information			
Exchange	Bloomberg Ticker	Reuters RIC	Trading Currency
Xetra	X57E GY	X57E.DE	EUR
Italian Stock Exchange	X57E IM	X57E.MI	EUR
BX Berne eXchange	X57E BW	X57E.BN	CHF

Cumulative performance figures							
	1 Month	3 Months	6 Months	1 Year	3 Years	Annualised Volatility	
Share Class	0.94%	-0.82%	5.29%	3.85%	-10.61%	4.07%	
Index	0.95%	-0.79%	5.33%	3.93%	-10.32%	3.99%	
Tracking Difference	-0.00%	-0.02%	-0.04%	-0.07%	-0.28%	-	
Tracking Error	0.01%	0.01%	0.01%	0.02%	0.03%	-	

Calendar year performance figures							
	2019	2020	2021	2022	2023	YTD	
Share Class	4.19%	2.88%	-1.99%	-14.81%	7.10%	-0.82%	
Index	4.34%	3.00%	-1.87%	-14.70%	7.18%	-0.79%	
Tracking Difference	-0.14%	-0.13%	-0.12%	-0.11%	-0.08%	-0.02%	
Tracking Error	0.02%	0.01%	0.01%	0.05%	0.03%	0.01%	

Key Risks

- —The value of your investment may go down as well as up and past performance does not predict future returns. Investor capital may be at risk up to a total loss.
- The Fund may have exposure to a small number of investments or have exposure to a few countries, industries, sectors of the economy or issuers. This can make the share price of the Fund fluctuate significantly.
- The Fund is exposed to market movements in a single country or region which may be adversely affected by political or economic developments, government action or natural events that do not affect a fund investing in broader markets.
- Bonds are exposed to credit risk and interest rate risk. There is a risk that the bond issuer may be unable to pay interest or repay the bond principal, resulting in your investment suffering a loss. If interest rates rise, typically the value of the bond will fall, which could also affect the value of your investment.



Source: DWS, Index Provider

*Restructuring event(s): 30 November 2017 to date Index: Markit iBoxx EUR Eurozone (DE ES FR IT NL) 5-7 Index | Performance shown: ETF NAV (EUR) vs index (EUR).

30 May 2007 to 30 November 2017 Index: iBoxx® Euro Sovereigns Eurozone 5-7 TR Index | Performance shown: ETF NAV (EUR) vs index (EUR).

Index performance, Tracking Error and Tracking Difference calculations were reset on 30 November 2017.

Rolling performance figures											
	3/14 - 3/15	3/15 - 3/16	3/16 - 3/17	3/17 - 3/18	3/18 - 3/19	3/19 - 3/20	3/20 - 3/21	3/21 - 3/22	3/22 - 3/23	3/23 - 3/24	Since Iaunch
Share Class	8.57%	2.14%	-0.99%	2.08%	1.23%	2.28%	2.19%	-5.71%	-8.71%	3.85%	2.73%
Index	-	-	-	-	1.34%	2.41%	2.31%	-5.60%	-8.59%	3.93%	-
Tracking Difference	-	-	-	-	-0.12%	-0.13%	-0.13%	-0.11%	-0.12%	-0.07%	-
Tracking Error	-	-	-	-	0.02%	0.02%	0.01%	0.01%	0.05%	0.02%	-

Past performance does not predict future returns.

THINK ETF. THINK X.

NWS Xtrackers

This factsheet is as at 28 March 2024 unless otherwise specified.

Top 10 ETF constituents					
Security	ISIN	Weight			
Republic of France 5/29	FR0013407236	8.48%			
FRANCE (GOVT OF) BONDS REGS 11/30 0.00000 11/30	FR0013516549	7.74%			
FRTR 0 11/25/29	FR0013451507	6.60%			
DBR 0 08/15/30	DE0001102507	4.67%			
Federal Republic of Germany 8/29	DE0001102473	4.20%			
BBG019ZXJS88 GERMANY (FEDERAL REPUBLIC) 29 2.1 11/29	DE0001102622	4.13%			
BBG015NSH1C6 SPAIN (KINGDOM OF) 29 0.8 7/29	ES0000012K53	3.97%			
GERMANY (FEDERAL REPUBLIC) 30 0.0 2/30	DE0001102499	3.95%			
BONOS Y OBLIG DEL ESTADO SR UNSECURED 144A REGS 10/30 1 10/30	ES0000012G34	3.93%			
BBG00YPZ98W8 BUNDESREPUB. DEUTSCHLAND BONDS REGS 02/31 0.00000 2/31	DE0001102531	3.86%			
ETF Fundamentals					

ETF Yield To Maturity	2.74%
ETF Yield To Worst	2.74%
ETF Effective Duration	5.64
ETF Modified Duration	5.58
Number of Securities in the Fund	30
Source: DWS	

5-7 Index

FUR

Monthly


Markit Indices Limited IBXXEUZ5

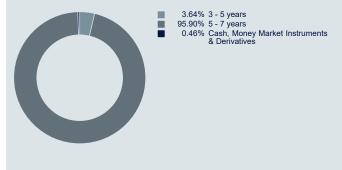
Total Return Gross

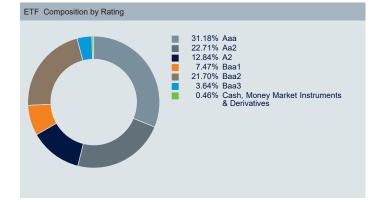
Eurozone Government Bond 5-7 UCITS ETF Source: DWS; Moody's Figures may not always add up to 100.00% due to rounding

ETF Composition by Countries









Further information on Xtrackers

DWS Investments UK Limited 21 Moorfields London EC2Y 9DB United Kingdom

Hotline: +44 (0)20 7547 1747 Website: www.Xtrackers.com E-Mail: Xtrackers@dws.com

Markit iBoxx EUR Eurozone (DE ES FR IT NL)

Additional Information

Index information

Index Name

Index Provider

Index Type Index Base Currency

Bloomberg Symbol

Source: Index Provider

Index Rebalance Frequency

A Glossary of Terms is available at Xtrackers.com.

ETF performance is shown on NAV basis, net of fees and index replication costs. Index performance is calculated on a total return basis. On restructuring event dates, index values are re-based to match the index level of the previous index. Volatility is calculated since launch of the share class.

Disclaimer

This document is intended for information purposes only and does not create any legally binding obligations on the part of DWS Group GmbH & Co. KGaA and/or its affiliates (DWS)

This document is intended for information purposes only and does not create any legally binding obligations on the part of DWS Group GmbH & Co. KGaA and/or its affiliates (DWS). This document has been prepared without consideration of the investment needs, objectives or financial circumstances of any investor. Without limitation, this document does not constitute an offer, an invitation to offer or a recommendation to enter into any transaction. Before making an investment decision, investors need to consider, with or without the assistance of an investment adviser, whether the investments and strategies described or provided by DWS are appropriate in light of their particular investment needs, objectives and financial circumstances. Information in this document has been obtained or derived from sources believed to be reliable and current. However, accuracy or completeness of the sources cannot be guaranteed. This document is not directed to, or intended for distribution to or use by, any person or entity who is a citizen or resident of or located in any locality, state, country or other jurisdiction, including the United States, where such distribution, publication, availability or use would be contrary to law or regulation or which would subject DWS to any registration or licensing requirement within such jurisdiction networks of collective investment in transferable securities (UCITS) in accordance with the applicable laws and regulations and set up as open-ended investment company with variable capital and segregated liability amongst its respective compartments. Investors may pay more than the current net asset value when buying shares and may receive less than the current net asset value when selling them. Before making any investment decision, investors should refer to the Risk Factors in the Prospectus and Key Investor Information Document. Tax treatment of the Xtrackers UCITS ETFS on a secondary market with the assistance of an intermediary (e.g. a stockbroker) and may incur fees for doing so. I

Any investment decision in relation to a fund should be based solely on the latest version of the prospectus, the audited annual and, if more recent, un-audited semi-annual reports and the Key Investor Information Document (KIID), all of which are available in English upon request to DWS Investment S.A., 2, Boulevard Konrad Adenauer, L-1115 Luxembourg or on www.Xtrackers.com. A summary of investor rights is available at www.etf.dws.com under "About Us – How to Complain?". PAST PERFORMANCE DOES NOT PREDICT FUTURE RETURNS.

© DWS Investments UK Limited, 2024. Authorised and regulated by the Financial Conduct Authority.

Index Disclaimer

The Index and the trademarks therein are the intellectual property of Markit Indices Limited and/or its licensors ("Markit"), used under license from Markit. The Fund is not sponsored, endorsed, sold or promoted by Markit. Markit has no liability with respect thereto, and makes no express or implied warranties or representations with respect to the accuracy, fitness for a particular purpose or results obtained by using the Index. The full disclaimer can be found in the Fund prospectus.

THINK ETF. THINK X.