

This factsheet is as at 28 March 2024 unless otherwise specified.

Xtrackers MSCI EM Asia ESG Screened Swap UCITS ETF 1C

a sub fund of Xtrackers

At a Glance

- Exposure to Asian Emerging Market Equities
- Provides diversified exposure to large and mid-cap equities
- ESG Screened Methodology

Fund information	
ISIN	LU0292107991
Share class currency	USD
Fund Currency	USD
Fund launch date	21 June 2007
Domicile	Luxembourg
Portfolio Methodology	Substitute Basket + Swap
Sub-Portfolio Manager	DWS Investments UK Ltd
Investment Manager	DWS Investments UK Ltd
Custodian	State Street Bank International GmbH, Luxembourg Branch
All-in fee ¹	0.65% p.a.
Income treatment	Capitalising
Active swap counterparties	BNP Paribas, J.P. Morgan Securities plc, Merrill Lynch International
NAV per Share	USD 55.45
Total Fund Assets	USD 419.01 Million
Total Shares Outstanding	4.55 Million

¹ Please see additional information / glossary.

Reference Index key features

The MSCI Emerging Markets Asia Select ESG Screened Index aims to reflect the performance of the following market:

- Large and mid-cap companies from some Asian Emerging Markets
- Securities issued by entities failing to meet the following ESG standards, amongst others, are excluded: are associated with controversial weapons, are assigned an MSCI ESG Rating of 'CCC' or are unrated, derive certain revenues from tobacco, conventional weapons, nuclear weapons, civilian firearms, thermal coal, unconventional and/or arctic oil and gas extraction, and palm oil; and any issuer with an MSCI Controversies Score of 0
- Reduced greenhouse gas intensity relative to the parent index
- Reviewed on a quarterly basis

Additional information on the index, selection and weighting methodology is available at www.msci.com

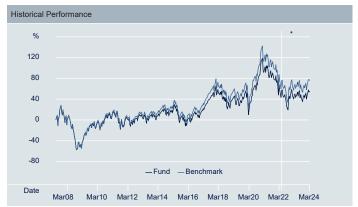
Kev Risks

- —The value of your investment may go down as well as up and past performance does not predict future returns. Investor capital may be at risk up to a total loss.
- —The Fund is exposed to the currency markets which may be highly volatile. Large price swings can occur in such markets within very short periods and may result in your investment suffering a loss.
- —The Fund is exposed to less economically developed economies (known as emerging markets) which involve greater risks than well developed economies. Political unrest and economic downturn may be more likely and will affect the value of your investment.
- The value of an investment in shares will depend on a number of factors including, but not limited to, market and economic conditions, sector, geographical region and political events
- —The Fund is exposed to market movements in a single country or region which may be adversely affected by political or economic developments, government action or natural events that do not affect a fund investing in broader markets.
- The Fund will enter into a derivative with a counterparty. If the counterparty fails to make payments (for example, it becomes insolvent) this may result in your investment suffering a loss.

isting and trading information							
Exchange	Bloomberg Ticker	Reuters RIC	Trading Currency				
Xetra	XMAS GY	XMAS.DE	EUR				
SIX Swiss Exchange	XMAI SW	XMAI.S	CHF				
Stuttgart Stock Exchange	XMAS GS	XMAS.SG	EUR				
London Stock Exchange	XMAS LN	XMAS.L	GBp				
London Stock Exchange	XMAD LN	XMAD.L	USD				
Italian Stock Exchange	XMAS IM	XMAS.MI	EUR				

Cumulative performance figures	umulative performance figures							
	1 Month	3 Months	6 Months	1 Year	3 Years	Annualised Volatility		
Share Class	2.86%	2.99%	9.66%	4.65%	-20.39%	20.93%		
Index	2.91%	3.13%	9.97%	5.27%	-	20.34%		
Tracking Difference	-0.04%	-0.14%	-0.31%	-0.62%	-	-		
Tracking Error	0.03%	0.03%	0.03%	0.03%	-	-		

Calendar year performance figure	elendar year performance figures								
	2019	2020	2021	2022	2023	YTD			
Share Class	19.00%	27.20%	-5.65%	-21.74%	6.80%	2.99%			
Index	-	-	-	-	7.46%	3.13%			
Tracking Difference	-	-	-	-	-0.65%	-0.14%			
Tracking Error	-	-	-	-	0.03%	0.03%			



Source: DWS. Index Provider

*Restructuring event(s): 12 May 2022 to date Index: MSCI Emerging Markets Asia Select ESG Screened Index | Performance shown: ETF NAV (USD) vs index (USD)

21 June 2007 to 12 May 2022 Index: MSCI Total Return Net Emerging Markets Asia Index | Performance shown: ETF NAV (USD) vs index (USD).

Index performance, Tracking Error and Tracking Difference calculations were reset on 12 May 2022.

olling performance figures											
	3/14 - 3/15	3/15 - 3/16	3/16 - 3/17	3/17 - 3/18	3/18 - 3/19	3/19 - 3/20	3/20 - 3/21	3/21 - 3/22	3/22 - 3/23	3/23 - 3/24	Since launch
Share Class	9.79%	-13.34%	17.24%	26.11%	-7.19%	-12.70%	58.81%	-15.68%	-9.79%	4.65%	2.78%
Index	-	-	-	-	-	-	-	-	-	5.27%	-
Tracking Difference	-	-	-	-	-	-	-	-	-	-0.62%	-
Tracking Error	-	-	-	-	-	-	-	-	-	0.03%	-

Past performance does not predict future returns.



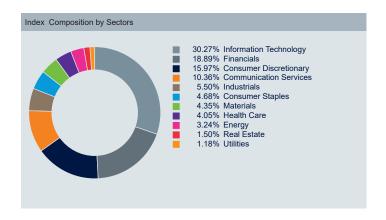
This factsheet is as at 28 March 2024 unless otherwise specified.

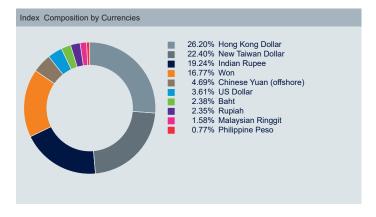
	op 10 index constituents						
	Issuer	ISIN	Weight				
	TAIWAN SEMICONDUCTOR MANUFACTURING	TW0002330008	9.54%				
	SAMSUNG ELECTRONICS LTD	KR7005930003	5.83%				
	TENCENT HOLDINGS LTD	KYG875721634	5.02%				
	ALIBABA GROUP HOLDING LTD	KYG017191142	3.17%				
	RELIANCE INDUSTRIES LTD	INE002A01018	1.75%				
	PINDUODUO ADR REPRESENTING INC	US7223041028	1.74%				
	SK HYNIX INC	KR7000660001	1.20%				
	ICICI BANK LTD	INE090A01021	1.15%				
	INFOSYS LTD	INE009A01021	1.15%				
	CHINA CONSTRUCTION BANK CORP H	CNE1000002H1	1.14%				

MSCI Emerging Markets Asia Select ESG Screened Index

Source: Index provider as at 29 December 2023 Figures may not always add up to 100.00% due to rounding







Index information MSCI Emerging Markets Asia Select ESG Screened Index Index Name MSCI INC Index Provide NU746985 Bloomberg Symb Index Type Total Return Net Index Base Currency USD Number of Index constituents 939 Dividend Yield 2.12% Index PE Ratio (Trailing) 17.16 Index PE Ratio (Forward) 13.76 Index Rebalance Frequency Quarterly

Source: Index Provider

Further information on Xtrackers

DWS CH AG **Xtrackers** Prime Tower - Hardstrasse 201 CH-8021 Zürich

Hotline: +41 (44) 227 3747 Webseite: www.etf.dws.com/en-ch/ E-Mail: Xtrackers.Switzerland@dws.com

Additional Information

A Glossary of Terms is available at Xtrackers.com.

ETF performance is shown on NAV basis, net of fees and index replication costs. Index performance is calculated on a total return basis. On restructuring event dates, index values are re-based to match the index level of the previous index. Volatility is calculated since launch of the share class.

Disclaimer

The information included in this document is intended to be advertising of the aforementioned financial services / financial products, according to Art. 68 of the Financial Services Act (FinSA). This document has been prepared without consideration of the investment needs, objectives or financial circumstances of any investor. Before making an investment decision, investors need to consider, with or without the assistance of an investment adviser, whether the investments and strategies described or provided by DWS are appropriate in light of their particular investment needs, objectives and financial circumstances. Information in this document has been prepared from sources believed to be reliable and current. However, accuracy or completeness of the sources cannot be guaranteed. DWS does not give tax or legal advice. Investors should seek advice from their own tax experts and lawyers, when considering investments and strategies suggested by DWS. Investments with DWS are not guaranteed. DWS does not give tax or legal advice. Investors should seek advice from their own tax experts and by the Federal Deposit Insurance Corporation ("FDIC") or any other governmental entity, and are not guaranteed by obligations of DWS or its affiliates.

Investments are subject to various risks, including market fluctuations, regulatory change, counterparty risk, possible delays in repayment and loss of income and principal invested. The value of the investment are possible even over short periods of time. This document is and you may not recover the amount originally invested at any point in time. Furthermore, substantial fluctuations of the value of the investment are possible even over short periods of time. This document has been prepared to a foreign and provided by the properties of time. Furthermore, resident of or located in any locality, state, country or other jurisdiction, including the United States, where such distribution, publication, availability or use would be contrary to law or regulation or which wou

Any investment decision in relation to a fund should be based solely on the latest version of the prospectus, the audited annual and, if more recent, un-audited semi-annual reports and the Key Information Document (KID Any investment decision in relation to a fund should be abset solerly on the latest version of the prospectus, in the adulted annual and, in Indicated we demind in a finite recent, in relation to a fund should be a considered from the registered office of the Swiss Representative at DWS CH AG, Hardstrasses 201, CH-8005 Zurich or on https://ett.dws.com/en-ch/ in English and https://ett.dws.com/de-ch/ in German. In respect of the united office of the Polace of performance is the registered office of the Representative or at the registered office of the Representative at DWS CH AG, Hardstrasses 201, CH-8005 Zurich or on https://ett.dws.com/en-ch/ in English and https://ett.dws.com/de-ch/ in German. In respect of the united office of the Representative of the place of performance is the registered office of the Representative or at the re

Index Disclaimer

The funds or securities referred to herein are not sponsored, endorsed, or promoted by MSCI, and MSCI bears no liability with respect to any such funds or securities or any index on which such funds or securities are based. The Prospectus of Xtrackers MSCI EM Asia ESG Screened Swap UCITS ETF contains a more detailed description of the limited relationship MSCI has with Xtrackers and any related funds.