

This factsheet is as at 28 March 2024 unless otherwise specified.

Xtrackers SLI UCITS ETF 1D

a sub fund of Xtrackers

- Direct investment in Swiss equities
- Provides diversified exposure to the top 30 blue chip Swiss stocks

Fund information	
ISIN	LU0322248146
Share class currency	CHF
Fund Currency	CHF
Fund launch date	25 January 2008
Domicile	Luxembourg
Portfolio Methodology	Direct Replication
Sub-Portfolio Manager	DWS Investments UK Ltd
Investment Manager	DWS Investment GmbH
Custodian	State Street Bank International GmbH, Luxembourg Branch
All-in fee ¹	0.25% p.a.
Income treatment	Distribution
NAV per Share	CHF 200.27
Total Fund Assets	CHF 255.99 Million
Total Shares Outstanding	1.28 Million
Annual security lending return ²	0.1144%

Reference Index key features

The SLI Swiss Leader Index (TR) aims to reflect the performance of the following market:

- Swiss blue chip companies listed on the SIX Swiss Exchange
- 30 largest and most liquid companies
- Weighted by free-float adjusted market capitalisation
- Quarterly index review, with caps to ensure compliance with UCITS diversification

Additional information on the index, selection and weighting methodology is available at https://www.six-swiss-exchange.com

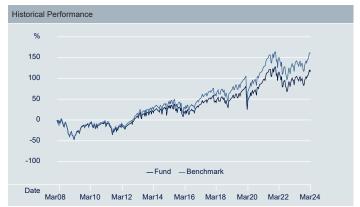
Key Risks

- -The value of your investment may go down as well as up and past performance does not predict future returns. Investor capital may be at risk up to a total loss.
- The value of an investment in shares will depend on a number of factors including, but not limited to, market and economic conditions, sector, geographical region
- The Fund may have exposure to a small number of investments or have exposure to a few countries, industries, sectors of the economy or issuers. This can make the share price of the Fund fluctuate significantly.
- The Fund is exposed to market movements in a single country or region which may be adversely affected by political or economic developments, government action or natural events that do not affect a fund investing in broader markets.

Listing and trading information						
Exchange	Bloomberg Ticker	Reuters RIC	Trading Currency			
SIX Swiss Exchange	XSLI SW	XSLI.S	CHF			
Xetra	XSLI GY	XSLI.DE	EUR			
Stuttgart Stock Exchange	XSLI GS	XSLI.SG	EUR			

Cumulative performance figures								
	1 Month	3 Months	6 Months	1 Year	3 Years	Annualised Volatility		
Share Class	3.64%	8.86%	12.73%	11.62%	13.34%	18.87%		
Index	3.96%	9.23%	13.18%	12.87%	17.12%	18.88%		
Tracking Difference	-0.32%	-0.37%	-0.46%	-1.26%	-3.79%	-		
Tracking Error	0.56%	0.33%	0.24%	0.30%	0.27%	-		

Calendar year performance figures							
	2019	2020	2021	2022	2023	YTD	
Share Class	28.67%	5.32%	24.89%	-19.31%	10.47%	8.86%	
Index	30.05%	6.62%	26.15%	-18.41%	11.76%	9.23%	
Tracking Difference	-1.37%	-1.30%	-1.26%	-0.90%	-1.29%	-0.37%	
Tracking Error	0.25%	0.32%	0.23%	0.27%	0.31%	0.33%	



Source: DWS, Index Provider

Tracking Error and Tracking Difference calculations were reset on 24 February 2014 as a consequence to a change in replication methodology (Switch from Synthetic to Direct replication).

Rolling performance figures											
	3/14 - 3/15	3/15 - 3/16	3/16 - 3/17	3/17 - 3/18	3/18 - 3/19	3/19 - 3/20	3/20 - 3/21	3/21 - 3/22	3/22 - 3/23	3/23 - 3/24	Since launch
Share Class	7.11%	-9.98%	17.51%	6.12%	3.09%	-3.92%	34.24%	9.24%	-7.05%	11.62%	5.12%
Index	8.02%	-8.64%	18.49%	7.27%	4.20%	-2.76%	35.75%	10.39%	-6.00%	12.87%	6.25%
Tracking Difference	-0.92%	-1.34%	-0.99%	-1.14%	-1.11%	-1.16%	-1.52%	-1.15%	-1.05%	-1.26%	-
Tracking Error	0.33%	0.41%	0.36%	0.23%	0.26%	0.28%	0.30%	0.25%	0.27%	0.30%	-

Past performance does not predict future returns.

Please see additional information / glossary.
Based on annual revenue from securities lending divided by average fund AuM over the past year or since the fund started securities lending (fless than one year ago)



This factsheet is as at 28 March 2024 unless otherwise specified.

Top 10 ETF constituents						
Issuer	ISIN	Weight				
NESTLE SA ORD	CH0038863350	9.10%				
NOVARTIS ORD	CH0012005267	8.83%				
CIE FINANCIERE RICHEMONT AG ZUG ORD	CH0210483332	8.44%				
ROCHE ORD	CH0012032048	8.20%				
HOLCIM LTD AG	CH0012214059	4.84%				
UBS GROUP AG	CH0244767585	4.70%				
LONZA GRP AG N ORD	CH0013841017	4.67%				
SIKA ORD	CH0418792922	4.55%				
ABB LTD ORD	CH0012221716	4.55%				
ZURICH INSURANCE GROUP AG	CH0011075394	4.50%				

ETF Fundamentals		
ETF PE Ratio (Forward)	10.01	
ETF PE Ratio (Trailing)	16.51	
Number of Securities in the Fund	31	

Source: DWS, 28 March 2024

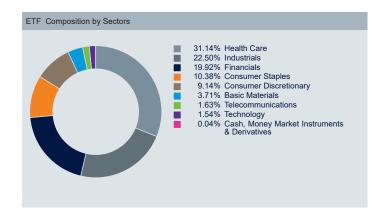
Index information	
Index Name	SLI Swiss Leader Index (TR)
Index Provider	SIX Swiss Exchange
Bloomberg Symbol	SLIC
Index Type	Total Return Gross
Index Base Currency	CHF
Number of Index constituents	30
Index Rebalance Frequency	Quarterly

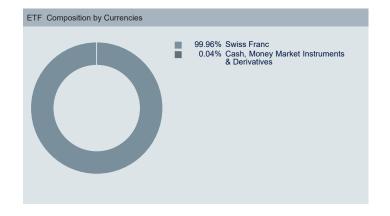
Source: Index Provider

SLI UCITS ETF

Source: DWS Figures may not always add up to 100.00% due to rounding







Further information on Xtrackers

DWS CH AG **Xtrackers** Prime Tower - Hardstrasse 201 CH-8021 Zürich

Hotline: +41 (44) 227 3747 Webseite: www.etf.dws.com/en-ch/ E-Mail: Xtrackers.Switzerland@dws.com

Additional Information

A Glossary of Terms is available at Xtrackers.com.

ETF performance is shown on NAV basis, net of fees and index replication costs. ETF performance includes reinvested dividends. Index performance is calculated on a total return basis. Volatility is calculated since launch of the share class.

Disclaimer

The information included in this document is intended to be advertising of the aforementioned financial services / financial products, according to Art. 68 of the Financial Services Act (FinSA). This document has been prepared without consideration of the investment needs, objectives or financial circumstances of any investor. Before making an investment decision, investment decision, investment and strategies described or provided by DWS are appropriate in light of their particular investment needs, objectives and financial circumstances. Information in this document has been obtained or derived from sources believed to be reliable and current. However, accuracy or completeness of the sources cannot be guaranteed. DWS does not give tax or legal advice. Investors should seek advice from their own tax experts and lawyers, when considering investments and strategies suggested by DWS. Investments are subject to various risks, including market fluctuations, regulatory change, counterparty risk, possible delays in repayment and loss of income and principal invested at any point in time. Furthermore, substantial fluctuations of the value of the investment are subject to various risks, including market fluctuations of the value of the investment are possible even over short periods of time. This document is not directed to, or intended for distribution to or use by, any person or entity who is a clitican or resident of or located in any locality, state, country or other jurisdiction, including the United States, where such distribution, publication, availability or sew would be contrary to law or regulation or which would subject DWS to any registration or ilicensing requirement within such jurisdiction not currently met within susually self and segregated liability amongst its respective compartments. Investors must buy and must susually self shares in Xtrackers UCITS in accordance with the applicable laws and regulations and set up as open-ended investment company with variable capital and segregated lia

Index Disclaimer

The Xtrackers SLI UCITS ETF is the intellectual property (including registered trademarks) of SIX Swiss Exchange AG, Zurich, Switzerland ("SIX Swiss Exchange") and/or its licensors ("Licensors"), which is used under license. SLI Swiss Leader Index (TR)is resilient and the contraction of the contra neither sponsored nor promoted, distributed or in any other manner supported by SIX Swiss Exchange and/or its Licensors and SIX Swiss Exchange and its Licensors do not give any warranty, and exclude any liability (whether in negligence or otherwise) with respect thereto generally or specifically in relation to any errors, omissions or interruptions in the Xtrackers SLI UCITS ETF or its data.

SIX Swiss Exchange AG ("SIX Swiss Exchange") is the source of SLI Swiss Leader Index (TR) and the data comprised therein. By accessing the portfolio composition of this fund I consent that I shall not without prior written consent from SIX Swiss Exchange in any way re-distribute or re-produce the accessed data. I understand that the use of the accessed data I understand that the use of the accessed data I understand that the use of the accessed data I understand that the use of the accessed data I understand that the use of the accessed data I understand that the use of the accessed data. I understand that the use of the accessed data I understand that the use of the accessed data. I understand that the use of the accessed data I understand that the use of the accessed data. I understand that the use of the accessed data. I understand that the use of the accessed data. I understand that the use of the accessed data. I understand that the use of the accessed data. I understand that the use of the accessed data. I understand that the use of the accessed data. I understand that the use of the accessed data. I understand that the use of the accessed data. I understand that the use of the accessed data. I understand that the use of the accessed data. I understand that the use of the accessed data I understand that the use of the accessed data. I understand that the use of the accessed data. I understand that the use of the accessed data I understand that the use of the accessed data. I understand that the use of the accessed data I understand that the use of the accessed data. I understand that the use of the accessed data I understand that the use of the understand that the use of