

This factsheet is as at 28 March 2024 unless otherwise specified.

Xtrackers CAC 40 UCITS ETF 1D

a sub fund of Xtrackers

- Direct investment in French equities
- Provides diversified exposure to the top 40 blue chip French stocks

Fund information	
ISIN	LU0322250985
Share class currency	EUR
Fund Currency	EUR
Fund launch date	09 July 2008
Domicile	Luxembourg
Portfolio Methodology	Direct Replication
Sub-Portfolio Manager	DWS Investments UK Ltd
Investment Manager	DWS Investment GmbH
Custodian	State Street Bank International GmbH, Luxembourg Branch
All-in fee ¹	0.20% p.a.
Income treatment	Distribution
NAV per Share	EUR 83.35
Total Fund Assets	EUR 124.60 Million
Total Shares Outstanding	1.49 Million
Reporting Fund	Yes
Annual security lending return ²	0.0071%

Reference Index key features

The CAC 40® Index Total Return Net aims to reflect the performance of the following

- French blue chip companies listed in EUR on Euronext Paris
- 40 largest and most liquid companies
- Weighted by free-float adjusted market capitalisation
- Quarterly index review, largest component is capped at 15%

Additional information on the index, selection and weighting methodology is available at www.euronext.com

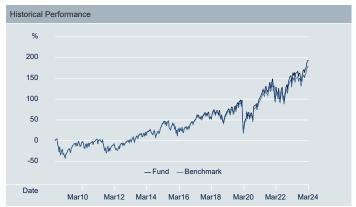
Key Risks

- -The value of your investment may go down as well as up and past performance does not predict future returns. Investor capital may be at risk up to a total loss.
- The value of an investment in shares will depend on a number of factors including, but not limited to, market and economic conditions, sector, geographical region
- The Fund is exposed to market movements in a single country or region which may be adversely affected by political or economic developments, government action or natural events that do not affect a fund investing in broader markets.

Listing and trading information			
Exchange	Bloomberg Ticker	Reuters RIC	Trading Currency
Xetra	XCAC GY	XCAC.DE	EUR
Stuttgart Stock Exchange	XCAC GS	XCAC.SG	EUR

Cumulative performance figures								
	1 Month	3 Months	6 Months	1 Year	3 Years	Annualised Volatility		
Share Class	3.60%	8.99%	15.39%	15.26%	46.11%	22.33%		
Index	3.59%	8.98%	15.38%	14.68%	44.09%	22.09%		
Tracking Difference	0.01%	0.01%	0.01%	0.58%	2.02%	-		
Tracking Error	0.09%	0.07%	0.07%	0.19%	0.18%	-		

Calendar year performance figures							
	2019	2020	2021	2022	2023	YTD	
Share Class	31.55%	-5.17%	31.61%	-6.91%	19.86%	8.99%	
Index	30.67%	-5.57%	31.07%	-7.37%	19.26%	8.98%	
Tracking Difference	0.87%	0.41%	0.54%	0.46%	0.60%	0.01%	
Tracking Error	0.20%	0.56%	0.15%	0.18%	0.20%	0.07%	



Source: DWS, Index Provider

Tracking Error and Tracking Difference calculations were reset on 24 February 2014 as a consequence to a change in replication methodology (Switch from Synthetic to Direct replication).

Rolling performance figures											
	3/14 - 3/15	3/15 - 3/16	3/16 - 3/17	3/17 - 3/18	3/18 - 3/19	3/19 - 3/20	3/20 - 3/21	3/21 - 3/22	3/22 - 3/23	3/23 - 3/24	Since launch
Share Class	17.72%	-10.14%	20.89%	3.85%	6.80%	-15.25%	40.71%	12.07%	13.11%	15.26%	7.09%
Index	17.25%	-10.87%	19.85%	3.12%	5.98%	-15.87%	40.19%	11.63%	12.55%	14.68%	6.75%
Tracking Difference	0.47%	0.73%	1.04%	0.73%	0.82%	0.62%	0.52%	0.44%	0.56%	0.58%	-
Tracking Error	0.28%	0.24%	0.26%	0.22%	0.23%	0.21%	0.56%	0.15%	0.18%	0.19%	-

Past performance does not predict future returns.

Please see additional information / Glossary.
Based on annual revenue from securities lending divided by average fund AuM over the past year or since the fund started securities lending (fless than one year ago)



This factsheet is as at 28 March 2024 unless otherwise specified.

Top 10 ETF constituents						
Issuer	ISIN	Weight				
LVMH MOET HENNESSY LOUIS VUITT	FR0000121014	11.11%				
TOTALENERGIES SE ORD	FR0000120271	8.42%				
SCHNEIDER ELECTRIC SE	FR0000121972	6.37%				
L OREAL S.A.	FR0000120321	5.62%				
SANOFI SA ORD	FR0000120578	5.49%				
AIRBUS SE	NL0000235190	5.37%				
AIR LIQUIDE ORD	FR0000120073	5.36%				
BNP PARIBAS SA	FR0000131104	4.10%				
SAFRAN ORD	FR0000073272	4.05%				
HERMES INTL ORD	FR0000052292	3.98%				

ETF Fundamentals	
ETF PE Ratio (Forward)	10.40
ETF PE Ratio (Trailing)	15.93
Number of Securities in the Fund	41

Source: DWS

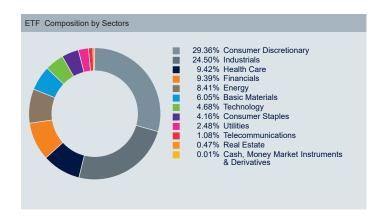
Index information	
Index Name	CAC 40® Index Total Return Net
Index Provider	Euronext N.V.
Bloomberg Symbol	NCAC
Index Type	Total Return Net
Index Base Currency	EUR
Index Rebalance Frequency	Quarterly

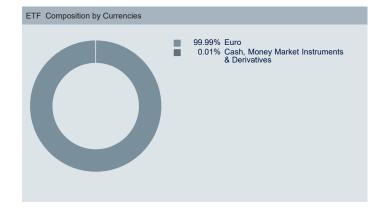
Source: Index Provider

CAC 40 UCITS ETF

Source: DWS Figures may not always add up to 100.00% due to rounding







Further information on Xtrackers

DWS Investments UK Limited 21 Moorfields London EC2Y 9DB United Kingdom

Hotline: +44 (0)20 7547 1747 Website: www.Xtrackers.com E-Mail: Xtrackers@dws.com

Additional Information

A Glossary of Terms is available at Xtrackers.com.

ETF performance is shown on NAV basis, net of fees and index replication costs. ETF performance includes reinvested dividends. Index performance is calculated on a total return basis. Volatility is calculated since launch of the share class.

This document is intended for information purposes only and does not create any legally binding obligations on the part of DWS Group GmbH & Co. KGaA and/or its affiliates (DWS)

This document has been prepared without consideration of the investment needs, objectives or financial circumstances of any investor. Without limitation, this document does not constitute an offer, an invitation to offer or a recommendation to enter into any transaction.

Before making an investment decision, investors need to consider, with or without the assistance of an investment adviser, whether the investments and strategies described or provided by DWS are appropriate in light of their particular investment needs, objectives and financial circumstances.

appropriate in light of their particular investment needs, objectives and financial circumstances. Information in this document has been obtained or derived from sources believed to be reliable and current. However, accuracy or completeness of the sources cannot be guaranteed. This document has been obtained or derived from sources believed to be reliable and current. However, accuracy or completeness of the sources cannot be guaranteed. This document has been obtained or distribution to or use by, any person or entity who is a citizen or resident of or located in any locality, state, country or other jurisdiction, including the United States, where such distribution, publication, availability or use would be contrary to law or regulation or which would subject DWS to any registration or licensing requirement within such jurisdiction not currently met within such jurisdiction. Persons into whose possession this document may come are required to inform themselves of, and to observe, such restrictions.

Xtrackers is an undertaking for collective investment in transferable securities (UCITS) in accordance with the applicable laws and regulations and set up as open-ended investment company with variable capital and segregated liability amongst its respective compartments.

Investors must buy and must usually sell shares in Xtrackers UCITS ETFs on a secondary market with the assistance of an intermediary (e.g. a stockbroker) and may incur fees for doing so. In addition, investors may pay more than the current net asset value when buying shares and may receive less than the current net asset value when selling them. Before making any investment decision, investors should refer to the Risk Factors in the Prospectus and Key Investor Information Document.

Tax treatment of the Xtrackers UCITS ETFs depends on the individual circumstances of each investor.

Xtrackers is incorporated in the Grand Duchy of Luxembourg, is registered with the Luxembourg Trade and Companies' Register under number B-119.899 and has its register

Any investment decision in relation to a fund should be based solely on the latest version of the prospectus, the audited annual and, if more recent, un-audited semi-annual reports and the Key Investor Information Document (KIID), all of which are available in English upon request to DWS Investment S.A., 2, Boulevard Konrad Adenauer, L-1115 Luxembourg or on www.Xtrackers.com. A summary of investor rights is available at www.etf.dws.com under "About Us – How to Complain?".

PAST PERFORMANCE DOES NOT PREDICT FUTURE RETURNS.

© DWS Investments UK Limited, 2024. Authorised and regulated by the Financial Conduct Authority.

Index Disclaimer

Euronext N.V. does not sponsor, endorse or have any other involvement in the issue and offering of the product. Euronext N.V. disclaims any liability for any inaccuracy in the data on which the Index is based, for any mistakes, errors, or omissions in the calculation and/or dissemination of the Index, or for the manner in which it is applied in connection with the issue and offering thereof. "CAC®" and "CAC 40®" are registered trademarks of Euronext N.V. or its subsidiaries.