Xtrackers Stoxx Europe 600 UCITS ETF 1C

a sub fund of Xtrackers

- At a Glance
- Direct investment in European Equities
- Provides diversified exposure to the top 600 blue chip European stocks

Reference Index key features

The STOXX $\ensuremath{\mathbbm E}$ Europe 600 Index aims to reflect the performance of the following market:

- Large, mid and small-cap companies from Developed European countries
- 600 largest and most liquid companies
- Weighted by free-float adjusted market capitalisation
 Quarterly index review, largest component is capped at 20%

Additional information on the index, selection and weighting methodology is available at www.stoxx.com

Fund information ISIN LU0328475792 Share class currency EUR Fund Currency EUR 20 January 2009 Fund launch date Share class launch date 20 January 2009 Domicile Luxembourg Direct Replication Portfolio Methodology Sub-Portfolio Manager DWS Investments UK Ltd Investment Manager DWS Investment GmbH Custodian State Street Bank International GmbH, Luxembourg Branch 0.20% p.a. All-in fee1 Income treatment Capitalising NAV per Share EUR 124.10 **Total Fund Assets** EUR 2.55 Billion Total Shares Outstanding 19.28 Million Annual security lending return² 0.0219%

¹ Please see additional information / glossary.
² Based on annual revenue from securities lending divided by average fund AuM over the past year or since the fund started securities lending (if less than one year ago)

Listing and trading information						
Exchange	Bloomberg Ticker	Reuters RIC	Trading Currency			
Xetra	XSX6 GY	XSX6.DE	EUR			
BX Berne eXchange	XSX6 BW	XSX6.BN	CHF			
Stuttgart Stock Exchange	XSX6 GS	XSX6.SG	EUR			
London Stock Exchange	XSX6 LN	XSX6.L	GBp			
Italian Stock Exchange	XSX6 IM	XSX6.MI	EUR			

Cumulative performance figures

	1 Month	3 Months	6 Months	1 Year	3 Years	Annualised Volatility
Share Class	4.07%	7.67%	14.89%	15.23%	29.27%	17.34%
Index	4.04%	7.65%	14.87%	15.01%	28.59%	17.12%
Tracking Difference	0.03%	0.02%	0.02%	0.22%	0.67%	-
Tracking Error	0.07%	0.05%	0.05%	0.06%	0.06%	-

Calendar year performance figures

	2019	2020	2021	2022	2023	YTD
Share Class	27.58%	-1.92%	25.12%	-10.50%	16.00%	7.67%
Index	27.35%	-1.99%	24.91%	-10.64%	15.80%	7.65%
Tracking Difference	0.23%	0.07%	0.21%	0.14%	0.20%	0.02%
Tracking Error	0.05%	0.21%	0.07%	0.05%	0.06%	0.05%

Key Risks

- —The value of your investment may go down as well as up and past performance does not predict future returns. Investor capital may be at risk up to a total loss.
- The Fund is exposed to the currency markets which may be highly volatile. Large price swings can occur in such markets within very short periods and may result in your investment suffering a loss.
- The value of an investment in shares will depend on a number of factors including, but not limited to, market and economic conditions, sector, geographical region and political events.
- The Fund is exposed to market movements in a single country or region which may be adversely affected by political or economic developments, government action or natural events that do not affect a fund investing in broader markets.



Source: DWS, Index Provider

Tracking Error and Tracking Difference calculations were reset on 24 February 2014 as a consequence to a change in replication methodology (Switch from Synthetic to Direct replication).

Rolling	performance	figures
---------	-------------	---------

	3/14 - 3/15	3/15 - 3/16	3/16 - 3/17	3/17 - 3/18	3/18 - 3/19	3/19 - 3/20	3/20 - 3/21	3/21 - 3/22	3/22 - 3/23	3/23 - 3/24	Since Iaunch
Share Class	22.27%	-12.73%	16.52%	0.00%	5.40%	-12.97%	37.06%	8.69%	3.22%	15.23%	10.01%
Index	22.08%	-12.78%	16.30%	-0.15%	5.22%	-13.11%	36.95%	8.49%	3.06%	15.01%	9.91%
Tracking Difference	0.19%	0.05%	0.22%	0.15%	0.18%	0.14%	0.11%	0.20%	0.15%	0.22%	-
Tracking Error	0.13%	0.10%	0.07%	0.06%	0.06%	0.06%	0.21%	0.07%	0.05%	0.06%	-

Past performance does not predict future returns.

THINK ETF. THINK X.

NWS Xtrackers

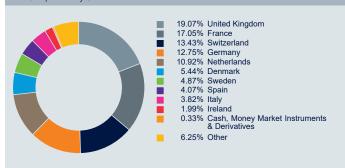
Top 10 ETF constituents						
lssuer		ISIN	Weight			
NOVO-NORDISK ORD	DK0062498333	3.52%				
ASML HOLDING ORD		NL0010273215	3.27%			
NESTLE SA ORD		CH0038863350	2.41%			
LVMH MOET HENNESSY LOUIS VUITT		FR0000121014	1.97%			
SHELL PLC ORD	GB00BP6MXD84	1.84%				
SAP SE ORD	DE0007164600	1.80%				
ASTRAZENECA ORD		GB0009895292	1.78%			
NOVARTIS ORD		CH0012005267	1.69%			
ROCHE ORD		CH0012032048	1.52%			
TOTALENERGIES SE ORD		FR0000120271	1.39%			
ETF Fundamentals						
ETF PE Ratio (Forward)	12.18					
ETF PE Ratio (Trailing)						
Number of Securities in the Fund	610					

Source: DWS, 28 March 2024

Stoxx Europe 600 UCITS ETF

Source: DWS Figures may not always add up to 100.00% due to rounding

ETF Composition by Countries



ETF Composition by Sectors




Index information					
Index Name	STOXX® Europe 600 Index				
Index Provider	STOXX Ltd.				
Bloomberg Symbol	SXXR				
Index Type	Total Return Net				
Index Base Currency	EUR				
Number of Index constituents	600				
Index Rebalance Frequency	Quarterly				
Source: Index Provider					

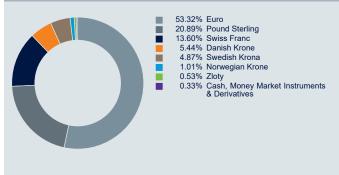
Additional share classes available							
Share Class	ISIN	Currency Hedged	Income	AuM			
2C - EUR Hedged	LU1772333404	EUR	Capitalising	EUR 8.26 mn			

Hotline: +41 (44) 227 3747

Webseite: www.etf.dws.com/en-ch/

E-Mail: Xtrackers.Switzerland@dws.com





Further information on Xtrackers

DWS CH AG Xtrackers Prime Tower - Hardstrasse 201 CH-8021 Zürich

Additional Information

A Glossary of Terms is available at Xtrackers.com.

ETF performance is shown on NAV basis, net of fees and index replication costs. Index performance is calculated on a total return basis. Volatility is calculated since launch of the share class.

Disclaimer

Disclaimer
The information included in this document is intended to be advertising of the aforementioned financial services / financial products, according to Art. 68 of the Financial Services Act (FinSA). This document has been prepared without consideration of the investment needs, objectives and financial circumstances. Information in this document has been optimed by UWS are appropriate in light of their particular investment needs, objectives and financial circumstances. Information in this document has been obtained or derived from sources believed to be reliable and current. However, accuracy or completeness of the sources cannot be guaranteed. DWS does not give tax or legal advice. Investors should seek advice from their own tax experts and lawyers, when considering investments are subject to various risks, including market fluctuations, regulatory change, counterparty risk, possible delays in repayment and loss of income and principal invested. The value of investments can to various risks, including market fluctuations, regulatory change, counterparty risk, possible delays in repayment and loss of income and principal invested. The value of investments can fall as well as rise and you may not recover the amount originally invested at any point in time. Furthermore, subtantial fluctuations of the value of the investment are possible even over short periods of time. This document may come are required to inform themselves of, and to observe, such restrictions. The present information may not be replicable laws and regulations and set up as open-ended investment company with variable capital and segregated liability amongst its respective compartments. Investors must buy and must usually sell shares in Xtrackers UCITS ETFs on a secondary market with the assistance of an intermediary (e.g. a stockhocker) and may incur fees for doing so. In therefore and Company may decide to terminate the arrangements made for the maxies of a sub restert sector of withe the Risk Factors in the Prospectus and Kackers is fo

CH-1201 Geneva. Any investment decision in relation to a fund should be based solely on the latest version of the prospectus, the audited annual and, if more recent, un-audited semi-annual reports and the Key Information Document (KID or Basisinformationsbilt ("BIB")), all of which are available in English upon request to DWS Investment S.A., 2, Boulevard Konrad Adenauer, L-1115 Luxembourg or on www.Xtrackers.com. Investors can also request these documents from the registered office of the Swiss Representative a DWS CH AG, Hardstrasse 201, CH-8005 Zurich dws.com/en-ch/ in English and https://eff.dws.com/ide-ch/ in General-the registered office of the Representative. The place of jurisdiction shall be at the registered office of the Representative at Dws investor rights is available at www.etf.dws.com.under 'About US – How to Completion''. Past performance is no guarantee of future results; nothing contained herein shall constitute any representation or warranty as to future performance. © DWS CH AG 2024. Authorised and regulated by the Swiss Financial Market Supervisory Authority.

Index Disclaimer

STOXX® Europe 600 Index is a registered trademark of Deutsche Börse AG. This financial instrument is neither sponsored nor promoted, distributed or in any other manner supported by Deutsche Börse AG (the "Licensor"). Neither the publication of the Index by the Licensor nor the granting of a license regarding the Index as well as the Index Trademark for the utilization in connection with the financial instrument or other securities or financial products, which derived from the Index, represents a recommendation by the Licensor for a capital investment or contains in any manner a warranty or opinion by the Licensor with respect to the attractiveness on an investment in this product.

THINK ETF. THINK X.