

This factsheet is as at 28 March 2024 unless otherwise specified.

Xtrackers II Eurozone AAA Government Bond Swap UCITS ETF 1C

a sub fund of Xtrackers II

At a Glance

- Exposure to Eurozone government bonds
- AAA rated bonds only
- Diversified across the yield curve

Fund information	
Fund information	
ISIN	LU0484969463
Share class currency	EUR
Fund Currency	EUR
Fund launch date	22 September 2010
Domicile	Luxembourg
Portfolio Methodology	Substitute Basket + Swap
Sub-Portfolio Manager	DWS Investments UK Ltd
Investment Manager	DWS Investments UK Ltd
Custodian	State Street Bank International GmbH, Luxembourg Branch
All-in fee ¹	0.15% p.a.
Income treatment	Capitalising
Active swap counterparties	Deutsche Bank AG
NAV per Share	EUR 197.38
Total Fund Assets	EUR 11.32 Million
Total Shares Outstanding	57,363.00
Reporting Fund	Yes

¹ Please see additional information / Glossary.

Reference Index key features

The iBoxx € Sovereigns Eurozone AAA Total Return Index aims to reflect the performance of the following market:

- EUR-denominated bonds issued by governments of the Eurozone
- Exposure across the whole yield curve (minimum time to maturity of 1 year)
- AAA rated bonds only
- Minimum amount outstanding of EUR 1 billion per bond

Additional information on the Index and the general methodology behind the Markit iBoxx indices can be found on Markit iBoxx website (www.markit.com).

Key Risks

- —The value of your investment may go down as well as up and past performance does not predict future returns. Investor capital may be at risk up to a total loss.
- —The Fund is exposed to market movements in a single country or region which may be adversely affected by political or economic developments, government action or natural events that do not affect a fund investing in broader markets.
- Bonds are exposed to credit risk and interest rate risk. There is a risk that the bond issuer may be unable to pay interest or repay the bond principal, resulting in your investment suffering a loss. If interest rates rise, typically the value of the bond will fall, which could also affect the value of your investment.
- —The Fund will enter into a derivative with a counterparty. If the counterparty fails to make payments (for example, it becomes insolvent) this may result in your investment suffering a loss.

Listing and trading information							
Exchange	Bloomberg Ticker	Reuters RIC	Trading Currency				
Xetra	XBAT GY	XBAT.DE	EUR				

Cumulative performance figures									
	1 Month	3 Months	6 Months	1 Year	3 Years	Annualised Volatility			
Share Class	0.98%	-1.48%	5.08%	2.09%	-15.52%	4.93%			
Index	0.99%	-1.45%	5.16%	2.24%	-15.17%	4.86%			
Tracking Difference	-0.01%	-0.03%	-0.08%	-0.15%	-0.35%	-			
Tracking Error	0.01%	0.01%	0.01%	0.01%	0.02%	-			

Calendar year performance figure	Calendar year performance figures								
	2019	2020	2021	2022	2023	YTD			
Share Class	2.99%	2.99%	-2.96%	-18.49%	5.64%	-1.48%			
Index	3.15%	3.14%	-2.82%	-18.37%	5.76%	-1.45%			
Tracking Difference	-0.15%	-0.15%	-0.14%	-0.12%	-0.12%	-0.03%			
Tracking Error	0.01%	0.01%	0.01%	0.01%	0.04%	0.01%			

Historical F	erformance
%	
40	4 1
30	
20	A CONTRACTOR OF THE PARTY OF TH
10	Millian Ita
0	W
-10	Fund — Benchmark
Date	Mar12 Mar14 Mar16 Mar18 Mar20 Mar22 Mar24

Source: DWS, Index Provider

Rolling performance figures											
	3/14 - 3/15	3/15 - 3/16	3/16 - 3/17	3/17 - 3/18	3/18 - 3/19	3/19 - 3/20	3/20 - 3/21	3/21 - 3/22	3/22 - 3/23	3/23 - 3/24	Since launch
Share Class	11.75%	0.29%	-0.76%	-0.38%	4.14%	2.88%	-1.63%	-5.71%	-12.24%	2.09%	0.77%
Index	11.92%	0.44%	-0.61%	-0.22%	4.29%	3.03%	-1.48%	-5.57%	-12.14%	2.24%	0.92%
Tracking Difference	-0.16%	-0.15%	-0.15%	-0.16%	-0.16%	-0.15%	-0.15%	-0.14%	-0.10%	-0.15%	-0.16%
Tracking Error	0.03%	0.03%	0.02%	0.11%	0.01%	0.01%	0.01%	0.01%	0.04%	0.01%	0.04%

Past performance does not predict future returns.

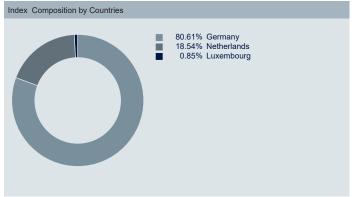


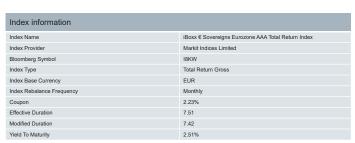
This factsheet is as at 28 March 2024 unless otherwise specified.

Top 10 index constituents							
Security	ISIN	Weight					
BBG01C6SYFN8 GERMANY (FEDERAL REPUBLIC) 33 2.3 2/33	DE000BU2Z007	2.31%					
4% BRD Bundesanleihe 2037	DE0001135275	1.95%					
Republic of Germany 8/46	DE0001102341	1.91%					
Republic of Germany 2/26	DE0001102390	1.90%					
BBG01HB5J1S4 GERMANY (FEDERAL REPUBLIC) 33 2.6 8/33	DE000BU2Z015	1.86%					
2.5% Republic of Germany 07/44	DE0001135481	1.81%					
4,75% Republic of Germany 07/34	DE0001135226	1.80%					
Republic of Germany 8/26	DE0001102408	1.80%					
Republic of Germany 8/27	DE0001102424	1.80%					
BBG01GXHQXB6 GERMANY (FEDERAL REPUBLIC) 28 2.4 10/28	DE000BU25018	1.77%					

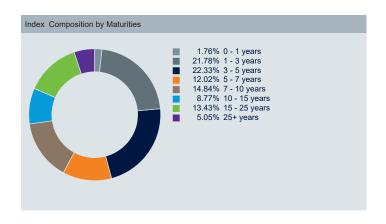
iBoxx € Sovereigns Eurozone AAA Total Return Index

Source: Index provider as at 29 February 2024 Figures may not always add up to 100.00% due to rounding











Further information on Xtrackers

DWS Investments UK Limited 21 Moorfields London EC2Y 9DB United Kingdom

Hotline: +44 (0)20 7547 1747 Website: www.Xtrackers.com E-Mail: Xtrackers@dws.com

Additional Information

A Glossary of Terms is available at Xtrackers.com.

ETF performance is shown on NAV basis, net of fees and index replication costs. Index performance is calculated on a total return basis. Volatility is calculated since launch of the share class.

Disclaimer

This document is intended for information purposes only and does not create any legally binding obligations on the part of DWS Group GmbH & Co. KGaA and/or its affiliates (DWS)

This document is intended for information purposes only and does not create any legally binding obligations on the part of DWS Group GmbH & Co. KGaA and/or its affiliates (DWS). This document has been prepared without consideration of the investment needs, objectives or financial circumstances of any investor. Without limitation, this document does not constitute an offer, an invitation to offer or a recommendation to enter into any transaction.

Before making an investment decision, investors need to consider, with or without the assistance of an investment adviser, whether the investments and strategies described or provided by DWS are appropriate in light of their particular investment needs, objectives and financial circumstances.

Information in this document has been obtained or derived from sources believed be reliable and current. However, accuracy or completeness of the sources cannot be guaranteed.

This document is not directed to, or intended for distribution to or use by, any person or entity who is a citizen or resident of or located in any locality, state, country or other jurisdiction, including the United States, where such distribution, publication, availability or use would be contrary to law or regulation or which would subject DWS to any registration or licensing requirement within such jurisdiction. Persons into whose possession this document may come are required to inform themselves of, and to observe, such restrictions.

Xtrackers II is an undertaking for collective investment in transferable securities (UCITS) in accordance with the applicable laws and regulations and set up as open-ended investment company with variable capital and segregated liability amongst its respective compartments.

Investors must buy and must usually sell shares in Xtrackers UCITS ETFs on a secondary market with the assistance of an intermediary (e.g. a stockbroker) and may incur fees for doing so. In addition, investors may pay more than the current net asset value when buying shares and may receive less than

Any investment decision in relation to a fund should be based solely on the latest version of the prospectus, the audited annual and, if more recent, un-audited semi-annual reports and the Key Investor Information Document (KIID), all of which are available in English upon request to DWS Investment S.A., 2, Boulevard Konrad Adenauer, L-1115 Luxembourg or on www.Xtrackers.com. A summary of investor rights is available at www.etf.dws.com under "About Us – How to Complain?".

PAST PERFORMANCE DOES NOT PREDICT FUTURE RETURNS.

© DWS Investments UK Limited, 2024. Authorised and regulated by the Financial Conduct Authority.

Index Disclaimer

The Index and the trademarks therein are the intellectual property of Markit Indices Limited and/or its licensors ("Markit"), used under license from Markit. The Fund is not sponsored, endorsed, sold or promoted by Markit. Markit has no liability with respect thereto, and makes no express or implied warranties or representations with respect to the accuracy, fitness for a particular purpose or results obtained by using the Index. The full disclaimer can be found in the Fund prospectus.