

This factsheet is as at 28 March 2024 unless otherwise specified.

Xtrackers II EUR Covered Bond Swap UCITS ETF 1C

a sub fund of Xtrackers II

At a Glance

- Exposure to EUR denominated covered bonds
- Investment grade bonds only
- Diversified across countries and across the yield curve

Fund information	
ISIN	LU0820950128
Share class currency	EUR
Fund Currency	EUR
Fund launch date	27 November 2012
Domicile	Luxembourg
Portfolio Methodology	Substitute Basket + Swap
Sub-Portfolio Manager	DWS Investments UK Ltd
Investment Manager	DWS Investments UK Ltd
Custodian	State Street Bank International GmbH, Luxembourg Branch
All-in fee ¹	0.20% p.a.
Income treatment	Capitalising
Active swap counterparties	Deutsche Bank AG
NAV per Share	EUR 140.62
Total Fund Assets	EUR 2.28 Million
Total Shares Outstanding	16,193.00
Reporting Fund	Yes

¹ Please see additional information / Glossary.

Reference Index key features

The MARKIT IBOXX EUR LIQUID COVERED INDEX® aims to reflect the performance of the following market:

- EUR-denominated covered bonds
- Exposure across the whole yield curve (minimum time to maturity of 3 years, bonds with maximum age of 2 years)
- Investment grade only
- Minimum amount outstanding of EUR 1 billion per bond
- Issuer cap of 20%, and issuers with weights above 5% should not represent more than 20% of the index

Additional information on the Index and the general methodology behind the Markit iBoxx indices can be found on Markit iBoxx website (www.markit.com).

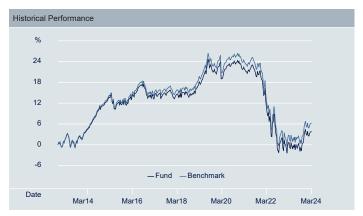
Kev Risks

- —The value of your investment may go down as well as up and past performance does not predict future returns. Investor capital may be at risk up to a total loss.
- Bonds are exposed to credit risk and interest rate risk. There is a risk that the bond issuer may be unable to pay interest or repay the bond principal, resulting in your investment suffering a loss. If interest rates rise, typically the value of the bond will fall, which could also affect the value of your investment.
- —The Fund will enter into a derivative with a counterparty. If the counterparty fails to make payments (for example, it becomes insolvent) this may result in your investment suffering a loss.

Listing and trading information			
Exchange	Bloomberg Ticker	Reuters RIC	Trading Currency
Xetra	XLIQ GY	XLIQ.DE	EUR

Cumulative performance figures										
	1 Month	3 Months	6 Months	1 Year	3 Years	Annualised Volatility				
Share Class	1.09%	-0.27%	5.04%	4.09%	-14.79%	3.65%				
Index	1.10%	-0.22%	5.15%	4.30%	-14.27%	3.52%				
Tracking Difference	-0.01%	-0.05%	-0.10%	-0.21%	-0.52%	-				
Tracking Error	0.01%	0.01%	0.01%	0.01%	0.01%	-				

Calendar year performance figures									
	2019	2020	2021	2022	2023	YTD			
Share Class	4.68%	2.87%	-3.49%	-17.80%	5.89%	-0.27%			
Index	4.89%	3.08%	-3.29%	-17.63%	6.11%	-0.22%			
Tracking Difference	-0.21%	-0.21%	-0.19%	-0.17%	-0.22%	-0.05%			
Tracking Error	0.01%	0.01%	0.01%	0.01%	0.01%	0.01%			



Source: DWS, Index Provider

Rolling performance figures											
	3/14 - 3/15	3/15 - 3/16	3/16 - 3/17	3/17 - 3/18	3/18 - 3/19	3/19 - 3/20	3/20 - 3/21	3/21 - 3/22	3/22 - 3/23	3/23 - 3/24	Since launch
Share Class	9.12%	0.35%	0.04%	0.44%	2.90%	1.69%	1.52%	-8.50%	-10.54%	4.09%	0.36%
Index	9.33%	0.55%	0.24%	0.64%	3.11%	1.90%	1.73%	-8.32%	-10.35%	4.30%	0.56%
Tracking Difference	-0.21%	-0.20%	-0.20%	-0.21%	-0.21%	-0.20%	-0.21%	-0.18%	-0.18%	-0.21%	-0.21%
Tracking Error	0.01%	0.01%	1.87%	0.01%	0.01%	0.01%	0.01%	0.01%	0.01%	0.01%	0.56%

Past performance does not predict future returns.

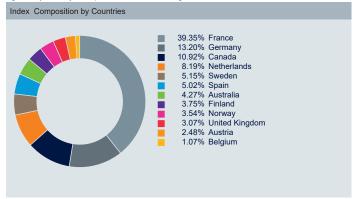


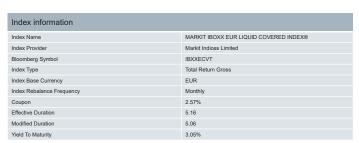
This factsheet is as at 28 March 2024 unless otherwise specified.

Top 10 index constituents								
Security	ISIN	Weight						
BBG016594SW9 TORONTO DOMINION BANK COVERED REGS 03/27 0.864 3/27	XS2461741212	1.32%						
BBG01C94WG67 BANK OF NOVA SCOTIA 28 3.25 1/28	XS2576390459	1.27%						
BBG019FQ4JM5 BANCO SANTANDER SA 27 2.375 9/27	ES0413900848	1.25%						
BBG01G4DT2L1 BPCE SFH SOCIETE DE FI COVERED REGS 04/28 3.25 4/28	FR001400H8X1	1.16%						
BBG01F5R14B8 ING BANK NV COVERED REGS 02/33 3 2/33	XS2585966505	1.15%						
BBG019XNM052 CAISSE REFINANCE L HABIT COVERED REGS 04/28 2.75 4/28	FR001400D5T9	1.05%						
COMPAGNIE DE FINANCEMENT FONCIER S/16.09.31	FR001400GI73	1.02%						
BBG01F7PFDG0 CM-CIC COVERED BONDS 27 3.125 6/27	FR001400FZ24	1.01%						
BBG01C95BCN7 BPCE SFH - SOCIETE DE FI 27 3.125 7/27	FR001400F5R1	1.00%						
BBG01GXHZRR2 UNICREDITSPA 1/27	IT0005549362	0.99%						

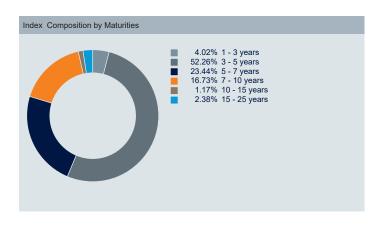
MARKIT IBOXX EUR LIQUID COVERED INDEX®

Source: Index provider as at 29 February 2024 Figures may not always add up to 100.00% due to rounding











Further information on Xtrackers

DWS Investments UK Limited 21 Moorfields London EC2Y 9DB United Kingdom

Hotline: +44 (0)20 7547 1747 Website: www.Xtrackers.com E-Mail: Xtrackers@dws.com

Additional Information

A Glossary of Terms is available at Xtrackers.com.

ETF performance is shown on NAV basis, net of fees and index replication costs. Index performance is calculated on a total return basis. Volatility is calculated since launch of the share class.

Disclaimer

This document is intended for information purposes only and does not create any legally binding obligations on the part of DWS Group GmbH & Co. KGaA and/or its affiliates (DWS)

This document is intended for information purposes only and does not create any legally binding obligations on the part of DWS Group GmbH & Co. KGaA and/or its affiliates (DWS). This document has been prepared without consideration of the investment needs, objectives or financial circumstances of any investor. Without limitation, this document does not constitute an offer, an invitation to offer or a recommendation to enter into any transaction.

Before making an investment decision, investors need to consider, with or without the assistance of an investment adviser, whether the investments and strategies described or provided by DWS are appropriate in light of their particular investment needs, objectives and financial circumstances.

Information in this document has been obtained or derived from sources believed be reliable and current. However, accuracy or completeness of the sources cannot be guaranteed.

This document is not directed to, or intended for distribution to or use by, any person or entity who is a citizen or resident of or located in any locality, state, country or other jurisdiction, including the United States, where such distribution, publication, availability or use would be contrary to law or regulation or which would subject DWS to any registration or licensing requirement within such jurisdiction. Persons into whose possession this document may come are required to inform themselves of, and to observe, such restrictions.

Xtrackers II is an undertaking for collective investment in transferable securities (UCITS) in accordance with the applicable laws and regulations and set up as open-ended investment company with variable capital and segregated liability amongst its respective compartments.

Investors must buy and must usually sell shares in Xtrackers UCITS ETFs on a secondary market with the assistance of an intermediary (e.g. a stockbroker) and may incur fees for doing so. In addition, investors may pay more than the current net asset value when buying shares and may receive less than

Any investment decision in relation to a fund should be based solely on the latest version of the prospectus, the audited annual and, if more recent, un-audited semi-annual reports and the Key Investor Information Document (KIID), all of which are available in English upon request to DWS Investment S.A., 2, Boulevard Konrad Adenauer, L-1115 Luxembourg or on www.Xtrackers.com. A summary of investor rights is available at www.etf.dws.com under "About Us – How to Complain?".

PAST PERFORMANCE DOES NOT PREDICT FUTURE RETURNS.

© DWS Investments UK Limited, 2024. Authorised and regulated by the Financial Conduct Authority.

Index Disclaimer

The Index and the trademarks therein are the intellectual property of Markit Indices Limited and/or its licensors ("Markit"), used under license from Markit. The Fund is not sponsored, endorsed, sold or promoted by Markit. Markit has no liability with respect thereto, and makes no express or implied warranties or representations with respect to the accuracy, fitness for a particular purpose or results obtained by using the Index. The full disclaimer can be found in the Fund prospectus.