

This factsheet is as at 28 March 2024 unless otherwise specified.

# Xtrackers II ESG Global Aggregate Bond UCITS ETF 1D

- Exposure to treasuries, government-related, corporate and securitised bonds
- Fixed-rate, investment grade bonds only with at least USD 500mn par amount
- Index excludes bonds from issuers involved in certain business activities and issuers with a "red" MSCI ESG Controversy Score
- Currency hedged share class(es) available

Fund information	
ISIN	LU0942970103
Share class currency	USD
Fund Currency	USD
Fund launch date	06 March 2014
Share class launch date	06 March 2014
Domicile	Luxembourg
Portfolio Methodology	Direct Replication
Sub-Portfolio Manager	DWS Investments UK Ltd
Investment Manager	DWS Investment GmbH
Custodian	State Street Bank International GmbH, Luxembourg Branch
All-in fee <sup>1</sup>	0.10% p.a.
Income treatment	Distribution
NAV per Share	USD 38.65
Total Fund Assets	USD 678.06 Million
Total Shares Outstanding	5.64 Million
Reporting Fund	Yes

Please see additional information / Glossary

## Reference Index key features

The Bloomberg MSCI Global Aggregate Sustainable and SRI Currency Neutral Index aims to reflect the performance of the following market:

- Treasury, government-related, corporate and securitised bonds
   Broadly diversified exposure including bonds issued in both developed and emerging markets in one of the eligible currencies

- one of the eligible currencies
   Bonds with maturities of at least 1 year
   Only bonds issued by companies with a MSCI ESG rating of BBB or above and a MSCI ESG
  Controversy score of 1 or above are included
   Bonds issued by companies involved in the following business lines/activities are excluded:
  Alcohol, Tobacco, Gambling, Adult Entertainment, Genetically Modified Organisms (GMO), Nuclear
  Power, Civilian Firearms, Conventional Weapons, Nuclear Weapons, Controversial Weapons and
  certain Military Weapons as further described in the index exclusion rules
   Currency, Sector and Maturity Neutral Reweighting
  Additional information on the Index and the general methodology behind the Bloomberg indices
  can be found on Bloomberg index website (https://www.bloombergindices.com/)
- can be found on Bloomberg index website (https://www.bloombergindices.com/).

- -The value of your investment may go down as well as up and past performance does not predict future returns. Investor capital may be at risk up to a total loss.
- The Fund is exposed to the currency markets which may be highly volatile. Large price swings can occur in such markets within very short periods and may result in your investment suffering a loss.
- The Fund is exposed to less economically developed economies (known as emerging markets) which involve greater risks than well developed economies. Political unrest and economic downturn may be more likely and will affect the
- Bonds are exposed to credit risk and interest rate risk. There is a risk that the bond issuer may be unable to pay interest or repay the bond principal, resulting in your investment suffering a loss. If interest rates rise, typically the value of the bond will fall, which could also affect the value of your investment.

Listing and trading information						
Exchange	Bloomberg Ticker	Reuters RIC	Trading Currency			
Xetra	XBAG GY	XBAG.DE	EUR			
London Stock Exchange	XBAG LN	XBAG.L	GBp			
SIX Swiss Exchange	XBAG SW	XBAG.S	USD			
Italian Stock Exchange	XBAG IM	XBAG.MI	EUR			

Cumulative performance figures								
	1 Month	3 Months	6 Months	1 Year	3 Years	Annualised Volatility		
Share Class	0.62%	-2.39%	5.87%	0.18%	-14.71%	5.49%		
Index	0.65%	-2.35%	5.94%	0.34%	-	5.36%		
Tracking Difference	-0.03%	-0.03%	-0.07%	-0.16%	-	-		
Tracking Error	0.08%	0.09%	0.09%	0.14%	-	-		

Calendar year performance figures							
	2019	2020	2021	2022	2023	YTD	
Share Class	6.93%	9.03%	-4.85%	-17.08%	5.77%	-2.39%	
Index	-	-	-	-	5.92%	-2.35%	
Tracking Difference	-	-	-	-	-0.15%	-0.03%	
Tracking Error	-	-	-	-	0.14%	0.09%	



Source: DWS Index Provider

\*Restructuring event(s): 24 March 2022 to date Index: Bloomberg MSCI Global Aggregate Sustainable and SRI Currency Neutral Index | Performance shown: ETF NAV (USD) vs index (USD).

06 March 2014 to 24 March 2022 Index: Bloomberg Global Aggregate Bond Index (USD) | Performance shown: ETF NAV (USD) vs index (USD).

Index performance, Tracking Error and Tracking Difference calculations were reset on 24 March 2022.

Rolling performance figures											
	3/14 - 3/15	3/15 - 3/16	3/16 - 3/17	3/17 - 3/18	3/18 - 3/19	3/19 - 3/20	3/20 - 3/21	3/21 - 3/22	3/22 - 3/23		Since launch
Share Class	-3.95%	4.23%	-2.21%	6.70%	-0.53%	4.04%	4.52%	-6.75%	-8.70%	0.18%	-0.35%
Index	-	-	-	-	-	-	-	-	-8.56%	0.34%	-
Tracking Difference	-	-	-	-	-	-	-	-	-0.14%	-0.16%	-
Tracking Error	-	-	-	-	-	-	-	-	0.11%	0.14%	-

Past performance does not predict future returns.



This factsheet is as at 28 March 2024 unless otherwise specified.

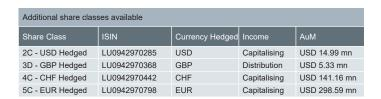
Top 10 ETF constituents						
Security	ISIN	Weight				
BBG00WHMH2P2 T 0.625 08/15/30 8/30	US91282CHC82	0.32%				
BBG01JZY4GQ6 UNITED STATES TREAS NTS 11/33	US91282CJJ18	0.24%				
DEUTSCHE GLOBAL LIQUIDITY SERI	IE00BYQNZ507	0.23%				
BBG01HQWRSG4 UNITED STATES TREAS 03875 33 8/33	US91282CHT18	0.22%				
TREASURY NOTE/15.02.33	US91282CGM73	0.20%				
BBG01920ZBH5 US TREASURY N/B 8/32	US91282CFF32	0.18%				
BBG0152KF7T7 United States of America 2/32	US91282CDY49	0.18%				
BBG01BC373F4 US TREASURY NOTES 32 4.0 11/32	US91282CFV81	0.18%				
BBG0121BH241 T 1.25 08/15/31 8/31	US91282CCS89	0.18%				
BBG01773LMG0 UNITED STATES TREAS 02875 32 5/32	US91282CEP23	0.16%				

ETF Fundamentals	
ETF Yield To Maturity	3.86%
ETF Yield To Worst	3.85%
ETF Effective Duration	6.70
ETF Modified Duration	6.70
Number of Securities in the Fund	5,014

Source: DWS

Index information	
Index Name	Bloomberg MSCI Global Aggregate Sustainable and SRI Currency Neutral Index
Index Provider	Bloomberg Finance L.P.
Bloomberg Symbol	I36000US
Index Type	Total Return Net
Index Base Currency	USD
Index Rebalance Frequency	Monthly

Source: Index Provider



### **Further information on Xtrackers**

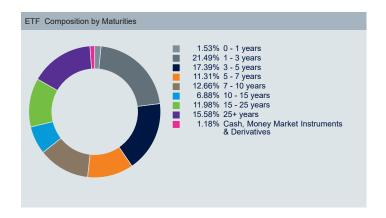
DWS Investments UK Limited 21 Moorfields London EC2Y 9DB United Kingdom

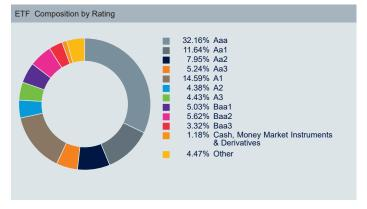
Hotline: +44 (0)20 7547 1747 Website: www.Xtrackers.com E-Mail: Xtrackers@dws.com

### **ESG Global Aggregate Bond UCITS ETF**

Source: DWS; Moody's Figures may not always add up to 100.00% due to rounding







### **Additional Information**

A Glossary of Terms is available at Xtrackers.com.

ETF performance is shown on NAV basis, net of fees and index replication costs. ETF performance includes reinvested dividends. Index performance is calculated on a total return basis. On restructuring event dates, index values are re-based to match the index level of the previous index. Volatility is calculated since launch of the share class.

This document is intended for information purposes only and does not create any legally binding obligations on the part of DWS Group GmbH & Co. KGaA and/or its affiliates (DWS).

This document has been prepared without consideration of the investment needs, objectives or financial circumstances of any investor. Without limitation, this document does not constitute an offer, an invitation

to offer or a recommendation to enter into any transaction.

Before making an investment decision, investors need to consider, with or without the assistance of an investment adviser, whether the investments and strategies described or provided by DWS are appropriate in light of their particular investment needs, objectives and financial circumstances.

Information in this document has been obtained or derived from sources believed to be reliable and current. However, accuracy or completeness of the sources cannot be guaranteed.

Information in this document has been obtained or derived from sources believed to be reliable and current. However, accuracy or completeness of the sources cannot be guaranteed. This document is not directed to, or intended for distribution to or use by, any person or entity who is a citizen or resident of or located in any locality, state, country or other jurisdiction, including the United States, where such distribution, publication, availability or use would be contrary to law or regulation or which would subject DWS to any registration or licensing requirement within such jurisdiction, publication, availability or use would be contrary to law or regulation or which would subject DWS to any registration or licensing requirement within such jurisdiction. Persons into whose possession this document may come are required to inform themselves of, and to observe, such restrictions.

Xtrackers II is an undertaking for collective investment in transferable securities (UCITS) in accordance with the applicable laws and regulations and set up as open-ended investment company with variable capital and segregated liability amongst its respective compartments.

Investors must buy and must usually sell shares in Xtrackers UCITS ETFs on a secondary market with the assistance of an intermediary (e.g. a stockbroker) and may incur fees for doing so. In addition, investors may pay more than the current net asset value when buying shares and may receive less than the current net asset value when selling them. Before making any investment decision, investors should refer to the Risk Factors in the Prospectus and Key Investor Information Document.

Tax treatment of the Xtrackers UCITS ETFs depends on the individual circumstances of each investor.

Xtrackers II is incorporated in the Grand Duchy of Luxembourg, is registered with the Luxembourg Trade and Companies' Register under number B-124.284 and has its registered office at 49, avenue J.F. Kennedy, L-1855 Luxembourg. DWS Investment S.A. acts as the management company of Xtra

© DWS Investments UK Limited, 2024. Authorised and regulated by the Financial Conduct Authority.

"Bloomberg®" and Bloomberg MSCI Global Aggregate Sustainable and SRI Currency Neutral Index are service marks of Bloomberg Finance L.P. and its affiliates, including Bloomberg Index Services Limited ("BISL"), the administrator of the index (collectively, "Bloomberg") and have been licensed for use for certain purposes by Xtrackers II. Bloomberg is not affiliated with Xtrackers II, and Bloomberg does not approve, endorse, review, or recommend ESG Global Aggregate Bond UCITS ETF. Bloomberg does not guarantee the timeliness, accurateness, or completeness of any data or information relating to ESG Global Aggregate Bond UCITS ETF.