N/S **Xtrackers**

This factsheet is as at 28 March 2024 unless otherwise specified.

Xtrackers II Global Inflation-Linked Bond UCITS ETF 1D - EUR Hedged a sub fund of Xtrackers II

At a Glance

- Direct investment global inflation-linked bonds
- Investment grade bonds only
- EUR hedged share class
- EUR, USD, CHF and GBP hedged share class available

Fund information	
ISIN	LU0962078753
Share class currency	EUR
Fund Currency	EUR
Fund launch date	08 June 2007
Share class launch date	28 October 2013
Domicile	Luxembourg
Portfolio Methodology	Direct Replication
Sub-Portfolio Manager	DWS Investments UK Ltd
Investment Manager	DWS Investment GmbH
Custodian	State Street Bank International GmbH, Luxembourg Branch
All-in fee1	0.20% p.a.
Income treatment	Distribution
Currency Hedging	Yes
NAV per Share	EUR 191.90
Total Fund Assets	EUR 1.08 Billion
Total Shares Outstanding	810,521.00
Reporting Fund	Yes
Annual security lending return ²	0.0672%

¹ Please see additional information / Glossary.
² Based on annual revenue from securities lending divided by average fund AuM over the past year or since the fund started securities lending (if less than one year ago)

Listing and trading information							
Exchange	Bloomberg Ticker	Reuters RIC	Trading Currency				
Xetra	XGII GY	XGII.DE	EUR				
Italian Stock Exchange	XGII IM	XGI.MI	EUR				

Cumulative performance figures								
	1 Month	3 Months	6 Months	1 Year	3 Years	Annualised Volatility		
Hedged Share Class	1.11%	-0.92%	4.58%	-1.81%	-12.09%	6.79%		
Unhedged Share Class	1.26%	0.62%	4.21%	-0.02%	-6.27%	7.89%		
Index	1.32%	0.69%	4.28%	0.05%	-5.79%	7.16%		
Tracking Difference	-0.06%	-0.07%	-0.07%	-0.08%	-0.48%	-		
Tracking Error	0.22%	0.15%	0.20%	0.30%	0.42%	-		

Calendar year performance figures

Н υ h Т Т

	2019	2020	2021	2022	2023	YTD
Hedged Share Class	4.83%	8.10%	4.34%	-19.04%	2.01%	-0.92%
Unhedged Share Class	9.87%	3.04%	10.64%	-16.88%	1.83%	0.62%
Index	10.07%	3.25%	10.95%	-16.74%	1.91%	0.69%
Tracking Difference	-0.21%	-0.20%	-0.31%	-0.14%	-0.07%	-0.07%
Tracking Error	0.22%	0.16%	0.36%	0.56%	0.31%	0.15%

Reference Index key features

The Bloomberg World Government Inflation-Linked Bond Index aims to reflect the performance of the following market:

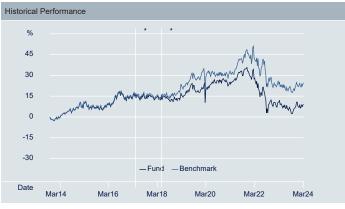
- Inflation-linked bonds issued by governments of developed countries
- Exposure across the whole yield curve (minimum time to maturity of 1 year) - Investment grade bonds only

- Minimum issuer size of USD 2 billion (USD 4 billion for markets entering the index)

Additional information on the Index and the general methodology behind the Bloombergindices can be found on Bloombergindex website (https://www. bloombergindices.com/).

Key Risks

- -The value of your investment may go down as well as up and past performance does not predict future returns. Investor capital may be at risk up to a total loss.
- The Fund will use financial contracts (known as derivatives) to try to reduce the effect of currency fluctuations between the currency of its assets and the currency of the shares. This may not be effective and may prevent the Fund from benefitting from an increase in value of (or expose a Fund to the decrease in value of) a particular currency.
- Bonds are exposed to credit risk and interest rate risk. There is a risk that the bond issuer may be unable to pay interest or repay the bond principal, resulting in your investment suffering a loss. If interest rates rise, typically the value of the bond will fall, which could also affect the value of your investment.



Source: DWS Index Provider

*Restructuring event(s): 17 May 2018 to date Index: Bloomberg World Government Inflation-Linked Bond Index | Performance shown: ETF NAV (EUR) vs index (EUR). While the new benchmark is unhedged, the investment objective of the share class is unchanged and it continues to hedge currency risk. The performance of a currency hedged share class may differ significantly from the performance of the index which is unhedged.

24 April 2017 to 17 May 2018 Index: Bloomberg Barclays World Government Inflation-Linked Bond Index EUR hedged | Performance shown: ETF NAV (EUR) vs index (EUR). For further details on previous restructuring events please refer to the Notice to Shareholders on our website etf.dws.com or contact us.

The Index performance, Tracking Error and Tracking Difference calculations are based on the unhedged index and the unhedged share class of the same sub fund, Xtrackers II Global Inflation-Linked Bond UCITS ETF, 5C for all periods.

	3/14 - 3/15	3/15 - 3/16	3/16 - 3/17	3/17 - 3/18	3/18 - 3/19	3/19 - 3/20	3/20 - 3/21	3/21 - 3/22	3/22 - 3/23	3/23 - 3/24	Since Iaunch
Hedged Share Class	9.60%	-0.51%	4.68%	0.55%	0.77%	1.88%	5.05%	3.86%	-13.80%	-1.81%	0.83%
Unhedged Share Class	27.45%	-5.06%	6.77%	-5.48%	7.45%	3.75%	3.81%	7.53%	-12.82%	-0.02%	2.75%
Index	-	-	-	-	7.62%	3.98%	4.05%	7.76%	-12.62%	0.05%	-
Tracking Difference	-	-	-	-	-0.17%	-0.23%	-0.23%	-0.23%	-0.19%	-0.08%	-
Tracking Error	-	-	-	-	0.20%	0.22%	0.18%	0.39%	0.54%	0.30%	-

Past performance does not predict future returns.

THINK ETF. THINK X.

NWS Xtrackers

United States Treasury Inflation Indexed Bond 1/26

United States Treasury Inflation Indexed Bond 7/25 BBG014KBX792 UNITED STATES TREAS 00125 32 1/32

BBG011VCVV48 TREASURY (CPI) NOTE 7/31

United States Treasury Inflation Indexed Bond 1/27

BBG018TGXX14 iSHARES TIPS BOND ETF 7/32

BBG00YXS3FZ2 WI TREASURY (CPI) NOTE 1/31

BBG01HFTNR60 TREASURY (CPI) NOTE 7/33

BBG01CBQT386 UNITED STATES TREAS 01125 33 1/33

Top 10 ETF constituents

TREASURY (CPI) NOTE 7/30

ETF Fundamentals ETF Yield To Maturity

ETF Yield To Worst ETF Effective Duration

Source: DWS

ETF Modified Duration

Number of Securities in the Fund

Security

This factsheet is as at 28 March 2024 unless otherwise specified.

ISIN

US912828N712 1.71%

US912828XL95 1.69%

US91282CDX65 1.60%

US91282CGK18 1.56%

US91282CCM10 1.54%

US912828V491 1.53%

US91282CEZ05 1.50%

US912828ZZ63 1.48%

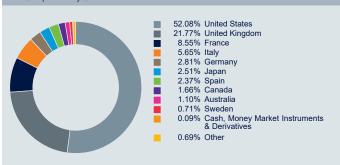
US91282CBF77 1.48%

US91282CHP95 1.48%

Global Inflation-Linked Bond UCITS ETF

Source: DWS; Moody's Figures may not always add up to 100.00% due to rounding

ETF Composition by Countries



ETF Composition by Maturities

ETF Composition by Rating



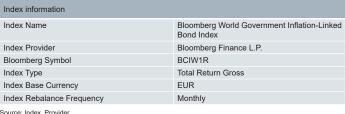
58.72% Aaa 0.31% Aa1

9.99% Aa2

20.33% Aa3 2.51% A1

0.14% A2 2.23% Baa1 0.35% Baa2 5.29% Baa3

0.03% Unknown 0.09% Cash, Money Market Instruments & Derivatives



3 90% 1.53%

9 23

9.21

202

Source: Index Provider

Additional share classes available							
Share Class	ISIN	Currency Hedged	Income	AuM			
1C - EUR Hedged	LU0290357929	EUR	Capitalising	EUR 506.38 mn			
2C - USD Hedged	LU0641007009	USD	Capitalising	EUR 46.32 mn			
3D - GBP Hedged	LU0641007264	GBP	Distribution	EUR 210.44 mn			
4D - CHF Hedged	LU0641007421	CHF	Distribution	EUR 39.81 mn			
5C	LU0908508814	-	Capitalising	EUR 120.22 mn			

Further information on Xtrackers

DWS Investments UK Limited 21 Moorfields London EC2Y 9DB United Kingdom

Additional Information

A Glossary of Terms is available at Xtrackers.com.

ETF performance is shown on NAV basis, net of fees and index replication costs. ETF performance includes reinvested dividends. Index performance is calculated on a total return basis. The performance of currency hedged share classes may differ significantly from the performance of the index which is unhedged. Unhedged share class fees may vary from hedged share class fees. On restructuring event dates, index values are re-based to match the index level of the previous index. Volatility is calculated since launch of the share class.

Disclaimer

This document is intended for information purposes only and does not create any legally binding obligations on the part of DWS Group GmbH & Co. KGaA and/or its affiliates (DWS). This document has been prepared without consideration of the investment needs, objectives or financial circumstances of any investor. Without limitation, this document does not constitute an offer, an invitation to offer

or a recommendation to enter into any transaction. Before making an investment decision, investors need to consider, with or without the assistance of an investment adviser, whether the investments and strategies described or provided by DWS are appropriate in light

Before making an investment decision, investors need to consider, with or without the assistance of an investment adviser, whether the investments and strategies described or provided by DWS are appropriate in light of their particular investment needs, objectives and financial circumstances. This document has been obtained or derived from sources believed to be reliable and current. However, accuracy or completeness of the sources cannot be guaranteed. This document has been obtained or derived from sources believed to be reliable and current. However, accuracy or completeness of the sources cannot be guaranteed. This document has been obtained or derived from sources believed to be reliable and current. However, accuracy or completeness of the sources cannot be guaranteed. This document has been obtained or derived from sources believed to be reliable and current. However, accuracy or completeness of the sources cannot be guaranteed. This document has been publication, availability or use would be contrary to law or regulation or which would subject DWS to any registration or licensing requirement within such jurisdiction not currently met within such jurisdiction. Persons into whose possession this document may come are required to inform themselves of, and to observe, such restrictions. Xtrackers II is an undertaking for collective investment in transferable securities (UCITS) in accordance with the applicable laws and regulations and set up as open-ended investment company with variable capital and segregated liability amongst its respective compartments. Investors must buy and must usually sell shares in Xtrackers UCITS ETFs on a secondary market with the assistance of an intermediary (e.g. a stockbroker) and may incur fees for doing so. In addition, investors may pay more than the current net asset value when buying shares and may receive less than the current net asset value when selling them. Before making any investment decision, investors should refer to the Risk Factors in the Prospectus and Key Inv

PAST PERFORMANCE DOES NOT PREDICT FUTURE RETURNS.
 DWS Investments UK Limited, 2024. Authorised and regulated by the Financial Conduct Authority

Index Disclaimer

"Bloomberg®" and Bloomberg World Government Inflation-Linked Bond Index are service marks of Bloomberg Finance L.P. and its affiliates, including Bloomberg Index Services Limited ("BISL"), the administrator of the index (collectively, "Bloomberg") and have been licensed for use for certain purposes by Xtrackers II. Bloomberg is not affiliated with Xtrackers II, and Bloomberg does not approve, endorse, review, or recommend Global Inflation-Linked Bond UCITS ETF. Bloomberg does not guarantee the timeliness, accurateness, or completeness of any data or information relating to Global Inflation-Linked Bond UCITS ETF.

THINK ETF. THINK X.

Hotline: +44 (0)20 7547 1747 Website: www.Xtrackers.com E-Mail: Xtrackers@dws.com