

This factsheet is as at 28 March 2024 unless otherwise specified.

Xtrackers II EUR High Yield Corporate Bond 1-3 Swap UCITS ETF 1D

a sub fund of Xtrackers II

At a Glance

- Exposure to EUR denominated corporate bonds
- High yield bonds only
- Broadly diversified across issuers

Fund information				
ISIN	LU1109939865			
Share class currency	EUR			
Fund Currency	EUR			
Fund launch date	08 January 2015			
Domicile	Luxembourg			
Portfolio Methodology	Substitute Basket + Swap			
Sub-Portfolio Manager	DWS Investments UK Ltd			
Investment Manager	DWS Investments UK Ltd			
Custodian	State Street Bank International GmbH, Luxembourg Branch			
All-in fee ¹	0.25% p.a.			
Income treatment	Distribution			
Active swap counterparties	Deutsche Bank AG, Goldman Sachs International, Société Générale			
NAV per Share	EUR 8.38			
Total Fund Assets	EUR 87.61 Million			
Total Shares Outstanding	10.45 Million			
Reporting Fund	Yes			

¹ Please see additional information / Glossary.

Reference Index key features

The Markit iBoxx EUR Liquid High Yield 1-3 Index aims to reflect the performance of the following market:

- EUR-denominated corporate bonds
- Sub Investment grade bonds only, minimum rating of CCC
- Bonds with maturities between 1 and 3 years and of at least 2 years for new entries
- Bonds with a maximum original time to maturity of 10.5 years
- Minimum amount outstanding of EUR 250 million per bond
- Issuer cap of 3%

Additional information on the Index and the general methodology behind the Markit iBoxx indices can be found on Markit iBoxx website (www.markit.com).

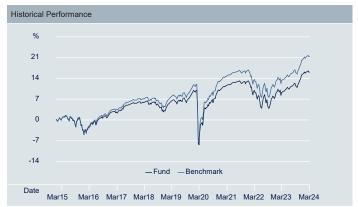
Kev Risks

- —The value of your investment may go down as well as up and past performance does not predict future returns. Investor capital may be at risk up to a total loss.
- Bonds are exposed to credit risk and interest rate risk. There is a risk that the bond issuer may be unable to pay interest or repay the bond principal, resulting in your investment suffering a loss. If interest rates rise, typically the value of the bond will fall, which could also affect the value of your investment.
- —The Fund will enter into a derivative with a counterparty. If the counterparty fails to make payments (for example, it becomes insolvent) this may result in your investment suffering a loss.
- —The Fund invests in non-investment grade bonds which generally have a higher risk of default and are more susceptible to market fluctuations. This could adversely affect the value of your investment.

Listing and trading information			
Exchange	Bloomberg Ticker	Reuters RIC	Trading Currency
Xetra	XHY1 GY	XHY1.DE	EUR
Italian Stock Exchange	XHY1 IM	XHY1.MI	EUR

Cumulative performance figures						
	1 Month	3 Months	6 Months	1 Year	3 Years	Annualised Volatility
Share Class	-0.08%	0.74%	3.73%	6.24%	4.11%	3.16%
Index	-0.02%	0.96%	4.20%	7.08%	5.74%	3.08%
Tracking Difference	-0.06%	-0.22%	-0.47%	-0.84%	-1.63%	-
Tracking Error	0.06%	0.04%	0.04%	0.04%	0.03%	-

Calendar year performance figures						
	2019	2020	2021	2022	2023	YTD
Share Class	5.80%	0.77%	2.62%	-4.82%	7.32%	0.74%
Index	6.16%	1.71%	3.17%	-4.48%	8.01%	0.96%
Tracking Difference	-0.37%	-0.94%	-0.55%	-0.34%	-0.68%	-0.22%
Tracking Error	0.02%	0.06%	0.02%	0.02%	0.03%	0.04%



Source: DWS. Index Provider

Rolling performance figures										
	3/15 - 3/16	3/16 - 3/17	3/17 - 3/18	3/18 - 3/19	3/19 - 3/20	3/20 - 3/21	3/21 - 3/22	3/22 - 3/23	3/23 - 3/24	Since launch
Share Class	-2.64%	4.82%	3.48%	0.25%	-10.86%	17.84%	-1.50%	-0.51%	6.24%	1.66%
Index	-2.30%	5.19%	3.84%	0.61%	-10.54%	19.06%	-1.05%	-0.20%	7.08%	2.15%
Tracking Difference	-0.34%	-0.36%	-0.36%	-0.35%	-0.32%	-1.22%	-0.45%	-0.31%	-0.84%	-0.57%
Tracking Error	0.28%	0.03%	0.02%	0.02%	0.02%	0.06%	0.01%	0.02%	0.04%	0.10%

Past performance does not predict future returns.



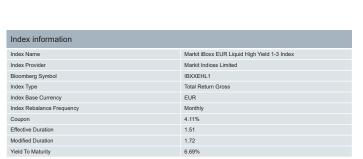
This factsheet is as at 28 March 2024 unless otherwise specified.

Top 10 index constituents					
Security	ISIN	Weight			
BBG01B4XQ570 NIDDA HEALTHCARE HOLDING SR SECURED REGS 08/26 7.5 8/26	XS2550063478	1.31%			
BBG00ZQRYFJ3 DOUGLAS GMBH 04/26 6 4/26	XS2326497802	1.20%			
TECHEM VERWALTUNGSGESELLSCHAFT	XS2090816526	1.03%			
BBG012V24DG5 ILIAD HOLDING SAS 10/26	XS2397781357	1.00%			
COMMERZBANK AG 03/26 EUR51735	DE000CZ40LD5	0.91%			
Faurecia SA 6/25	XS1785467751	0.90%			
SUMMER BC HOLDCO B SARL 10/26 5.75	XS2067263850	0.90%			
BBG016FVG2N3 CELLNEX FINANCE CO SA 4/26	XS2465792294	0.88%			
Grifols SA 5/25	XS1598757760	0.88%			
BBG00Y6RKWS6 RENAULT SA 5/26	FR0014000NZ4	0.88%			

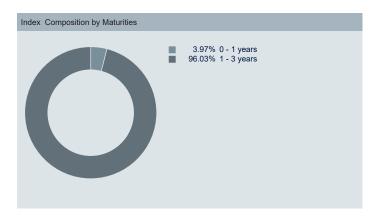
Markit iBoxx EUR Liquid High Yield 1-3 Index

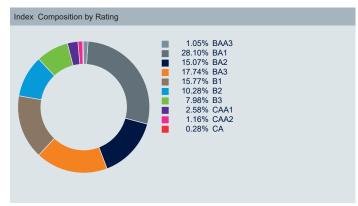
Source: Index provider as at 29 February 2024 Figures may not always add up to 100.00% due to rounding

Index Composition by Countries	
	18.80% France 14.05% Italy 12.62% Germany 8.89% Luxembourg 8.62% Netherlands 8.23% United Kingdom 7.67% United States 6.95% Spain 2.95% Sweden 1.86% Ireland 1.84% Japan 7.52% Other



Source: Index Provider





Further information on Xtrackers

DWS Investments UK Limited 21 Moorfields London EC2Y 9DB United Kingdom

Hotline: +44 (0)20 7547 1747 Website: www.Xtrackers.com E-Mail: Xtrackers@dws.com

Additional Information

A Glossary of Terms is available at Xtrackers.com.

ETF performance is shown on NAV basis, net of fees and index replication costs. ETF performance includes reinvested dividends. Index performance is calculated on a total return basis. Volatility is calculated since launch of the share class.

This document is intended for information purposes only and does not create any legally binding obligations on the part of DWS Group GmbH & Co. KGaA and/or its affiliates (DWS)

This document is intended for information purposes only and does not create any legally binding obligations on the part of DWS Group GmbH & Co. KGaA and/or its affiliates (DWS). This document has been prepared without consideration of the investment needs, objectives or financial circumstances of any investor. Without limitation, this document does not constitute an offer, an invitation to offer or a recommendation to enter into any transaction.

Before making an investment decision, investors need to consider, with or without the assistance of an investment adviser, whether the investments and strategies described or provided by DWS are appropriate in light of their particular investment needs, objectives and financial circumstances.

Information in this document has been obtained or derived from sources believed be reliable and current. However, accuracy or completeness of the sources cannot be guaranteed.

This document is not directed to, or intended for distribution to or use by, any person or entity who is a citizen or resident of or located in any locality, state, country or other jurisdiction, including the United States, where such distribution, publication, availability or use would be contrary to law or regulation or which would subject DWS to any registration or licensing requirement within such jurisdiction. Persons into whose possession this document may come are required to inform themselves of, and to observe, such restrictions.

Xtrackers II is an undertaking for collective investment in transferable securities (UCITS) in accordance with the applicable laws and regulations and set up as open-ended investment company with variable capital and segregated liability amongst its respective compartments.

Investors must buy and must usually sell shares in Xtrackers UCITS ETFs on a secondary market with the assistance of an intermediary (e.g. a stockbroker) and may incur fees for doing so. In addition, investors may pay more than the current net asset value when buying shares and may receive less than

Any investment decision in relation to a fund should be based solely on the latest version of the prospectus, the audited annual and, if more recent, un-audited semi-annual reports and the Key Investor Information Document (KIID), all of which are available in English upon request to DWS Investment S.A., 2, Boulevard Konrad Adenauer, L-1115 Luxembourg or on www.Xtrackers.com. A summary of investor rights is available at www.etf.dws.com under "About Us – How to Complain?".

PAST PERFORMANCE DOES NOT PREDICT FUTURE RETURNS.

© DWS Investments UK Limited, 2024. Authorised and regulated by the Financial Conduct Authority.

Index Disclaimer

The Index and the trademarks therein are the intellectual property of Markit Indices Limited and/or its licensors ("Markit"), used under license from Markit. The Fund is not sponsored, endorsed, sold or promoted by Markit. Markit has no liability with respect thereto, and makes no express or implied warranties or representations with respect to the accuracy, fitness for a particular purpose or results obtained by using the Index. The full disclaimer can be found in the Fund prospectus.