# Lyxor MSCI EMU Value (DR) UCITS ETF - Dist



**FACTSHEET** Marketing 31/03/2024

**EQUITY** 

## Key Information (Source: Amundi)

Net Asset Value (NAV): 130.41 (EUR) NAV and AUM as of: 28/03/2024 Assets Under Management (AUM): 151.08 ( million EUR )

ISIN code: LU1598690169 Replication type: Physical

Benchmark: 100% MSCI EMU VALUE French tax wrapper: PEA eligible Last coupon date: 12/12/2023 Latest coupons: 4.6300 (EUR) Date of the first NAV: 02/10/2006 First NAV: 166.96 (EUR)

## **Objective and Investment Policy**

The Lyxor MSCI EMU Value (DR) UCITS ETF - Dist is a UCITS compliant exchange traded fund that aims to track the benchmark index MSCI EMU Value Net Return EUR Index.

#### Risk & Reward Profile (SRRI) (Source: Fund Admin)



Lower risk, potentially lower rewards

The SRRI represents the risk and return profile as presented in the Key Investor Information Document (KIID). The lowest category does not imply that there is no risk. The SRRI is not guaranteed and may change over time.

It is important for potential investors to evaluate the risks described below and in the fund prospectus which can be found on www.amundietf.com

CAPITAL AT RISK: ETFs are tracking instruments: Their risk profile is similar to a

CAPITAL AT RISK: ETFs are tracking instruments: Their risk profile is similar to a direct investment in the Underlying Index. Investors' capital is fully at risk and investors may not get back the amount originally invested.

REPLICATION RISK: The fund objectives might not be reached due to unexpected events on the underlying markets which will impact the index calculation and the efficient fund replication.

COUNTERPARTY RISK: Investors are exposed to risks resulting from the use of an OTC Swap with MORGAN STANLEY BANK AG, SOCIETE GENERALE. In-line with UCITS guidelines, the exposure to the counterparty cannot exceed 10% of the total fund assets. Physically replicated ETFs may have counterparty risk. the total fund assets. Physically replicated ETFs may have counterparty risk resulting from the use of a Securities Lending Programme

resulting from the use of a Securities Lending Programme.

UNDERLYING RISK: The Underlying Index of a Amundi ETF may be complex and volatile. When investing in commodities, the Underlying Index is calculated with reference to commodity futures contracts exposing the investor to a liquidity risk linked to costs such as cost of carry and transportation. ETFs exposed to Emerging Markets carry a greater risk of potential loss than investment in Developed Markets as they are exposed to a wide range of unpredictable erging Market risks.

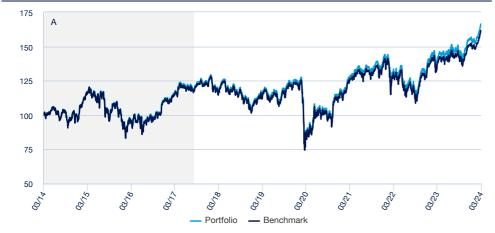
CURRENCY RISK: ETFs may be exposed to currency risk if the ETF is denominated in a currency different to that of the Underlying Index they are tracking. This means that exchange rate fluctuations could have a negative or

positive effect on returns.

LIQUIDITY RISK: Liquidity is provided by registered market-makers on the respective stock exchange where the ETF is listed. On-exchange liquidity may be limited as a result of a suspension in the underlying market represented by the Underlying Index tracked by the ETF; a failure in the systems of one of the relevant stock exchanges, The market-maker systems; or an abnormal trading situation or event.

## business day nor a transaction day. These technical net asset values are merely indicative and will not be the basis for purchasing, Returns (Source: Fund Admin) - Past performance does not predict future returns

#### Performances from 28/03/2014 to 28/03/2024 (Source: Fund Admin)



« Technical net asset values may be calculated and published for any calendar day (excluding Saturdays and Sundays) that is neither a

A: Until 07/09/2017 the Funds performances recorded correspond to performances of LYXOR MSCI EMU VALUE (DR) UCITS ETF. This fund was absorbed by the Fund on the 07/09/2017

#### Cumulative returns\* (Source: Fund Admin)

	YTD	1 month	3 months	1 year	3 years	5 years	10 years
Since	29/12/2023	29/02/2024	29/12/2023	31/03/2023	31/03/2021	29/03/2019	31/03/2014
Portfolio	7.19%	6.17%	7.19%	17.47%	30.02%	46.01%	66.31%
Benchmark	7.15%	6.20%	7.15%	17.02%	28.61%	43.62%	61.64%
Spread	0.04%	-0.03%	0.04%	0.45%	1.41%	2.40%	4.67%

## Calendar year performance\* (Source: Fund Admin)

	2023	2022	2021	2020	2019	2018	2017	2016	2015	2014
Portfolio	18.87%	-5.32%	20.63%	-8.06%	18.67%	-14.14%	10.09%	7.29%	3.92%	3.84%
Benchmark	18.44%	-5.60%	20.18%	-8.19%	18.18%	-14.36%	9.88%	6.89%	3.74%	3.61%
Spread	0.43%	0.28%	0.45%	0.13%	0.49%	0.22%	0.21%	0.40%	0.17%	0.23%

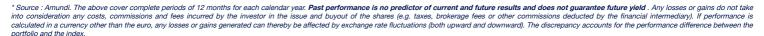
Performances related to distributing ETF are calculated reinvesting dividends into the ETF performance

# Risk indicators (Source: Fund Admin) \*

	1 year	3 years
Portfolio volatility	11.02%	15.37%
Benchmark volatility	11.05%	15.36%
Ex-post Tracking Error	0.18%	0.21%
Sharpe ratio	1.26	0.51

\* Volatility is a statistical indicator that measures an asset's variations around its average value. For example, market variations of +/- 1.5% per day correspond to a volatility of 25% per year.

The Tracking Error represents the annualised volatility of the performance differences between the ETF and the benchmark











### Index Data (Source : Amundi)

#### **Description of the Index**

The MSCI EMU Value Net Return EUR Index cover the full range of developed, emerging and All Country MSCI International Equity Indices across all size segmentations. MSCI uses a two dimensional framework for style segmentation in which value and growth securities are categorized using a multi-factor approach, which uses three variables to define the value investment style characteristics and five variables to define the growth investment style characteristics including forward looking variables.

#### Information (Source: Amundi)

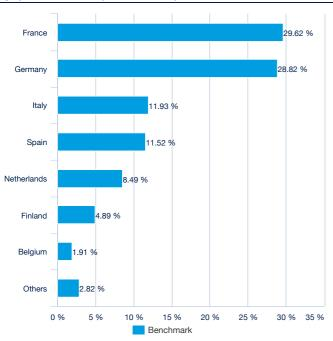
Asset class : Equity Exposure : Eurozone

Holdings: 145

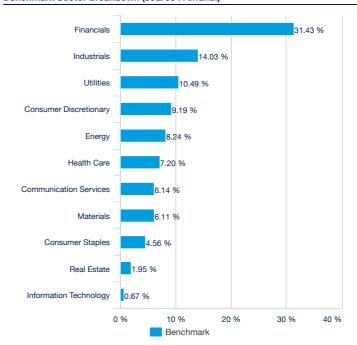
#### Top 10 benchmark holdings (source : Amundi)

	% of assets (Index)
AXA SA	2.40%
BANCO BILBAO VIZCAYA ARGENTA	2.45%
BNP PARIBAS	2.58%
IBERDROLA SA	2.68%
DEUTSCHE TELEKOM NAM (XETRA)	2.77%
BANCO SANTANDER SA	2.78%
SIEMENS AG-REG	3.32%
SANOFI	3.93%
ALLIANZ SE-REG	4.13%
TOTALENERGIES SE PARIS	5.23%
Total	32,27%

#### Geographical breakdown (Source: Amundi)



#### Benchmark Sector breakdown (source : Amundi)





#### Lyxor MSCI EMU Value (DR) UCITS ETF - Dist





#### Listing data (source : Amundi)

Place	Hours	CCY	Mnemo	Bloomberg Ticker	Bloomberg iNAV	Reuters RIC	Reuters iNAV
Berne Exchange	9:00 - 17:30	EUR	VAL	EMV BW	EMVIV	EMV.BN	EMVIV
Deutsche Börse	9:00 - 17:30	EUR	VAL	LGWS GY	EMVIV	LGWS.DE	EMVIV
Borsa Italiana	9:00 - 17:30	EUR	VAL	VAL IM	EMVIV	LEMU.MI	EMVIV
Nyse Euronext Paris	9:00 - 17:30	EUR	VAL	VAL FP	EMVIV	LEMU.PA	EMVIV

#### Principal characteristics (Source: Amundi)

Fund structure	SICAV under Luxembourg law				
UCITS compliant	UCITS				
Management Company	Amundi Asset Management				
Administrator	SOCIETE GENERALE LUXEMBOURG				
Custodian	SOCIETE GENERALE LUXEMBOURG				
Independent auditor	DELOITTE S.A., LUXEMBOURG				
Share-class inception date	07/09/2017				
Share-class reference currency	EUR				
Classification	Not applicable				
Type of shares	Distribution				
ISIN code	LU1598690169				
Minimum investment to the secondary market	1 Share(s)				
Frequency of NAV calculation	Daily				
Ongoing charges	0.40% ( realized ) - 26/09/2022				
Entry charge (maximum)	0.25%				
Exit charge (maximum)	0.06%				
Fiscal year end	October				

#### **Index Providers**

THE SUB-FUND IS NOT SPONSORED, ENDORSED, SOLD OR PROMOTED BY MSCI INC. ("MSCI"), ANY OF ITS AFFILIATES, ANY OF ITS INFORMATION PROVIDERS OR ANY THIRD PARTY INVOLVED IN, OR RELATED TO, COMPILING OR CREATING ANY MSCI INDEX (COLLECTIVELY, THE "MSCI PARTIES"). THE MSCI INDICES ARE THE EXCLUSIVE PROPERTY OF MSCI AND ARE SERVICE MARKS OF MSCI OR ITS AFFILIATES. THE MSCI INDICES HAVE BEEN LICENSED FOR USE FOR CERTAIN PURPOSES BY AMUNDI. NONE OF THE MSCI PARTIES MAKES ANY REPRESENTATION OR WARRANTY, EXPRESS OR IMPLIED, TO THE ISSUER OR OWNERS OF THIS SUB-FUND OR ANY OTHER PERSON OR ENTITY REGARDING THE ADVISABILITY OF INVESTING IN SUB-FUNDS GENERALLY OR IN THIS PARTICULAR SUB-FUND OR THE ABILITY OF ANY MSCI INDEX TO TRACK CORRESPONDING STOCK MARKET PERFORMANCE. MSCI OR ITS AFFILIATES ARE THE LICENSORS OF CERTAIN TRADEMARKS, SERVICE MARKS AND TRADE NAMES AND OF THE MSCI INDICES WHICH ARE DETERMINED, COMPOSED AND CALCULATED BY MSCI WITHOUT REGARD TO AMUNDI OR THIS SUB-FUND OR THIS SUB-FUND'S UNITHOLDERS OR ANY OTHER PERSON OR ENTITY.

NONE OF THE MSCI PARTIES HAS ANY OBLIGATION TO TAKE THE NEEDS OF THE AMUNDI, THIS SUB-FUND'S UNITHOLDERS OR ANY OTHER PERSON OR ENTITY INTO CONSIDERATION IN DETERMINING, COMPOSING OR CALCULATING THE MSCI INDICES. NONE OF THE MSCI PARTIES IS RESPONSIBLE FOR OR HAS PARTICIPATED IN DETERMINATION OF THE TIMING OF, PRICES AT, OR QUANTITIES OF THIS SUB-FUND TO BE ISSUED OR IN THE DETERMINATION OR CALCULATION OF THE EQUATION BY OR THE CONSIDERATION INTO WHICH THIS SUB-FUND IS REDEEMABLE. FURTHERMORE, NONE OF THE MSCI PARTIES HAS ANY OBLIGATION OR LIABILITY TO THE ISSUER OR OWNERS OF THIS SUB-FUND OR ANY OTHER PERSON OR ENTITY IN CONNECTION WITH THE ADMINISTRATION, MARKETING OR OFFERING OF THIS SUB-FUND.

ALTHOUGH MSCI SHALL OBTAIN INFORMATION FOR INCLUSION IN OR FOR USE IN THE CALCULATION OF THE MSCI INDICES FROM SOURCES THAT MSCI CONSIDERS RELIABLE, NONE OF THE MSCI PARTIES WARRANTS OR GUARANTEES THE ORIGINALITY, ACCURACY AND/OR THE COMPLETENESS OF ANY MSCI INDEX OR ANY DATA INCLUDED THEREIN. NONE OF THE MSCI PARTIES MAKES ANY WARRANTY, EXPRESS OR IMPLIED, AS TO RESULTS TO BE OBTAINED BY THE ISSUER OF THE SUB-FUND, OWNERS OF THE SUB-FUND, OR ANY OTHER PERSON OR ENTITY, FROM THE USE OF ANY MSCI INDEX OR ANY DATA INCLUDED THEREIN. NONE OF THE MSCI PARTIES SHALL HAVE ANY LIABILITY FOR ANY ERRORS, OMISSIONS OR INTERRUPTIONS OF OR IN CONNECTION WITH ANY MSCI INDEX OR ANY DATA INCLUDED THEREIN. FURTHERMORE, NONE OF THE MSCI PARTIES MAKES ANY EXPRESS OR IMPLIED WARRANTIES OF ANY KIND, AND THE MSCI PARTIES HEREBY EXPRESSLY DISCLAIM ALL WARRANTIES OF MERCHANTABILITY AND FITNESS FOR A PARTICULAR PURPOSE, WITH RESPECT TO EACH MSCI INDEX AND ANY DATA INCLUDED THEREIN. WITHOUT LIMITING ANY OF THE FOREGOING, IN NO EVENT SHALL ANY OF THE MSCI PARTIES HAVE ANY LIABILITY FOR ANY DIRECT, INDIRECT, SPECIAL, PUNITIVE, CONSEQUENTIAL OR ANY OTHER DAMAGES (INCLUDING LOST PROFITS) EVEN IF NOTIFIED OF THE POSSIBILITY OF SUCH DAMAGES.



### Lyxor MSCI EMU Value (DR) UCITS ETF - Dist





#### Important information

This document is of a commercial nature and not of a regulatory nature.

It is each investor's responsibility to ascertain that it is authorised to subscribe, or invest into this product.

Prior to investing in the product, investors should seek independent financial, tax, accounting and legal advice.

Lyxor MSCI EMU Value (DR) UCITS ETF is an investment company with Variable Capital (SICAV) incorporated under Luxembourg Law, listed on the official list of Undertakings for Collective Investment, authorised under Part I of the Luxembourg Law of 17th December 2010 (the "2010 Law") on Undertakings for Collective Investment in accordance with provisions of the Directive 2009/65/EC (the "2009 Directive") and subject to the supervision of the Commission de Surveillance du Secteur Financier (CSSF). The product is a sub-fund of Lyxor MSCI EMU Value (DR) UCITS ETF and has been approved by the CSSF and has been notified to the AMF to be marketed in France. Amundi Asset Management ("Amundi AM") recommend that investors read carefully the "risk factors" section of the product's prospectus and the "Risk and reward" section of the Key Investor Information Document (KIID). The prospectus in English and the KIID in French are available free of charge on <a href="https://www.amundietf.com">www.amundietf.com</a> or upon request to info@amundietf.com

The attention of investors is drawn to the fact that, the prospectus is only available in English.

Units of a specific UCITS ETF managed by an asset manager and purchased on the secondary market cannot usually be sold directly back to the asset manager itself. Investors must buy and sell units on a secondary market with the assistance of an intermediary (e.g. a stockbroker) and may incur fees for doing so. In addition, investors may pay more than the current net asset value when buying units and may receive less than the current net asset value when selling them.

Updated composition of the product's investment portfolio is available on <a href="www.amundietf.com">www.amundietf.com</a>. In addition, the indicative net asset value is published on the Reuters and Bloomberg pages of the product, and might also be mentioned on the websites of the stock exchanges where the product is listed.

There is no guarantee that the fund's objective will be met. The fund may not always be able to replicate exactly the performance of the index (or indices).

This product includes a risk of capital loss. The redemption value of this product may be less than the amount initially invested. In a worst case scenario, investors could sustain the loss of their entire investment.

The index referred to herein (the "Index") is not sponsored, approved or sold by Amundi Asset Management ("Amundi AM"). Amundi AM shall not assume any responsibility in this respect. The accuracy, completeness or relevance of the information which has been drawn from external sources is not guaranteed although it is drawn from sources reasonably believed to be reliable. Subject to any applicable law, Amundi AM shall not assume any liability in this respect. The market information displayed in this document is based on data at a given moment and may change from time to time.

THIS DOCUMENT DOES NOT CONSTITUTE AN OFFER FOR SALE OF SECURITIES IN THE UNITED STATES OF AMERICA. THE PRODUCT HEREIN DESCRIBED WILL NOT BEREGISTERED UNDER THE U.S. SECURITIES ACT OF 1933, AS AMENDED (THE "U.S. SECURITIES ACT") AND MAY NOT BE OFFERED OR SOLD IN THE UNITED STATES OF AMERICAWITHOUT BEING REGISTERED OR BEING EXEMPTED FROM REGISTRATION UNDER THE U.S. SECURITIES ACT.

This factsheet is issued by Amundi Asset Management, société anonyme à directoire et conseil de surveillance having its registered office at 91-93, boulevard Pasteur, 75015Paris (France), 419 223 375 RCS Nanterre, authorized and regulated by the Autorité des marchés financiers (AMF). Amundi AM is represented in the UK by Amundi Asset Management UK LLP, which isauthorized and regulated by Financial Conduct Authority in the UK.

