# Amundi Euro Highest Rated Macro-Weighted Government Bond 3-5Y **UCITS ETF Acc FACTSHEET**

**BOND** 



31/03/2024

#### Key Information (Source: Amundi)

Net Asset Value (NAV): 102.82 (EUR) NAV and AUM as of: 28/03/2024 Assets Under Management (AUM):

53.56 ( million EUR ) ISIN code: LU1829219713 Replication type: Physical

100% FTSE EUROZONE HIGHEST RATED **MACRO-WEIGHTED GOVERNMENT BOND 3-5Y** 

(MID PRICE) INDEX

Date of the first NAV: 25/11/2011 First NAV: 100.00 (EUR)

switching, redeeming and/or transferring shares."

#### **Objective and Investment Policy**

The Lyxor EuroMTS Highest Rated Macro-Weighted Govt Bond 3-5Y (DR) UCITS ETF - Acc is a UCITS compliant exchange traded fund that aims to track the benchmark index MTS Mid Price Highest Rated Macro-Weighted 3-5 (EUR)

#### Risk Indicator (Source: Fund Admin)



 $ilde{ ext{$\perp$}}$  The risk indicator assumes you keep the product for 1

The summary risk indicator is a guide to the level of risk of this product compared to other products. It shows how likely it is that the product will lose money because of movement in the markets or because we are not able to pay you.

It is important for potential investors to evaluate the risks described below and in the fund prospectus which can be found on www.amundietf.com

CAPITAL AT RISK: ETFs are tracking instruments: Their risk profile is similar to a

CAPITAL AT RISK: ETFs are tracking instruments: Their risk profile is similar to a direct investment in the Underlying Index. Investors' capital is fully at risk and investors may not get back the amount originally invested.

REPLICATION RISK: The fund objectives might not be reached due to unexpected events on the underlying markets which will impact the index calculation and the efficient fund replication.

COUNTERPARTY RISK: Investors are exposed to risks resulting from the use of an OTC Swap with MORGAN STANLEY BANK AG, SOCIETE GENERALE. In-line with UCITS guidelines, the exposure to the counterparty cannot exceed 10% of the total fund assets. Physically replicated ETFs may have counterparty risk. the total fund assets. Physically replicated ETFs may have counterparty risk resulting from the use of a Securities Lending Programme

resulting from the use of a Securities Lending Programme.

UNDERLYING RISK: The Underlying Index of a Amundi ETF may be complex and volatile. When investing in commodities, the Underlying Index is calculated with reference to commodity futures contracts exposing the investor to a liquidity risk linked to costs such as cost of carry and transportation. ETFs exposed to Emerging Markets carry a greater risk of potential loss than investment in Developed Markets as they are exposed to a wide range of unpredictable erging Market risks.

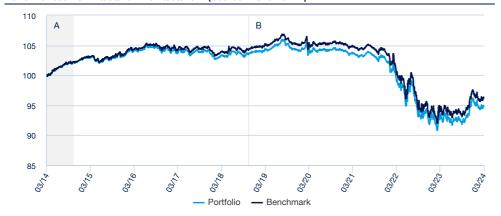
CURRENCY RISK: ETFs may be exposed to currency risk if the ETF is denominated in a currency different to that of the Underlying Index they are tracking. This means that exchange rate fluctuations could have a negative or

positive effect on returns.

LIQUIDITY RISK: Liquidity is provided by registered market-makers on the respective stock exchange where the ETF is listed. On-exchange liquidity may be limited as a result of a suspension in the underlying market represented by the Underlying Index tracked by the ETF; a failure in the systems of one of the relevant stock exchanges, The market-maker systems; or an abnormal trading

## Returns (Source: Fund Admin) - Past performance does not predict future returns

#### Performances from 28/03/2014 to 28/03/2024 (Source: Fund Admin)



« Technical net asset values may be calculated and published for any calendar day (excluding Saturdays and Sundays) that is neither a business day nor a transaction day. These technical net asset values are merely indicative and will not be the basis for purchasing,

A: Until 14/11/2014, the Fund's Benchmark Index was EuroMTS Highest Rated Macro Weighted Government Bond (3-5 Years)

B: Until 08/11/2018, the performance of the Fund indicated corresponds to that the sub-funds of MULTI UNITS France - Lyxor EuroMTS Highest Rated Macro-Weighted Govt Bond 3-5Y (DR) UCITS ETF (the Absorbed fund). The latter was absorbed by the Fund on 08/11/2018.

## Cumulative returns\* (Source: Fund Admin)

Since	<b>YTD</b> 29/12/2023	1 month 29/02/2024	3 months 29/12/2023	1 year 31/03/2023	<b>3 years</b> 31/03/2021	<b>5 years</b> 29/03/2019	<b>10 years</b> 31/03/2014
Portfolio	-1.05%	0.57%	-1.05%	2.26%	-8.34%	-9.04%	-5.02%
Benchmark	-1.03%	0.58%	-1.03%	2.37%	-8.06%	-8.44%	-3.66%
Spread	-0.02%	-0.01%	-0.02%	-0.11%	-0.28%	-0.60%	-1.36%

## Calendar year performance\* (Source: Fund Admin)

	2023	2022	2021	2020	2019	2018	2017	2016	2015	2014
Portfolio	4.57%	-10.52%	-1.66%	0.27%	0.12%	0.38%	-1.00%	1.40%	0.56%	3.97%
Benchmark	4.71%	-10.47%	-1.53%	0.44%	0.29%	0.54%	-0.85%	1.57%	0.72%	4.11%
Spread	-0.14%	-0.05%	-0.14%	-0.17%	-0.17%	-0.17%	-0.15%	-0.16%	-0.16%	-0.14%

Amundi. The above cover complete periods of 12 months for each calendar year. Past performance is no predictor of current and future results and does not guarantee future yield. Any losses or gains do not take into consideration any costs, commissions and fees incurred by the investor in the issue and buyout of the shares (e.g. taxes, brokerage fees or other commissions deducted by the financial intermediary). If performance is calculated in a currency other than the euro, any losses or gains generated can thereby be affected by exchange rate fluctuations (both upward and downward). The discrepancy accounts for the performance difference between the portfolio and the index.

## Risk indicators (Source: Fund Admin) \*

	1 year	3 years
Portfolio volatility	3.55%	4.11%
Benchmark volatility	3.55%	4.11%
Ex-post Tracking Error	0.02%	0.03%
Sharpe ratio	-0.41	-1.02

\* Volatility is a statistical indicator that measures an asset's variations around its average value. For example, market variations of +/- 1.5% per day correspond to a volatility of 25% per year.

The Tracking Error represents the annualised volatility of the performance differences between the ETF and the benchmark





# Amundi Euro Highest Rated Macro-Weighted Government Bond 3-5Y UCITS ETF Acc





#### **Description of the Index**

The MTS Mid Price Highest Rated Macro-Weighted 3-5 (EUR) provides an unlevered exposure to the Eurozone AAA and AA sovereign bond market. The index is denominated in Euro and comprises bonds issued by Eurozone governments with the highest credit ratings (denoted "AAA" and "AA"), with country weights calculated based on macroeconomic indicators. More information is available on www.mtsindices.com.

#### Portfolio Data (Source: Amundi)

#### Information (Source: Amundi)

Asset class : Bond Exposure : Eurozone

Holdings: 33

#### Portfolio Indicators (Source: Fund Admin)

	Portfolio
Modified duration <sup>1</sup>	3.88
Median rating <sup>2</sup>	AA+
Yield To Maturity	2.49%

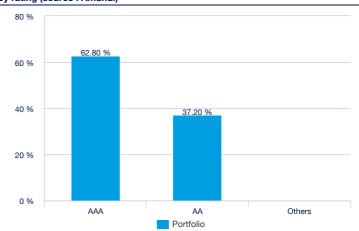
<sup>&</sup>lt;sup>1</sup> Modified duration (in points) estimates a bond portfolio's percentage price change for 1% change in yield

## Portfolio Breakdown (Source: Amundi)

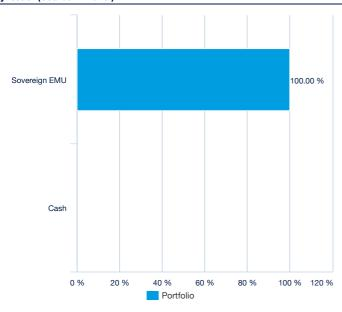
#### By maturity (Source: Amundi)



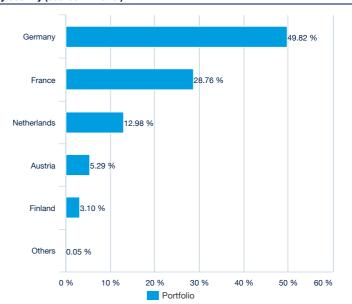
## By rating (source : Amundi)



## By issuer (Source: Amundi)



## By country (source : Amundi)





<sup>&</sup>lt;sup>2</sup> Based on cash bonds and CDS but excludes other types of derivatives

# Amundi Euro Highest Rated Macro-Weighted Government Bond 3-5Y UCITS ETF Acc





## Principal characteristics (Source : Amundi)

Fund structure	SICAV under Luxembourg law				
UCITS compliant	UCITS				
Management Company	Amundi Luxembourg SA				
Administrator	SOCIETE GENERALE LUXEMBOURG				
Custodian	SOCIETE GENERALE LUXEMBOURG				
Independent auditor	PRICEWATERHOUSECOOPERS LUXEMBOURG				
Share-class inception date	08/11/2018				
Share-class reference currency	EUR				
Classification	Not applicable				
Type of shares	Accumulation				
ISIN code	LU1829219713				
Minimum investment to the secondary market	1 Share(s)				
Frequency of NAV calculation	Daily				
Ongoing charges	0.17% ( realized ) - 26/09/2022				
Entry charge (maximum)	0.05%				
Exit charge (maximum)	0.05%				
Fiscal year end	September				

#### Listing data (source : Amundi)

Place	Hours	CCY	Mnemo	Bloomberg Ticker	Bloomberg iNAV	Reuters RIC	Reuters iNAV
Berne Exchange	9:00 - 17:30	EUR	MA35	LYMA35 BW	AAA35IV	LYMA35.BNS	AAA35IV
Nyse Euronext Paris	9:00 - 17:30	EUR	MA35	MA35 FP	AAA35IV	MA35.PA	AAA35IV
Deutsche Börse	9:00 - 17:30	EUR	MA35	LYS5 GY	AAA35IV	LYS5.DE	AAA35IV
Borsa Italiana	9:00 - 17:30	EUR	MA35	AAA35 IM	AAA35IV	AAA35.MI	AAA35IV

#### Contact

act

+33 (0)1 76 32 65 76 France & Luxembourg Germany & Austria +49 (0) 800 111 1928 Italy +39 02 0065 2965 Switzerland (German) +41 44 588 99 36 Switzerland (French) +41 22 316 01 51 UNITED KINGDOM (Retail) +44 (0) 20 7 074 9598 UNITED KINGDOM (Instit) +44 (0) 800 260 5644 Netherlands +31 20 794 04 79 Nordic countries +46 8 5348 2271 Hong Kong +65 64 39 93 50 +34 914 36 72 45 Spain

# Amundi contact Amundi ETF

90 bd Pasteur CS 21564 75 730 Paris Cedex 15 - France **Hotline**: +33 (0)1 76 32 47 74 info@amundietf.com

#### **ETF Capital Markets contact**

Téléphone +33 (0)1 76 32 19 93
Bloomberg IB Chat Capital Markets Amundi ETF
Capital Markets Amundi HK ETF



# Amundi Euro Highest Rated Macro-Weighted Government Bond 3-5Y UCITS ETF Acc





## **Index Providers**

The Sub-Fund is not in any way sponsored, endorsed, sold or promoted by FTSE International Limited ("FTSE") or the London Stock Exchange Group companies ("LSEG") (together the "Licensor Parties") and none of the Licensor Parties make any claim, prediction, warranty or representation whatsoever, expressly or impliedly, either as to (i) the results to be obtained from the use of the Index (upon which the Sub-Fund is based), (ii) the figure at which the Index is saidto stand at any particular time on any particular day or otherwise, or (iii) the suitability of the Index for the purpose to which it is being put in connection with the Sub-Fund. None of the Licensor Parties have provided or will provide any financial or investment advice or recommendation in relation to the Index to Management Company or to its clients. The Index is calculated by FTSE or its agent. None of the Licensor Parties shall be (a) liable (whether in negligence or otherwise) to any person for any error in the Index or (b) under any obligation to advise any person of any error there in.

All rights in the Index vest in FTSE. "FTSE®" is a trade mark of LSEG and is used by FTSE under licence. any party involved in the creation or calculation of the MSCI indices makes any warranties, expressed or implied, concerning the results that

#### Important information

The Fund presents an unmeasurable risk of capital loss. Past performance in no way serves as either an indication of future results or a guarantee of future returns. For further information about the risks and before making any investment, refer to the Key Investor Information Document (KIID) and the prospectus for each fund, available in French on request or on the website; amundietf fr The information contained in this document has been obtained from sources believed to be reliable. Amundi cannot, however, ensure that the information is accurate and reserves the right to amend the analyses presented above at any time. This document is of a non-contractual nature and in no way constitutes a recommendation, solicitation of an offer or an offer regarding a purchase, sale or exchange relating to the Fund described herein, and must under no circumstances be interpreted as such. The transparency policy and information on the composition of the funds' assets are available at amundietf.com. The indicative net asset value is published by the stock markets. Fund units purchased on the secondary market cannot generally be resold directly to the Fund. Investors must buy and sell units on a secondary market with the assistance of an intermediary (e.g. a broker) and may, in this case, have to pay charges. In addition, it is possible that investors may pay more than the current net asset value when they buy units and receive less than the current net asset value when they sell. Complete list of brokers and marketmakers available at: amundietf.com Financial intermediary fees apply. Amundi Suisse SA has been authorized in Switzerland as distributor of collective investment schemes. Amundi Suisse SA is distributing in Switzerland and from Switzerland the collective investment schemes managed by Amundi S.A. and /or Amundi Luxembourg. In this respect, Amundi Suisse SA informs investors that it collects, from Amundi S.A. and/ or Amundi Luxembourg, a compensation under article 34 al. 2bis in the Ordinance on collective investment schemes (Ordonnance sur les placements collectifs de capitaux, OPCC). This compensation can constitute a part of the management fees stated in the prospectus. Additional information regarding the existence, nature and calculation method for the compensation received by Amundi Suisse SA within the frame of its distribution activity in Switzerland or from Switzerland may be provided upon written request to Amundi Suisse SA 6-8 rue de Candolle 1205 Genève Suisse. This document is designed exclusively for qualified investors as set forth in the federal Law on Collective Investments (LPCC) and its implementing Ordinance. The Sub-Fund is not approved for distribution to non-qualified investors by the Swiss Financial Market Supervisory Authority ("FINMA"). The Key Investor Information Document (KIID), prospectus, regulations and annual/semi-annual reports may be obtained, free of charge, at the registered Suisse office, CACEIS (Switzerland) S.A., route de Signy 35, 1260 Nyon. In connection with the distribution in Switzerland, the place of execution and competent court are at the registered office of the representative CREDIT AGRICOLE (SUISSE) SA, 4 Quai Général-Guisan, 1204 Genève, acting as payment service for the Funds in Switzerland.

