# AMUNDI STOXX EUROPE 600 ENERGY ESG SCREENED UCITS **ETF** Acc

### EQUITY

FACTSHEET

Marketing

31/12/2023

#### Key Information (Source: Amundi)


Net Asset Value (NAV) : 56.45 ( EUR ) NAV and AUM as of : 29/12/2023 Assets Under Management (AUM) : 179.54 (million EUR) ISIN code : LU1834988278 Replication type : Physical Benchmark 100% STOXX EUROPE 600 ENERGY ESG+ INDEX Date of the first NAV : 24/10/2006 First NAV : 41.03 (EUR)

#### **Objective and Investment Policy**

The objective of this Sub-Fund is to track the performance of STOXX Europe 600 Energy ESG+ Index (the "Index"), and to minimize the tracking error between the net asset value of the Sub-Fund and the performance of the Index. The Sub-Fund aims to achieve a level of tracking error of the Sub-Fund and its index that will not normally exceed 1%.

Amundi ETFs are efficient investment vehicles listed on exchange that offer transparent, liquid and lowcost exposure to the underlying benchmarkindex.

### Risk & Reward Profile (SRRI) (Source: Fund Admin)



Lower risk, potentially lower rewards Higher risk, potentially higher rewards

The SRRI represents the risk and return profile as presented in the Key Investor Information Document (KIID). The lowest category does not imply that there is no risk. The SRRI is not guaranteed and may change over time.

« Technical net asset values may be calculated and published for any calendar day (excluding Saturdays and Sundays) that is neither a business day nor a transaction day. These technical net asset values are merely indicative and will not be the basis for purchasing, switching, redeeming and/or transferring shares.

#### Returns (Source: Fund Admin) - Past performance does not predict future returns

#### Performances from 30/12/2013 to 29/12/2023 (Source : Fund Admin)



#### **Risk indicators (Source: Fund Admin)**

	1 year	3 years	Inception to date *
Portfolio volatility	20.24%	21.53%	25.31%
Benchmark volatility	20.25%	21.51%	25.28%
Ex-post Tracking Error	0.18%	0.19%	1.63%
Sharpe ratio	-0.03	0.76	0.08

\* Volatility is a statistical indicator that measures an asset's variations around its average value. For example, market variations of +/- 1.5% per day correspond to a volatility of 25% per year.

The Tracking Error indicator measures the performance's difference between the fund and the benchmark

A : Until 17/01/2019, the performance of the Fund indicated corresponds to that of the funds LYXOR STOXX EUROPE 600 OIL & GAS UCITS ETF (the Absorbed fund). The latter was absorbed by the Fund on 17/01/2019. B : From this date, the Sub-Fund will move its benchmark from STOXX Europe 600 Energy ESG+ Index

#### Cumulative returns\* (Source: Fund Admin)

	YTD	1 month	3 months	1 year	3 years	5 years	10 years
Since	30/12/2022	30/11/2023	29/09/2023	30/12/2022	31/12/2020	31/12/2018	31/12/2013
Portfolio	2.59%	0.54%	-0.06%	2.59%	61.08%	38.59%	54.47%
Benchmark	2.79%	0.56%	0.01%	2.79%	60.95%	37.65%	51.97%
Spread	-0.20%	-0.02%	-0.07%	-0.20%	0.14%	0.95%	2.50%
Calendar year	performance*	(Source: Fun	d Admin)				
	2023 20	022 2021	2020	2019 201	8 2017	2016 201	5 2014

	2023	2022	2021	2020	2019	2018	2017	2016	2015	2014
Portfolio	2.59%	29.16%	21.57%	-21.92%	10.19%	-0.63%	1.96%	29.11%	-3.57%	-11.65%
Benchmark	2.79%	29.01%	21.37%	-22.24%	9.98%	-0.80%	1.76%	28.76%	-3.70%	-11.79%
Spread	-0.20%	0.16%	0.19%	0.32%	0.22%	0.17%	0.20%	0.34%	0.13%	0.15%

\* Source : Amundi. The above cover complete periods of 12 months for each calendar year. **Past performance is no predictor of current and future results and does not guarantee future yield** . Any losses or gains do not take into consideration any costs, commissions and fees incurred by the investor in the issue and buyout of the shares (e.g. taxes, brokerage fees or other commissions deducted by the financial intermediary). If performance is calculated in a currency other than the euro, any losses or gains generated can thereby be affected by exchange rate fluctuations (both upward and downward). The discrepancy accounts for the performance difference between the portfolio and the index





www.amundi.com

### EQUITY

### Index Data (Source : Amundi)

#### **Description of the Index**

STOXX Europe 600 Energy ESG+ index (the "Index") is an equity index that tracks the performance of the companies of the STOXX Europe 600 (which represents the 600 leading securities of European developed countries) belonging to the ICB Energy Industry after a set of compliance, involvement and ESG performance screens are applied.

#### Information (Source: Amundi)

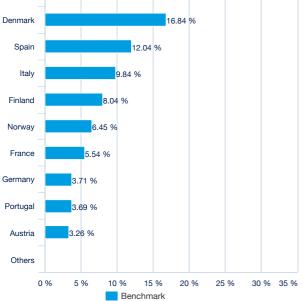
Asset class : Equity

Exposure : Europe Benchmark index currency : EUR

Geographical breakdown (Source: Amundi)

Holdings : 16

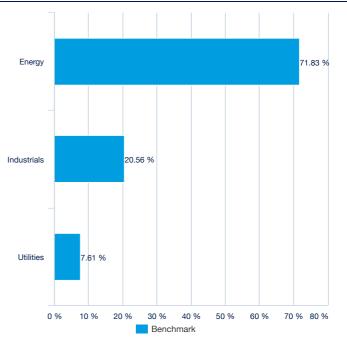
### United Kingdom Denmark 16.84 % Spain 12.04 % Italv 9 84 % Finland 8.04 % Norway 6.45 %



30.57 %

#### Top 10 benchmark holdings (source : Amundi)

	% of assets (Index)
BP PLC	29.28%
VESTAS WIND SYSTEMS A/S	16.84%
REPSOL SA	9.95%
NESTE OYJ	8.04%
SNAM SPA	5.53%
AKER BP ASA	4.68%
TENARIS SA	4.31%
SIEMENS ENERGY AG	3.71%
GALP ENERGIA -B	3.69%
OMV AG	3.26%
Total	89.30%



#### Benchmark Sector breakdown (source : Amundi)



Marketi Communi 31/12/2

## EQUITY

### Principal characteristics (Source : Amundi)

Fund structure	SICAV under Luxembourg law
UCITS compliant	UCITS
Management Company	Amundi Asset Management
Administrator	SOCIETE GENERALE LUXEMBOURG
Custodian	SOCIETE GENERALE LUXEMBOURG
Independent auditor	DELOITTE S.A., LUXEMBOURG
Share-class inception date	17/01/2019
Date of the first NAV	24/10/2006
Share-class reference currency	EUR
Classification	Not applicable
Type of shares	Accumulation
ISIN code	LU1834988278
Minimum investment to the secondary market	1 Share(s)
Frequency of NAV calculation	Daily
Ongoing charges	0.30% ( realized ) - 26/09/2022
Minimum recommended investment period	5 years
Fiscal year end	October
Primary Market Maker	SOCIETE GENERALE / LANG & SCHWARZ

### Listing data (source : Amundi)

Place	Hours	CCY	Mnemo	Bloomberg Ticker	Bloomberg iNAV	Reuters RIC	Reuters iNAV
Nyse Euronext Paris	9:00 - 17:30	EUR	OIL	OIL FP	LYOILIV	LYXOIL.PA	LYOILIV
Deutsche Börse	9:00 - 17:30	EUR	OIL	LOGS GY	LYOILIV	LOGS.DE	LYOILIV
Borsa Italiana	9:00 - 17:30	EUR	OIL	OIL IM	LYOILIV	LYXOIL.MI	LYOILIV
Six Swiss Exchange	9:00 - 17:30	EUR	OIL	LYOIL SW	LYOILIV	LYOIL.S	LYOILIV

### Contact

France & Luxembourg	+33 (0)1 76 32 65 76	Am
Germany & Austria	+49 (0) 800 111 1928	90 k
Italy	+39 02 0065 2965	CS
Switzerland (German)	+41 44 588 99 36	75 7
Switzerland (French)	+41 22 316 01 51	Hot info
UNITED KINGDOM (Retail)	+44 (0) 20 7 074 9598	IIIO
UNITED KINGDOM (Instit)	+44 (0) 800 260 5644	
Netherlands	+31 20 794 04 79	ETF
Nordic countries	+46 8 5348 2271	
Hong Kong	+65 64 39 93 50	Tél
Spain	+34 914 36 72 45	Blo

BNP Paribas Kepler Cheuvreux +33 (0)1 40 14 60 01 +33 (0)1 53 65 35 25

### Amundi contact

Amundi ETF 90 bd Pasteur CS 21564 75 730 Paris Cedex 15 - France Hotline : +33 (0)1 76 32 47 74 info@amundietf.com

#### ETF Capital Markets contact

Téléphone Bloomberg IB Chat +33 (0)1 76 32 19 93 Capital Markets Amundi ETF Capital Markets Amundi HK ETF



### EQUITY

#### **Index Providers**

STOXX and its licensors (the "Licensors") have no relationship to the Amundi Asset Management, other than the licensing of the STOXX Europe 600 Energy ESG+ and the related trademarks for use in connection with the AMUNDI STOXX EUROPE 600 ENERGY ESG SCREENED. STOXX and its Licensors do not: Sponsor, endorse, sell or promote the AMUNDI STOXX EUROPE 600 ENERGY ESG SCREENED. Recommend that any person invest in the AMUNDI STOXX EUROPE 600 ENERGY ESG SCREENED or any other securities. Have any responsibility or liability for or make any decisions about the timing, amount or pricing of AMUNDI STOXX EUROPE 600 ENERGY ESG SCREENED. Consider the needs of the AMUNDI STOXX EUROPE 600 ENERGY ESG SCREENED or the owners of the AMUNDI STOXX EUROPE 600 ENERGY ESG SCREENED. Consider the needs of the AMUNDI STOXX EUROPE 600 ENERGY ESG SCREENED or have any obligation to do so. STOXX and its Licensors will not have any liability in connection with the AMUNDI STOXX EUROPE 600 ENERGY ESG SCREENED. Specifically, STOXX and its Licensors or the advant and all warranty about: The results to be obtained by the AMUNDI STOXX EUROPE 600 ENERGY ESG SCREENED. Specifically, STOXX and its Licensors do not make any warranty, express or implied and disclaim any and all warranty about: The results to be obtained by the AMUNDI STOXX EUROPE 600 ENERGY ESG SCREENED. Specifically, STOXX EUROPE 600 ENERGY ESG is considered to the stox Europe 600 Energy ESG+ and its data; The merchantability and the fitness for a particular purpose or use of the STOXX Europe 600 Energy ESG+ and its data; STOXX and its Licensors will not have any ilability for its data; Under no circumstances will STOXX or its Licensors will have no liability for any errors, omissions or interruptions in the STOXX Europe 600 Energy ESG+ or its data; Under no circumstances will STOXX and its Licensors will have no liability for any errors, omissions or interruptions in the STOXX Europe 600 Energy ESG+ or its data; Under no circumstances will STOXX or its Licensors be liable for any lost pro

#### Important information

This document is of a commercial nature and not of a regulatory nature.

It is each investor's responsibility to ascertain that it is authorised to subscribe, or invest into this product.

Prior to investing in the product, investors should seek independent financial, tax, accounting and legal advice.

AMUNDI STOXX EUROPE 600 ENERGY ESG SCREENED is an investment company with Variable Capital (SICAV) incorporated under Luxembourg Law, listed on the official list of Undertakings for Collective Investment, authorised under Part I of the Luxembourg Law of 17th December 2010 (the "2010 Law") on Undertakings for Collective Investment in accordance with provisions of the Directive 2009/65/EC (the"2009 Directive") and subject to the supervision of the Commission de Surveillance du Secteur Financier (CSSF). The product is a sub-fund of AMUNDI STOXX EUROPE 600 ENERGY ESG SCREENED and has been approved by the CSSF and has been notified to the AMF to be marketed in France.

Amundi Asset Management ("Amundi AM") recommend that investors read carefully the "risk factors" section of the product's prospectus and the "Risk and reward" section of the Key Investor Information Document (KIID). The prospectus in English and the KIID in French are available free of charge on www.lyxoretf.com or upon request to client-services-etf@lyxor.com

The attention of investors is drawn to the fact that, the prospectus is only available in English.

Units of a specific UCITS ETF managed by an asset manager and purchased on the secondary market cannot usually be sold directly back to the asset manager itself. Investors must buy and sell units on a secondary market with the assistance of an intermediary (e.g. a stockbroker) and may incur fees for doing so. In addition, investors may pay more than the current net asset value when buying units and may receive less than the current net asset value when selling them.

Updated composition of the product's investment portfolio is available on <u>www.lyxoretf.com</u>. In addition, the indicative net asset value is published on the Reuters and Bloomberg pages of the product, and might also be mentioned on the websites of the stock exchanges where the product is listed.

There is no guarantee that the fund's objective will be met. The fund may not always be able to replicate exactly the performance of the index (or indices).

This product includes a risk of capital loss. The redemption value of this product may be less than the amount initially invested. In a worst case scenario, investors could sustain the loss of their entire investment.

The index referred to herein (the "Index") is not sponsored, approved or sold by Amundi Asset Management ("Amundi AM"). Amundi AM shall not assume any responsibility in this respect. The accuracy, completeness or relevance of the information which has been drawn from external sources is not guaranteed although it is drawn from sources reasonably believed to be reliable. Subject to any applicable law, Amundi AM shall not assume any liability in this respect. The market information displayed in this document is based on data at a given moment and may change from time to time.

THIS DOCUMENT DOES NOT CONSTITUTE AN OFFER FOR SALE OF SECURITIES IN THE UNITED STATES OF AMERICA. THE PRODUCT HEREIN DESCRIBED WILL NOT BEREGISTERED UNDER THE U.S. SECURITIES ACT OF 1933, AS AMENDED (THE "U.S. SECURITIES ACT") AND MAY NOT BE OFFERED OR SOLD IN THE UNITED STATES OF AMERICAWITHOUT BEING REGISTERED OR BEING EXEMPTED FROM REGISTRATION UNDER THE U.S. SECURITIES ACT.

This factsheet is issued by Amundi Asset Management, société anonyme à directoire et conseil de surveillance having its registered office at 91-93, boulevard Pasteur, 75015Paris (France), 419 223 375 RCS Nanterre, authorized and regulated by the Autorité des marchés financiers (AMF). Lyxor AM is represented in the UK by Amundi Asset Management UK LLP, which isauthorized and regulated by Financial Conduct Authority in the UK.

This document is designed exclusively for institutional, professional, qualified or sophisticated investors and distributors. It is not meant for the general public or private clients of any jurisdiction or those qualified as 'US Persons'. Approved investors in regard to the European Union are those which are defined as "Professional" investors in Directive 2004/39/EC of 21 April 2004 "MiFID" or, as the case may be, as defined under each local legislation and, insofar as the offer in Switzerland is concerned, "qualified investors" as set forth in the federal Law on Collective Investments (LPCC), the Ordinance on collective investments of 22 November 2006 (OPCC) and the FINMA 08/8 Circular regarding the legislation on collective investments of 20 November 2008. This document shall not, under any circumstance, be sent within the European Union to non "Professional" investors as defined by the MFI or under each local legislation, or in Switzerland to those investors which are not defined as "qualified investors" in the applicable law and regulations.

