

This factsheet is as at 28 March 2024 unless otherwise specified.

Xtrackers S&P 500 Swap UCITS ETF 1D

a sub fund of Xtrackers

At a Glance

- Exposure to US-American equities
- Provides diversified exposure to the 500 largest blue chip US stocks

Reference Index key features

The S&P 500 Index aims to reflect the performance of the following market:

- The 500 Largest companies listed in the USA
- Covers approximately 80% of free-float market capitalisation
- Weighted by free-float adjusted market capitalisation
- Reviewed on a quarterly basis

Additional information on the index, selection and weighting methodology is available at www.us.spindices.com

DINI	LU2009147757
SIN	LU2009147757
hare class currency	USD
und Currency	USD
und launch date	26 March 2010
hare class launch date	08 June 2022
omicile	Luxembourg
ortfolio Methodology	Substitute Basket + Swap
ub-Portfolio Manager	DWS Investments UK Ltd
nvestment Manager	DWS Investments UK Ltd
ustodian	State Street Bank International GmbH, Luxembourg Branch
II-in fee ¹	0.07% p.a.
ncome treatment	Distribution
ctive swap counterparties	Barclays Bank PLC, Goldman Sachs Bank Europe SE, J.P. Morgan Securities plc, Morgan Stanley Capital Services LLC
IAV per Share	USD 11.50
otal Fund Assets	USD 9.47 Billion
otal Shares Outstanding	380.39 Million
leporting Fund	Yes

¹ Please see additional information / Glossary.

Key Risks

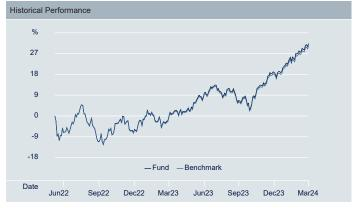
- —The value of your investment may go down as well as up and past performance does not predict future returns. Investor capital may be at risk up to a total loss.
- —The value of an investment in shares will depend on a number of factors including, but not limited to, market and economic conditions, sector, geographical region and political events.
- —The Fund is exposed to market movements in a single country or region which may be adversely affected by political or economic developments, government action or natural events that do not affect a fund investing in broader markets.
- action or natural events that do not affect a fund investing in broader markets.

 —The Fund will enter into a derivative with a counterparty. If the counterparty fails to make payments (for example, it becomes insolvent) this may result in your investment suffering a loss.

Listing and trading information	sting and trading information				
Exchange	Bloomberg Ticker	Reuters RIC	Trading Currency		
Xetra	XSXD GY	XSXD.DE	EUR		
London Stock Exchange	XSXG LN	XSXG.L	GBP		
London Stock Exchange	XSXD LN	XSXD.L	USD		
Italian Stock Exchange	XSXD IM	XSXD.MI	EUR		
BX Berne eXchange	XSXD BW	XSXD.BN	CHF		

Cumulative performance figures					
	1 Month	3 Months	6 Months	1 Year	Annualised Volatility
Share Class	3.21%	10.53%	23.43%	29.77%	17.37%
Index	3.18%	10.44%	23.20%	29.27%	17.24%
Tracking Difference	0.03%	0.10%	0.23%	0.50%	-
Tracking Error	0.03%	0.03%	0.03%	0.03%	-

Calendar year performance figures			
	2023	YTD	
Share Class	26.19%	10.53%	
Index	25.67%	10.44%	
Tracking Difference	0.52%	0.10%	
Tracking Error	0.03%	0.03%	



Source: DWS, Index Provider

Rolling performance figures			
	3/23 - 3/24	Since launch	
Share Class	29.77%	16.32%	
Index	29.27%	15.82%	
Tracking Difference	0.50%	0.55%	
Tracking Error	0.03%	0.04%	

Past performance does not predict future returns.



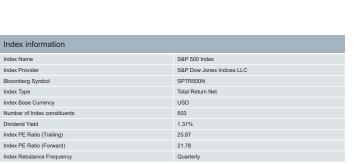
This factsheet is as at 28 March 2024 unless otherwise specified.

	Top 10 index constituents					
Issuer		ISIN	Weight			
	APPLE ORD	US0378331005	7.05%			
	MICROSOFT-T ORD	US5949181045	6.95%			
	AMAZON.COM INC ORD	US0231351067	3.47%			
	NVIDIA ORD	US67066G1040	3.05%			
	ALPHABET INC-CLA ORD	US02079K3059	2.07%			
	META PLATFORMS ORD A	US30303M1027	1.98%			
	ALPHABET INC-CL C ORD	US02079K1079	1.75%			
	TESLA ORD	US88160R1014	1.74%			
	BERKSHIRE HATHWAY CL B ORD	US0846707026	1.62%			
	BROADCOM LIMITED ORD	US11135F1012	1.23%			

S&P 500 Index

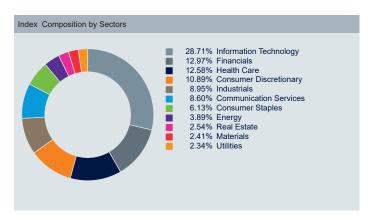
Source: Index provider as at 29 December 2023 Figures may not always add up to 100.00% due to rounding







Additional share class	Additional share classes available				
Share Class	ISIN	Currency Hedged	Income	AuM	
1C	LU0490618542	-	Capitalising	USD 5.06 bn	
5C - EUR Hedged	LU2196472984	EUR	Capitalising	USD 36.63 mn	
7C - GBP Hedged	LU2196473016	GBP	Capitalising	USD 1.02 mn	





Further information on Xtrackers

DWS Investments UK Limited 21 Moorfields London EC2Y 9DB United Kingdom

Hotline: +44 (0)20 7547 1747 Website: www.Xtrackers.com E-Mail: Xtrackers@dws.com

Additional Information

A Glossary of Terms is available at Xtrackers.com.

ETF performance is shown on NAV basis, net of fees and index replication costs. ETF performance includes reinvested dividends. Index performance is calculated on a total return basis. Volatility is calculated since launch of the share class.

This document is intended for information purposes only and does not create any legally binding obligations on the part of DWS Group GmbH & Co. KGaA and/or its affiliates (DWS)

This document is intended for information purposes only and does not create any legally binding obligations on the part of DWS Group GmbH & Co. KGaA and/or its affiliates (DWS). This document has been prepared without consideration of the investment needs, objectives or financial circumstances of any investor. Without limitation, this document does not constitute an offer, an invitation to offer or a recommendation to enter into any transaction.

Before making an investment decision, investors need to consider, with or without the assistance of an investment adviser, whether the investments and strategies described or provided by DWS are appropriate in light of their particular investment needs, objectives and financial circumstances.

Information in this document has been obtained or derived from sources believed to be reliable and current. However, accuracy or completeness of the sources cannot be guaranteed.

This document is not directed to, or intended for distribution to or use by, any person or entity who is a citizen or resident of or located in any locality, state, country or other jurisdiction, including the United States, where such distribution, publication, availability or use would be contrary to law or regulation or which would subject DWS to any registration or licensing requirement within such jurisdiction. Persons into whose possession this document may come are required to inform themselves of, and to observe, such restrictions.

Xtrackers is an undertaking for collective investment in transferable securities (UCITS) in accordance with the applicable laws and regulations and set up as open-ended investment company with variable capital and segregated liability amongst its respective compartments.

Investors must buy and must usually sell shares in Xtrackers UCITS ETFs on a secondary market with the assistance of an intermediary (e.g. a stockbroker) and may incur fees for doing so. In addition, investors may pay more than the current net asset value when buying shares and may receive less than

Any investment decision in relation to a fund should be based solely on the latest version of the prospectus, the audited annual and, if more recent, un-audited semi-annual reports and the Key Investor Information Document (KIID), all of which are available in English upon request to DWS Investment S.A., 2, Boulevard Konrad Adenauer, L-1115 Luxembourg or on www.Xtrackers.com. A summary of investor rights is available at www.etf.dws.com under "About Us – How to Complain?".

PAST PERFORMANCE DOES NOT PREDICT FUTURE RETURNS.

© DWS Investments UK Limited, 2024. Authorised and regulated by the Financial Conduct Authority.

Index Disclaimer

The Index is a product of S&P Dow Jones Indices LLC or its affiliates ("S&P DJI"). Standard & Poor's®, S&P® and Dow Jones® are registered trademarks of S&P DJI and have been licensed for use by the Fund. The Fund is not sponsored, endorsed, sold or promoted by S&P DJI. S&P DJI does not make any representation regarding the advisability of investing in the Fund nor do they have any liability for errors, omissions or interruptions in the Index.