Lyxor STOXX Europe 600 Personal & Household Goods UCITS ETF -Dist **FACTSHEET**

EQUITY



Key Information (Source: Amundi)

Net Asset Value (NAV): 205.29 (EUR) NAV and AUM as of: 28/03/2024 Assets Under Management (AUM):

38.48 (million EUR) ISIN code: LU2082998324 Replication type: Synthetical

100% STOXX EUROPE 600 PERSONAL &

HOUSEHOLD GOODS

French tax wrapper: PEA eligible Last coupon date : 12/12/2023 Latest coupons: 4.3700 (EUR) Date of the first NAV: 03/09/2020 First NAV: 163.10 (EUR)

switching, redeeming and/or transferring shares.

Objective and Investment Policy

The Lyxor STOXX Europe 600 Personal & Household Goods UCITS ETF - Dist is a UCITS compliant exchange traded fund that aims to track the benchmark index STOXX Europe 600 Personal & Household Goods (Net Return) EUR.

Risk Indicator (Source: Fund Admin)



The risk indicator assumes you keep the product for 5

The summary risk indicator is a guide to the level of risk of this product compared to other products. It shows how likely it is that the product will lose money because of movement in the markets or because we are not able to pay you.

It is important for potential investors to evaluate the risks described below and in the fund prospectus which can be found on www.amundietf.com

CAPITAL AT RISK: ETFs are tracking instruments: Their risk profile is similar to a direct investment in the Underlying Index. Investors' capital is fully at risk and

orrect investment in the Underlying index. Investors' capital is fully at risk and investors may not get back the amount originally invested.

REPLICATION RISK: The fund objectives might not be reached due to unexpected events on the underlying markets which will impact the index calculation and the efficient fund replication.

COUNTERPARTY RISK: Investors are exposed to risks resulting from the use of an OTC Swap with MORGAN STANLEY BANK AG, SOCIETE GENERALE. In-line with UCITS guidelines, the exposure to the counterparty cannot exceed 10% of the total fund assets. Physically replicated ETEs may have counterparty risk. the total fund assets. Physically replicated ETFs may have counterparty risk resulting from the use of a Securities Lending Programme

resulting from the use of a Securities Lending Programme.

UNDERLYING RISK: The Underlying Index of a Amundi ETF may be complex and volatile. When investing in commodities, the Underlying Index is calculated with reference to commodity futures contracts exposing the investor to a liquidity risk linked to costs such as cost of carry and transportation. ETFs exposed to Emerging Markets carry a greater risk of potential loss than investment in Developed Markets as they are exposed to a wide range of unpredictable Emerging Market risks.

CURRENCY RISK: ETFs may be exposed to currency risk if the ETF is denominated in a currency different to that of the Underlying Index they are tracking. This means that exchange rate fluctuations could have a negative or

positive effect on returns.

LIQUIDITY RISK: Liquidity is provided by registered market-makers on the respective stock exchange where the ETF is listed. On-exchange liquidity may be limited as a result of a suspension in the underlying market represented by the Underlying Index tracked by the ETF; a failure in the systems of one of the relevant stock exchanges, The market-maker systems; or an abnormal trading

* Volatility is a statistical indicator that measures an asset's variations around its average value. For example, market

variations of +/- 1.5% per day correspond to a volatility of

The Tracking Error represents the annualised volatility of the

differences between the ETF and the

1 year

16.27%

16.28%

0.10%

-0.21

3 years

17.66%

17.67%

0.09%

0.26

Risk indicators (Source: Fund Admin) *

Portfolio volatility

Sharpe ratio

25% per year.

performance

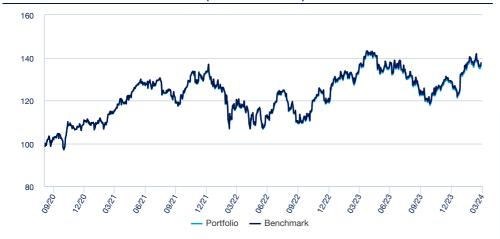
benchmark

Benchmark volatility

Ex-post Tracking Error

Returns (Source: Fund Admin) - Past performance does not predict future returns

Performances from 03/09/2020 to 28/03/2024 (Source: Fund Admin)



« Technical net asset values may be calculated and published for any calendar day (excluding Saturdays and Sundays) that is neither a business day nor a transaction day. These technical net asset values are merely indicative and will not be the basis for purchasing,

Cumulative returns* (Source: Fund Admin)

	YTD	1 month	3 months	1 year	3 years	5 years	10 years
Since	29/12/2023	29/02/2024	29/12/2023	31/03/2023	31/03/2021	-	-
Portfolio	6.40%	-0.09%	6.40%	0.28%	18.73%	-	-
Benchmark	6.50%	-0.07%	6.50%	0.52%	19.40%	-	-
Spread	-0.10%	-0.02%	-0.10%	-0.24%	-0.67%	-	-

Calendar year performance* (Source: Fund Admin)

	2023	2022	2021	2020	2019
Portfolio	8.09%	-10.67%	20.65%	-	-
Benchmark	8.33%	-10.55%	20.89%	-	-
Spread	-0.24%	-0.12%	-0.24%	-	-

Performances related to distributing ETF are calculated reinvesting dividends into the ETF performance

* Source: Amundi. The above cover complete periods of 12 months for each calendar year. Past performance is no predictor of current and future results and does not guarantee future yield. Any losses or gains do not take into consideration any costs, commissions and fees incurred by the investor in the issue and buyout of the shares (e.g. taxes, brokerage fees or other commissions deducted by the financial intermediany). If performance is calculated in a currency other than the euro, any losses or gains generated can thereby be affected by exchange rate fluctuations (both upward and downward). The discrepancy accounts for the performance difference between the portfolio and the index.









Index Data (Source : Amundi)

Description of the Index

The STOXX Europe 600 Personal & Household Goods (Net Return) EUR is constituted with the largest stocks of the personal & households goods industry in Europe. The STOXX Europe 600 supersectors are derived from the STOXX Europe 600, which comprises 600 of the largest European stocks by free float market capitalisation. They represent the largest European companies in each of the 18 Supersectors as defined by the ICB classification (Industry Classification Benchmark). The complete construction methodology for the index is available on www.stoxx.com.

Information (Source: Amundi)

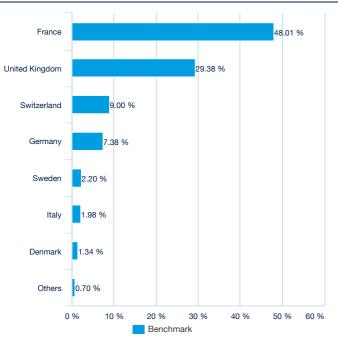
Asset class : Equity Exposure : Europe

Holdings: 35

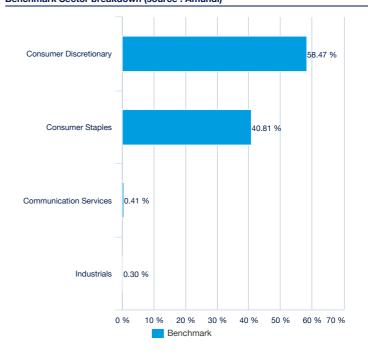
Top 10 benchmark holdings (source : Amundi)

	% of assets (Index)
LVMH MOET HENNESSY LOUIS VUI	23.49%
UNILEVER PLC (GBP)	12.81%
L OREAL	11.59%
HERMES INTERNATIONAL	9.10%
CIE FINANCIERE RICHEMO-A REG	8.32%
BRITISH AMER TOBACCO	6.17%
RECKITT BENCKISER GROUP PLC	4.25%
ADIDAS AG	3.77%
KERING	2.86%
IMPERIAL BRANDS PLC	1.85%
Total	84.21%

Geographical breakdown (Source: Amundi)



Benchmark Sector breakdown (source : Amundi)





Lyxor STOXX Europe 600 Personal & Household Goods UCITS ETF - Dist





Listing data (source : Amundi)

Place	Hours	CCY	Mnemo	Bloomberg Ticker	Bloomberg iNAV	Reuters RIC	Reuters iNAV
Deutsche Börse	9:00 - 17:30	EUR	MTDA	MTDA GY	MTDAEUIV	MTDAG.DE	MTDAEUIV
Six Swiss Exchange	9:00 - 17:30	CHF	MTDA	PHGD SW	PHGDCHIV	PHGD.S	PHGDCHIV

Principal characteristics (Source: Amundi)

Fund structure	SICAV under Luxembourg law				
UCITS compliant	UCITS				
Management Company	Amundi Asset Management				
Administrator	SOCIETE GENERALE LUXEMBOURG				
Custodian	SOCIETE GENERALE LUXEMBOURG				
Independent auditor	DELOITTE S.A., LUXEMBOURG				
Share-class inception date	03/09/2020				
Share-class reference currency	EUR				
Classification	Not applicable				
Type of shares	Distribution				
ISIN code	LU2082998324				
Minimum investment to the secondary market	1 Share(s)				
Frequency of NAV calculation	Daily				
Ongoing charges	0.30% (realized) - 26/09/2022				
Entry charge (maximum)	5.00%				
Exit charge (maximum)	5.00%				
Fiscal year end	October				

Index Providers

STOXX and its licensors (the "Licensors") have no relationship to the Amundi Asset Management, other than the licensing of the EURO STOXX ® and the related trademarks for use in connection with the Subfund.

STOXX and its Licensors do not :

- Sponsor, endorse, sell or promote the Subfund.
- Recommend that any person invest in the Subfund or any other securities.
- Have any responsibility or liability for or make any decisions about the timing, amount or pricing of Subfund.
- Have any responsibility or liability for the administration, management or marketing of the Subfund.

 Consider the needs of the Subfund or the owners of the Subfund in determining, composing or calculating the EURO STOXX or have any obligation to do so.
- STOXX and its Licensors will not have any liability in connection with the Subfund.

Specifically, STOXX and its Licensors do not make any warranty, express or implied and disclaim any and all warranty about :

- The results to be obtained by the Subfund, the owner of the Subfund or any other person in connection with the use of the EURO STOXX ® and the data included in
 - The accuracy or completeness of the EURO STOXX ® and its data;
 - The merchantability and the fitness for a particular purpose or use of the EURO STOXX 50® and its data;
 - STOXX and its Licensors will have no liability for any errors, omissions or interruptions in the EURO STOXX \circledR or its data;
- Under no circumstances will STOXX or its Licensors be liable for any lost profits or indirect, punitive, special or consequential damages or losses, even if STOXX or its Licensors knows that they might occur.

The licensing agreement between the Asset Manager and STOXX is solely for their benefit and not for the benefit of the owners of the Subfund or any other third parties.



Lyxor STOXX Europe 600 Personal & Household Goods UCITS ETF - Dist





Important information

The Fund presents an unmeasurable risk of capital loss. Past performance in no way serves as either an indication of future results or a guarantee of future returns. For further information about the risks and before making any investment, refer to the Key Investor Information Document (KIID) and the prospectus for each fund, available in French on request or on the website: amundietf.fr The information contained in this document has been obtained from sources believed to be reliable. Amundi cannot, however, ensure that the information is accurate and reserves the right to amend the analyses presented above at any time. This document is of a non-contractual nature and in no way constitutes a recommendation, solicitation of an offer or an offer regarding a purchase, sale or exchange relating to the Fund described herein, and must under no circumstances be interpreted as such. The transparency policy and information on the composition of the funds' assets are available at amundietf.com. The indicative net asset value is published by the stock markets. Fund units purchased on the secondary market cannot generally be resold directly to the Fund. Investors must buy and sell units on a secondary market with the assistance of an intermediary (e.g. a broker) and may, in this case, have to pay charges. In addition, it is possible that investors may pay more than the current net asset value when they buy units and receive less than the current net asset value when they sell. Complete list of brokers and marketmakers available at : amundietf.com Financial intermediary fees apply. Amundi Suisse SA has been authorized in Switzerland as distributor of collective investment schemes. Amundi Suisse SA is distributing in Switzerland and from Switzerland the collective investment schemes managed by Amundi S.A. and /or Amundi Luxembourg. In this respect, Amundi Suisse SA informs investors that it collects, from Amundi S.A. and/ or Amundi Luxembourg, a compensation under article 34 al. 2bis in the Ordinance on collective investment schemes (Ordonnance sur les placements collectifs de capitaux, OPCC). This compensation can constitute a part of the management fees stated in the prospectus. Additional information regarding the existence, nature and calculation method for the compensation received by Amundi Suisse SA within the frame of its distribution activity in Switzerland or from Switzerland may be provided upon written request to Amundi Suisse SA 6-8 rue de Candolle 1205 Genève Suisse. This document is designed exclusively for qualified investors as set forth in the federal Law on Collective Investments (LPCC) and its implementing Ordinance. The Sub-Fund is not approved for distribution to non-qualified investors by the Swiss Financial Market Supervisory Authority ("FINMA"). The Key Investor Information Document (KIID), prospectus, regulations and annual/semi-annual reports may be obtained, free of charge, at the registered Suisse office, CACEIS (Switzerland) S.A., route de Signy 35, 1260 Nyon. In connection with the distribution in Switzerland, the place of execution and competent court are at the registered office of the representative CREDIT AGRICOLE (SUISSE) SA, 4 Quai Général-Guisan, 1204 Genève, acting as payment service for the Funds in Switzerland.

