

This factsheet is as at 28 March 2024 unless otherwise specified.

Xtrackers MSCI China UCITS ETF 1D

a sub fund of Xtrackers

- Direct investment in Chinese equities
- Provides diversified exposure to large and mid-cap Chinese equities, with 85% market representation

Fund information LU2456436083 USD Share class currency **Fund Currency** USD 24 June 2010 Fund launch date Share class launch date 20 April 2022 Domicile Luxembourg Direct Replication Portfolio Methodology Sub-Portfolio Manager DWS Investments UK Ltd Investment Manager DWS Investment GmbH Custodian State Street Bank International GmbH, Luxembourg Branch 0.28% p.a. All-in fee1 Income treatment Distribution USD 6.60 NAV per Share Total Fund Assets USD 1.17 Billion Total Shares Outstanding 51.12 Million Reporting Fund Yes Annual security lending return² 0.0131%

Please see additional information / Glossary.
Based on annual revenue from securities lending divided by average fund AuM over the past year or since the fund started securities lending (files than one year ago)

Listing and trading information			
Exchange	Bloomberg Ticker	Reuters RIC	Trading Currency
Xetra	XCS7 GY	XCS7.DE	EUR
London Stock Exchange	XCX7 LN	XCX7.L	GBP
London Stock Exchange	XCS7 LN	XCS7.L	USD
Italian Stock Exchange	XCS7 IM	XCS7.MI	EUR
BX Berne eXchange	XCS7 BW	XCS7.BN	CHF

Cumulative performance figures					
	1 Month	3 Months	6 Months	1 Year	Annualised Volatility
Share Class	0.83%	-2.37%	-6.56%	-17.47%	28.53%
Index	0.84%	-2.29%	-6.41%	-17.14%	27.59%
Tracking Difference	-0.01%	-0.08%	-0.14%	-0.33%	-
Tracking Error	0.03%	0.05%	0.05%	0.12%	-

Calendar year performance figures		
	2023	YTD
Share Class	-11.55%	-2.37%
Index	-11.20%	-2.29%
Tracking Difference	-0.35%	-0.08%
Tracking Error	0.11%	0.05%

Reference Index key features

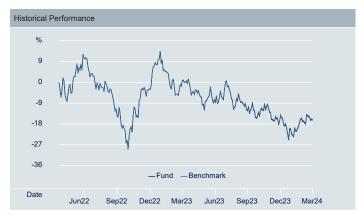
The MSCI China TRN Index aims to reflect the performance of the following

- Large and mid-cap Chinese companies across A Shares, H Shares, B Shares, Red Chips, P Chips and foreign listings
- Covers approximately 85% of free-float market capitalisation
- Weighted by free-float adjusted market capitalisation
- Reviewed on a quarterly basis

Additional information on the index, selection and weighting methodology is available at www.msci.com

Key Risks

- -The value of your investment may go down as well as up and past performance does not predict future returns. Investor capital may be at risk up to a total loss.
- The Fund is exposed to less economically developed economies (known as emerging markets) which involve greater risks than well developed economies. Political unrest and economic downturn may be more likely and will affect the value of your investment.
- The value of an investment in shares will depend on a number of factors including, but not limited to, market and economic conditions, sector, geographical region
- The Fund is exposed to market movements in a single country or region which may be adversely affected by political or economic developments, government action or natural events that do not affect a fund investing in broader markets.



Source: DWS, Index Provider

Rolling performance figures		
	3/23 - 3/24	Since launch
Share Class	-17.47%	-8.81%
Index	-17.14%	-8.60%
Tracking Difference	-0.33%	-0.20%
Tracking Error	0.12%	0.23%

Past performance does not predict future returns.



This factsheet is as at 28 March 2024 unless otherwise specified.

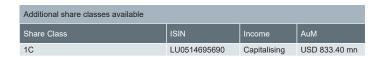
Top 10 ETF constituents		
Issuer	ISIN	Weight
TENCENT HOLDINGS LTD	KYG875721634	14.22%
ALIBABA GROUP HOLDING LTD	KYG017191142	8.09%
PINDUODUO ADR REPRESENTING INC	US7223041028	3.85%
MEITUAN	KYG596691041	3.48%
CHINA CONSTRUCTION BANK CORP H	CNE1000002H1	3.21%
NETEASE INC	KYG6427A1022	2.23%
BANK OF CHINA LTD H	CNE1000001Z5	1.82%
INDUSTRIAL AND COMMERCIAL BANK OF	CNE1000003G1	1.81%
JD.COM CLASS A INC	KYG8208B1014	1.79%
BAIDU CLASS A INC	KYG070341048	1.64%

ETF Fundamentals	
ETF PE Ratio (Forward)	9.84
ETF PE Ratio (Trailing)	12.97
Number of Securities in the Fund	707

Source: DWS

Index information	
Index Name	MSCI China TRN Index
Index Provider	MSCI INC.
Bloomberg Symbol	NDEUCHF
Index Type	Total Return Net
Index Base Currency	USD
Index Rebalance Frequency	Quarterly

Source: Index Provider



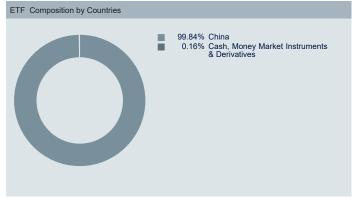
Further information on Xtrackers

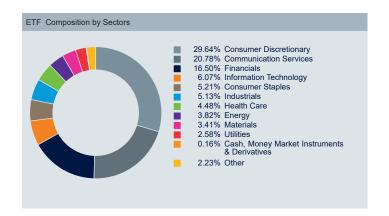
DWS Investments UK Limited 21 Moorfields London EC2Y 9DB United Kingdom

Hotline: +44 (0)20 7547 1747 Website: www.Xtrackers.com E-Mail: Xtrackers@dws.com



Source: DWS Figures may not always add up to 100.00% due to rounding







Additional Information

A Glossary of Terms is available at Xtrackers.com.

ETF performance is shown on NAV basis, net of fees and index replication costs. ETF performance includes reinvested dividends. Index performance is calculated on a total return basis. Volatility is calculated since launch of the share class.

This document is intended for information purposes only and does not create any legally binding obligations on the part of DWS Group GmbH & Co. KGaA and/or its affiliates (DWS).

This document has been prepared without consideration of the investment needs, objectives or financial circumstances of any investor. Without limitation, this document does not constitute an offer, an invitation to offer or a recommendation to enter into any transaction.

Before making an investment decision, investors need to consider, with or without the assistance of an investment adviser, whether the investments and strategies described or provided by DWS are

appropriate in light of their particular investment needs, objectives and financial circumstances.

Information in this document has been obtained or derived from sources believed to be reliable and current. However, accuracy or completeness of the sources cannot be guaranteed.

This document has been obtained to derived nom sources believed to be reliable and current. However, accuracy of completeness of the sources cannot be guaranteed.

This document is not directed to, or intended for distribution to or use by, any person or entity who is a citizen or resident of or located in any locality, state, country or other jurisdiction, including the United States, where such distribution, publication, availability or use would be contrary to law or regulation or which would subject DWS to any registration or licensing requirement within such jurisdiction not currently met within such jurisdiction. Persons into whose possession this document may come are required to inform themselves of, and to observe, such restrictions. Xtrackers is an undertaking for collective investment in transferable securities (UCITS) in accordance with the applicable laws and regulations and set up as open-ended investment company with variable capital and segregated liability amongst its respective compartments.

variable capital and segregated liability amongst its respective compartments.

Investors must buy and must usually sell shares in Xtrackers UCITS ETFs on a secondary market with the assistance of an intermediary (e.g. a stockbroker) and may incur fees for doing so. In addition, investors may pay more than the current net asset value when buying shares and may receive less than the current net asset value when selling them. Before making any investment decision, investors should refer to the Risk Factors in the Prospectus and Key Investor Information Document.

Tax treatment of the Xtrackers UCITS ETFs depends on the individual circumstances of each investor.

J.F. Kennedy, L-1855 Luxembourg. DWS Investment S.A. acts as the management company of Xtrackers. The Investment Company may decide to terminate the arrangements made for the marketing of this fund.

Any investment decision in relation to a fund should be based solely on the latest version of the prospectus, the audited annual and, if more recent, un-audited semi-annual reports and the Key Investor Information Document (KIID), all of which are available in English upon request to DWS Investment S.A., 2, Boulevard Konrad Adenauer, L-1115 Luxembourg or on www.Xtrackers.com. A summary of investor rights is available at www.etf.dws.com under "About Us – How to Complain?".

PAST PERFORMANCE DOES NOT PREDICT FUTURE RETURNS.

© DWS Investments UK Limited, 2024. Authorised and regulated by the Financial Conduct Authority.

The funds or securities referred to herein are not sponsored, endorsed, or promoted by MSCI, and MSCI bears no liability with respect to any such funds or securities or any index on which such funds or securities are based. The Prospectus of Xtrackers MSCI China UCITS ETF contains a more detailed description of the limited relationship MSCI has with Xtrackers and any related funds.